Security Target Lite

MS6001 Security Target-Lite

TPR0234B



TABLE OF CONTENTS

1		4
	1.1 Security Target Reference	4
	1.2 Purpose	4
	1.3 Reference list	
	1.4 TOE Overview	
	1.4.1 TOE Reference	
	1.4.2 TOE Definition	
	1.4.2.1 TOE Overview	
	1.4.2.2 Security IC Embedded Software Developer Guidance Documents	
	1.4.2.3 TOE Life Cycle Addresses	
	1.4.2.4 TOE Description	
	1.4.2.5 Cryptographic Toolbox Software	
	1.5 TOE Life Cycle	
	1.5.1 Overview of the Composite Product Life Cycle	
	1.5.2 Phases 2 and 3 of the TOE Life Cycle	
	1.5.2.1 Phase 2 IC Development 1.5.2.2 Phase 3 IC Manufacturing	
	1.5.3 Phase 3 of the TOE Life Cycle	
	1.5.3.1 Security IC Embedded Software Loading	
	1.5.4 State of the TOE between sites	
	1.5.5 Modes of Operation and Life Cycle Phases	
	1.5.6 Composite Product Manufacturer Phases of the Life Cycle	
-		
2	CONFORMANCE CLAIMS	
2	2.1 CC Conformance Claim	22
2		22
2	2.1 CC Conformance Claim	22 22
2	2.1 CC Conformance Claim 2.2 Package Claim	22 22 22
2	2.1 CC Conformance Claim2.2 Package Claim2.3 PP Claim	22 22 22 22
2	 2.1 CC Conformance Claim. 2.2 Package Claim 2.3 PP Claim 2.4 PP Refinements 	22 22 22 22 22
2	 2.1 CC Conformance Claim. 2.2 Package Claim 2.3 PP Claim 2.4 PP Refinements 2.5 PP Additions. 2.6 PP Claims Rationale 	22 22 22 22 22 22
2	 2.1 CC Conformance Claim 2.2 Package Claim 2.3 PP Claim 2.4 PP Refinements 2.5 PP Additions 2.6 PP Claims Rationale SECURITY PROBLEM DEFINITION 	22 22 22 22 22 23 23
	 2.1 CC Conformance Claim. 2.2 Package Claim 2.3 PP Claim 2.4 PP Refinements 2.5 PP Additions. 2.6 PP Claims Rationale 	22 22 22 22 22 23 23
	 2.1 CC Conformance Claim 2.2 Package Claim 2.3 PP Claim 2.4 PP Refinements 2.5 PP Additions 2.6 PP Claims Rationale SECURITY PROBLEM DEFINITION 	22 22 22 22 22 23 23
	 2.1 CC Conformance Claim. 2.2 Package Claim 2.3 PP Claim 2.4 PP Refinements 2.5 PP Additions. 2.6 PP Claims Rationale SECURITY PROBLEM DEFINITION 3.1 Description of Assets. 	22 22 22 22 23 23 23 24 24
	 2.1 CC Conformance Claim 2.2 Package Claim 2.3 PP Claim 2.4 PP Refinements 2.5 PP Additions 2.6 PP Claims Rationale SECURITY PROBLEM DEFINITION 3.1 Description of Assets 3.2 Threats 	22 22 22 22 23 23 23 24 24
3	 2.1 CC Conformance Claim	22 22 22 22 23 23 24 24
	2.1 CC Conformance Claim 2.2 Package Claim 2.3 PP Claim 2.4 PP Refinements 2.5 PP Additions 2.6 PP Claims Rationale SECURITY PROBLEM DEFINITION 3.1 Description of Assets 3.2 Threats 3.3 Organisational Security Policies 3.4 Assumptions	22 22 22 22 23 23 24 24
3	 2.1 CC Conformance Claim	22 22 22 22 23 23 24 24
3	 2.1 CC Conformance Claim. 2.2 Package Claim 2.3 PP Claim 2.4 PP Refinements 2.5 PP Additions. 2.6 PP Claims Rationale SECURITY PROBLEM DEFINITION 3.1 Description of Assets. 3.2 Threats 3.3 Organisational Security Policies 3.4 Assumptions. SECURITY OBJECTIVES. 4.1 Security Objectives for the TOE 4.2 Security Objectives for the Security IC Embedded Software development 	22 22 22 22 22 23 24 24
3	 2.1 CC Conformance Claim. 2.2 Package Claim . 2.3 PP Claim . 2.4 PP Refinements . 2.5 PP Additions . 2.6 PP Claims Rationale	22 22 22 22 23 23 24 24
3	 2.1 CC Conformance Claim. 2.2 Package Claim 2.3 PP Claim 2.4 PP Refinements 2.5 PP Additions. 2.6 PP Claims Rationale SECURITY PROBLEM DEFINITION 3.1 Description of Assets. 3.2 Threats 3.3 Organisational Security Policies 3.4 Assumptions. SECURITY OBJECTIVES. 4.1 Security Objectives for the TOE 4.2 Security Objectives for the Security IC Embedded Software development 	22 22 22 22 23 24 24 25 26 27 29 29 29 31



5	EXTENDED COMPONENTS DEFINITION	35
6	IT SECURITY REQUIREMENTS	36
	6.1 Security Functional Requirements for the TOE	37
	6.2 Security Assurance Requirements for the TOE	
	6.2.1 Refinements of the TOE Assurance Requirements	
	6.3 Security Requirements Rationale	51
	6.3.1 Rationale for the security functional requirements	
	6.3.2 Dependencies of security functional requirements	
7	TOE SUMMARY SPECIFICATION	53
	7.1 Description of TSF Features of the TOE	54
	7.1.1 TSF_TEST Test Interface	
	7.1.1.1 SFR to TSF Test Interface	
	7.1.2 TSF_ENV_PROTECT Environmental Protection	55
	7.1.2.1 SFR to TSF_ENV_PROTECT	
	7.1.3 TSF_LEAK_PROTECT Leakage Protection 7.1.3.1 SFR to TSF_LEAK_PROTECT	
	7.1.4 TSF_DATA_PROTECT Data Protection	
	7.1.4.1 SFR to TSF_DATA_PROTECT	
	7.1.5 TSF_AUDIT_ACTION Event Audit and Action	
	7.1.5.1 SFR to TSF_AUDIT_ACTION	
	7.1.6 TSF_RNG Random Number Generator	
	7.1.6.1 SFR to TSF_RNG	
	7.1.7 TSF_CRYPTO_HW Hardware Cryptography 7.1.7.1 SFR to TSF_CRYPTO_HW	
	7.1.8 TSF_CRYPTO_SW Toolbox Cryptography	
	7.1.8.1 SFR to TSF_CRYPTO_SW	
	7.1.9 TSF_AUTHENTICATION	
	7.1.9.1 SFR to TSF_AUTHENTICATION	
	7.2 Rationale for TSF	65
	7.2.1 Summary of TSF to SFR	65
	7.2.2 Rationale for the TSF Features of the TOE	66
	7.2.3 Note on ADV_ARC.1	67
8	Annex	68
	8.1 Glossary	68
	8.2 Literature	70
	8.3 List of Abbreviations	71



INTRODUCTION

1.1 Security Target Reference

Title:	MS6001 Security Target

Version number: B

Sponsor: INSIDE SECURE

Evaluation Scheme: France (ANSSI)

Evaluator: LETI

Version	Date	Changes	Author
А	24 Feb 16	First Release	Graeme Calder
В	25 Feb 16	Update post review	Gareme Calder

1.2 Purpose

This document defines the Security Target of the MS6001 project, and is provided to satisfy the Assurance Class ASE Security Target Evaluation as defined in Part 3 [3] of the Common Criteria version 3.1, Revision 4.

1.3 Reference list

[TDS]	MS6001 Semi-Formal TOE Design	MS6001_TDS
[FSP]	MS6001 Semi-Formal Functional Specification	MS6001_FSP
[DESSPEC]	MS6001 Design Specifications	MS6001_DESSPEC
[ARC]	MS6001 Security Architecture Description	MS6001_ARC
[COF]	Customer Option Form	COF

Note: For the correct version of the above documents, the user of this document should refer to the TOE Deliverables list (EDL).



1.4 TOE Overview

1.4.1 TOE Reference

The Target of Evaluation is a Secure Microcontroller with Cryptographic Software library and Wear Levelling library. The TOE is identified as shown below:

		Identifier (FAU_SAS.1 where applicable)
Part Number	MS6001	PID = 0x44 [TD]
Product Identification Number	90T02	
Hardware Revision	E	SNB1 = 0x04[TD]
Applicable Inside Toolbox(s)	06.04.01.02	0x06040102 ª
Applicable Inside Wear Levelling	06.02.02.01	0x06020201 ^b

The TOE is a Secure Microcontroller (Security IC) that may be used in a variety of security applications, including, Banking, Identification, Pay TV and embedded systems.

The increase in the number and complexity of applications in the market of a Secure Microcontroller is reflected in the increase of the level of data security required. The security needs for the TOE can be summarized as being able to counter those who want to defraud, gain unauthorized access to data and control a system utilizing the TOE. Therefore it is mandatory to:

- maintain the integrity of the content of the TOE memories and the confidentiality of the content of protected memory areas as required by the end application(s)
- · maintain the correct execution of the software residing on the TOE

The TOE implements security features to protect the confidentiality of data in the protected memory areas and may protect data in other memory areas even if not required by SFR, e.g.in ROM. The TOE also maintains the integrity of its TSF and TSF data and their confidentiality when required. Protected information is in general secret or integrity sensitive data such as Personal Identification Numbers, Balance Value (Stored Value Cards), and Personal Data Files. Other protected information data representing the access rights; these include any cryptographic algorithms and keys needed for accessing and using the services provided by the system through use of the TOE.

The TOE can be used in a smartcard application, a USB token or other devices. The intended environment is very large; and generally once issued the TOE may be stored and used anywhere, generally there is no control applied to the TOE and its operational environment.



^a The toolbox identification is output by the TOE when the self-test function of the toolbox is called

^b The Wear Levelling identification is output by the TOE when the ROM function initialisation is called.

1.4.2 TOE Definition

1.4.2.1 TOE Overview General Features

- ARM[®] SecureCore[®] SC300[™] 32-bit RISC core featuring:
 - Harvard architecture
 - Thumb2[®] High-code-density instruction set
 - 3-stage pipeline architecture
 - o 8-bit, 16-bit, 32-bit data types
 - Nested Vector Interrupt Controller
 - Memory Protection Unit
- Very low power consumption, GSM and ETSI compliant
- Programmable Internal Clock Up to 50 MHz
- Bond Pad Locations Conforming to ISO 7816-2
- ESD Protection to ± 4kV (HBM)
- Operating Ranges: from 1.62V to 5.5V
- Compliant with EMV 4.3 Specifications and CQM
- Compliant with GSM, 3GPP and EMV 2000 Specifications
- Available in Wafers, Modules, and Industry-standard Packages

Memory

- 64KB ROM Program Memory
 - INSIDE SECURE's crypto library
 - Wear Levelling Mechanism
- 1MB of Flash memory featuring:
 - 2KB of OTP
 - Sector granularity of 2KB and page granularity of 128 or 256 bytes
 - Sector erase time: 2 to 7ms depending on cell endurance
 - Word write time: 70µs
 - Raw Endurance: 100,000 Write/Erase Cycles
 - Endurance up to: 1,000,000 Write/Erase Cycles using Built-in optimised programming algorithm and depending on use
 - 10 Years Data Retention at 25°C
- 20KB of RAM + 4KB of shared RAM between Ad-X3 and CPU

Peripherals

- ISO 7816 Controller
 - Up to 625 kbps at 5 MHz
 - Compliant with T = 0 and T = 1 Protocols
- SWP, Single Wire Protocol controller for communications with NFC chip

6/72 25 February 2016 TPG0234B-25Feb16



- Two I/O, multiplexed with other interfaces
- Three GPIOs, shared with SPI
- High-speed SPI interface up to 20Mbits/s
- I2C interface up to 1Mbits/s
- Two Timers
 - One 32-bit timer that can be clocked by ISO clock
 - One 16-bit timer with watchdog capability
- SysTick 24-bit Timer part of the SC300
- Random Number Generator (RNG), compliant AIS31 PTG.2
- 2-level Interrupt Controller
- Hardware Simple DES and Triple DES 2 keys and 3 keys, DPA/DEMA Resistant
- Hardware AES (128, 192, 256 bits key system)
- CRC 16 and CRC 32 Engine (Compliant with ISO/IEC 3309)
- 32-Bit Cryptographic Accelerator (Ad-X3 for Asymmetric Cryptographic Operations)
- High performance Hardware Java Card Accelerator

Security

- Dedicated Hardware for Protection Against SPA/DPA/SEMA/DEMA Attacks
- Advanced Protection Against Physical Attack, Including Active Shield, EPO, CStack Checker, Slope Detector, and Parity Error Detector.
- Environmental Protection Systems
 - Voltage Monitor
 - Frequency Monitor
 - Temperature Monitor
 - Light Protection
 - Glitch Detector
- Secure Memory Management/Access Protection (Privileged / Unprivileged)
- Memory Protection Unit (part of the SC300)
- Bus Polarity, Uniform Data Dependency Timing, Uniform Branch Timing, Trash Register Write, Clock Gating Randomisation, Secure Bridge and CPU Lockup Protection

Software

- Crypto Software Toolbox
 - AIS31 Online Test, RSA, RSA with CRT, PrimeGen (Miller Rabin), Lucas Test, ECC Multiply over GF(P), ECC Multiply over GF(2n), ECDSA generation and verification over GF(2n), ECDSA generation and verification over GF(P), Self-Test
- Wear Levelling



REF	Title	Inside Identifier	Version	Note
[TD_GEN]	MS6xxx Technical Datasheet	TPR0702	С	Hardware Datasheet details the FSP
[TD]	MS6001 Technical Datasheet	TPR0705	D	Hardware Datasheet details the FSP
[APP_SEC]	Security Recommendations for 90nm Products	TPR0706	В	General Security recommendations for the TOE
[APP_DES]	Secure Hardware DES/TDES for 90nm products	TPR0707	С	Hardware TDES recommendations
[APP_AES]	Secure Hardware AES for 90nm products	TPR0708	В	Hardware AES recommendations
[APP_AD- X3]	Ad-X3 Datasheet	TPR0701	В	Ad-X3 Hardware Datasheet
[APP_RNG]	Generating Random numbers to known standards for 90nm products	TPR0709	С	Details how to write an AIS31 driver using the hardware and the AIS31 test routines from the Inside toolbox
[APP_TBX]	Toolbox 06.04.01.02	TPR0711	G	Toolbox 06.04.01.02 Datasheet details the FSP for the Toolbox functions
[APP_TBX_ ERR]	Tbx 06.04.01.xx Erratasheet	TPR0727	A	Tbx 06.04.01.xx erratasheet
[APP_TBX_ SEC]	Secure use of 06.04.01.02	TPR0712	E	Toolbox 06.04.01.02 family Security recommendations
[APP_WEA R]	Wear Levelling library and low level Flash drivers	TPR0710	А	Wear Levelling user guide
[APP_CRYP T]	Efficient use of AD-X3	TPR0726	С	Ad-X3 User Guide
[APP_SEC_ ACC]	MS6xxx Secure Acceptance Guidance	TPR0754	А	Secure Acceptance of MS6xxx products
[APP_SC30 0]	SC300 Guide DDI 0447A	0447A	А	SC300 Guide [ARM Datasheet]
[ACT]	SmartACT User's Manual	TPR0134	Е	Security IC developer Code entry user manual

1.4.2.2 Security IC Embedded Software Developer Guidance Documents



[COF] Customer Option Form

MS600X_C OF_V1.0-25_RV.pdf

1.0

Customer Option Form



1.4.2.3 TOE Life Cycle Addresses

Function	Company	Location	Phase
IC Design	Inside Secure	Inside Secure	2
Dataprep	(MEY)	Arteparc Bachasson, Bat A	
Cryptographic Support		Rue de la carriere de Bachasson, CS70025	
Software Development		13590 MEYREUIL - FRANCE	
IC Design	Inside Secure	Inside Secure	2
	(EKB)	Vault-IC Division	
		Torus Building, Rankine Avenue,	
		Scottish Enterprise Technology Park	
		East Kilbride - SCOTLAND	
IC Design	Inside Secure	Inside Secure	2
	(Nice)	Space Antipolis 9	
		2323 chemin St-Bernard	
		06225 Vallauris Cedex	
Wafer Manufacturing	TSMC	No. 8, Li-Hsin Rd. VI, Hsinchu Science Park,	3
and Mask Site		Hsinchu, Taiwan 300-78, R. O. C.	
Masks Manufacturing	TCE	1127-3 Hopin Road	3
Site		Padeh City	
		Taoyuan	
		Taiwan 30080	
Test Centre	ASE	Advanced Semiconductor Engineering	3
		26 Chin 3 rd Rd	
		Nantze Export Processing Zone	
		Kaohsiung	
		Taiwan	
Warehouse	Hong Kong Hub	FedEx Hong Kong RDC	
		9/F, Phase One, Modern Terminals	
		Warehouse Building	



1.4.2.4 TOE Description

Figure 1 gives an overview of the MS6001 device.

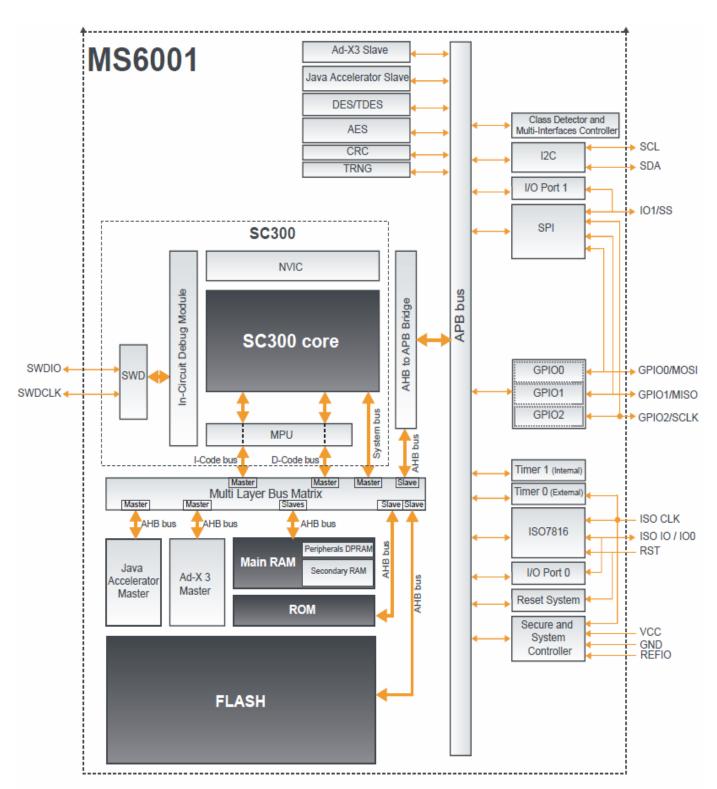


Figure 1 - Block Diagram of the MS6001 TOE

The Target of Evaluation (TOE) is a Secure Microcontroller (Security IC) composed of a processing unit, security components, I/O port, ROM, FLASH, and RAM memories.

11/72 25 February 2016 TPG0234B-25Feb16



The TOE will contain software elements during its life cycle. This software falls into 2 distinct categories:

- IC Dedicated Software comprising
 - IC Dedicated Test Software
 - o IC Dedicated Support Software (Cryptographic Support Software / Wear Levelling)
- Security IC Embedded Software (Composite Product)

IC Dedicated Software:

• IC Dedicated Test Software

Test Software includes the test programs that are produced as evidence to support the ATE class for the evaluation of the TOE. INSIDE Engineering Code is provided to facilitate testing of the device; this Engineering Code is applicable to Phases 2 and 3 of the TOE life Cycle. To further aid testing of the TOE, additional test programs may be loaded into the FLASH. In addition to the Test Software, the TOE also includes dedicated hardware to perform testing. To allow the ITSEF to perform testing of the TOE, the TOE is delivered with an INSIDE Engineering Code and some simple test routines stored in the FLASH. It must be noted that this **Engineering Code and associated Test Software is not part of the TOE.** The entry and abuse of test modes (hardware) must be verified after TOE Delivery: this is evaluated according to the Common Criteria assurance family AVA_VAN. Refer to TOE Summary Specification for further information.

• IC Dedicated Support Software

Cryptographic Support Software (Toolbox): The TOE where applicable also consists of a Cryptographic Toolbox provided by INSIDE. This Toolbox is stored in ROM and is embedded on the TOE. The user of this document should refer to the TOE Summary specification of this document for the full details. **The INSIDE Toolbox is considered part of the TOE.**

Wear Levelling Library: The TOE where applicable also consists of a Wear Levelling library provided by INSIDE. This Library is stored in ROM and is embedded on the TOE. The user of this document should refer to the TOE Summary specification of this document for the full details. **The INSIDE Wear Levelling Library is considered part of the TOE.**

Security IC Embedded Software:

The final version of the MS6001 device also includes embedded software; this final version of the product is referred to as a Composite Product. The Security IC Embedded Software will be stored in FLASH memory. All data managed by the Security IC Embedded Software is called User Data. In addition, Pre-personalisation Data [PP] belongs to the User Data.

The Composite Product comprises

- the TOE
- the Security IC Embedded Software comprising
 - Security IC Embedded Software (stored in FLASH)
 - User Data (especially personalisation data and other data generated and used by the Security IC Embedded Software)

The **Security IC Embedded Software** and the User Data are developed separately to the hardware TOE by the Inside Customers. **The Security IC Embedded Software is not part of the TOE**.

Note: even though the Security IC Embedded Software is not part of the TOE, the documentation delivered as evidence for the AGD Class (**Guidance Documentation**) aid the developer to ensure the correct operation of the device and more importantly the security functionality of the device. Therefore, the **Guidance Documentation is considered part of the TOE**.

Therefore, the TOE comprises:



- the circuitry of the IC (hardware including the physical memories)
- initialisation data related to the IC Dedicated Software and the behaviour of the security functionality ^a
- the associated guidance documentation
- Cryptographic and Wear Levelling Support Software

The TOE is designed and generated by the TOE manufacturer.

The TOE is intended to be used for a Secure Microcontroller product (Security IC), independent of the physical interface and the way it is packaged. Generally, a Security IC product may include other optional elements (such as specific hardware components, batteries, capacitors, antennae) but these are not in the scope of this Security Target.

Note that the Security IC is usually packaged. However, the way it is packaged is not specified here.



^a This may also be coded in specific circuitry of the IC; for a definition refer to the Glossary.

1.4.2.5 Cryptographic Toolbox Software

The TOE contains the 06.04.01.02 Inside Toolbox which contains the following algorithms and functions:

Algorithm	Function
AIS31 Online Test	vTbx4CsAis31
Selftest	vTbx4CsSelfTest
RSA	vTbx4CsExpModSecure
	vTbx4CsExpModFast
RSA with CRT	vTbx4CsCRTSecure
	vTbx4CsCRTFast
Prime Gen (Miller Rabin)	vTbx4CsPrimeGenSecure
	vTbx4CsPrimeGenFast
FIPS PrimeGen (Miller Rabin)	vTbx4CsPrimeGenFipsSecure
	vTbx4CsPrimeGenFipsFast
	vTbx4CsLucas
ECDSA over Zp	vTbx4CsGFpEcDsaGenerateSecure
	vTbx4CsGFpEcDsaGenerateFast
	vTbx4CsGFpEcDsaVerify
EC-DH over Zp	vTbx4CsGFpEccAddSecure
	vTbx4CsGFpEccDblSecure
	vTbx4CsGFpEccMulSecure
	vTbx4CsGFpEccAddFast
	vTbx4CsGFpEccDblFast
	vTbx4CsGFpEccMulFast
	vTbx4CsGFpEcRandomiseCoordinate
	vTbx4CsGFpEccConvAffineToProjective
	vTbx4CsGFpEccConvProjectiveToAffine
	vTbx4CsGFpEccPointIsValid
ECDSA over GF(2n)	vTbx4CsGF2nEcDsaGenerateSecure
	vTbx4CsGF2nEcDsaGenerateFast
	vTbx4CsGF2nEcDsaVerify
EC-DH over GF(2n)	vTbx4CsGF2nEccAddSecure
	vTbx4CsGF2nEccDblSecure
	vTbx4CsGF2nEccMulSecure
	vTbx4CsGF2nEccAddFast
	vTbx4CsGF2nEccDblFast
	vTbx4CsGF2nEccMulFast
	vTbx4CsGF2nEcRandomiseCoordinate

vTbx4CsGF2nEccConvAffineToProjective
vTbx4CsGF2nEccConvProjectiveToAffine
vTbx4CsGF2nEccPointIsValid
vTbx4CsClear
vTbx4CsComp
vTbx4CsDiv
vTbx4CsFill
vTbx4CsFmult
vTbx4CsGCD
vTbx4CsModularSetup
vTbx4CsRedMod
vTbx4CsSmult
vTbx4CsSquare
vTbx4CsSecwap

Toolbox 06.04.01.02 contains the full set of cryptographic functions however the SHA functions are out of the scope of the TOE. The functions highlighted in red and Italics are not part of the TSF.



1.5 TOE Life Cycle

This Security Target is fully conformant to the claimed PP, section 2.3, the full details of the Security IC life cycle is shown in the PP. This Security Target gives a short summary of the information given in the PP. Information is also given within this Security Target to expand on the applicable phases of the life cycle of the TOE.

1.5.1 Overview of the Composite Product Life Cycle

The complex development and manufacturing processes of a Composite Product can be separated into seven distinct phases. The phases 2 and 3 of the Composite Product life cycle cover the TOE (IC) development and production:

- The IC Development (Phase 2):
 - o IC design
 - o IC Dedicated Software development
- The IC Manufacturing (Phase 3):
 - integration and photomask fabrication
 - o IC production
 - o IC testing
 - o Preparation
 - o Pre-personalisation if necessary

In addition, five important stages have to be considered in the Composite Product life cycle:

- Security IC Embedded Software Development (Phase 1) (not part of the TOE)
- the IC Packaging (Phase 4)
- the Composite Product finishing process, preparation and shipping to the personalisation line for the Composite Product (Composite Product Integration Phase 5) ^a
- the Composite Product personalisation and testing stage where the User Data is loaded into the Security IC's memory (Personalisation Phase 6)
- the Composite Product usage by its issuers and consumers (Operational Usage Phase 7) which may include loading and other management of applications in the field



^a It should be noted that as the TOE contains FLASH memory Phase 1 Security IC Embedded Software Development can also take place in Phase 5 that is prior to personalisation and finishing. In theory loading of the FLASH embedded software could take place later in the life cycle that is it could be loaded once shipped to the end user. This is not part of the life cycle.

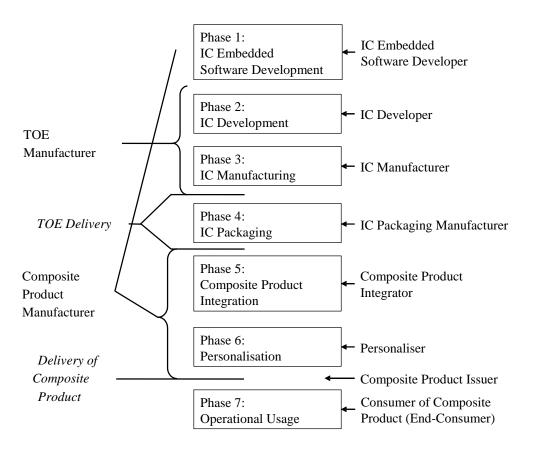


Figure 2 - Definition of "TOE Delivery" and responsible Parties

The Security IC Embedded Software is developed outside the TOE development between Phase 1 and 5 (as the TOE contains FLASH memory). The TOE is developed in Phase 2 and produced in Phase 3. Then the TOE can be delivered in the form of wafers or sawn wafers (dice).

In the following the term "TOE Delivery" (refer to Figure 2) is uniquely used to indicate:

- the TOE is delivered after Phase 3 in the form of wafers or sawn wafers (dice)
- the Security Target uniquely uses the term "TOE Manufacturer" (refer to Figure 2) which includes the following roles:
 - the IC Developer (Phase 2) and the IC Manufacturer (Phase 3)

Hence, the "TOE Manufacturer" comprises all roles beginning with Phase 2 and before "TOE Delivery". Starting with "TOE Delivery", another party takes over the control of the TOE.

The Security Target uniquely uses the term "Composite Product Manufacturer" which includes all roles (outside TOE development and manufacturing) except the End-consumer as user of the Composite Product (refer to Figure 2) which are the following:

- Security IC Embedded Software development (Phase 1)
- the IC Packaging Manufacturer (Phase 4) if the TOE is delivered after Phase 3 in the form of wafers or sawn wafers (dice)
- the Composite Product Manufacturer (Phase 5) and the Personaliser (Phase 6).



1.5.2 Phases 2 and 3 of the TOE Life Cycle

1.5.2.1 Phase 2 IC Development

The development of the TOE is applicable to phase 2 of the life cycle and can be split into two sections:

- IC design
- Support Software Development (Cryptographic Toolbox and Wear Levelling Library)

IC design: IC design takes place across two locations, the Inside Design Centre in East Kilbride Scotland (EKB), and the design centre in Meyreuil France (MEY). The main project design team is located in MEY but some modules or libraries may originate in other Inside Secure design locations.

Support Software Development: The development takes place within the Inside Design Centre.

To ensure security of the design centre, IC design takes place within a secure environment; access is controlled with full traceability. A dedicated security person is on site at all times. The IC and Toolbox development is achieved using appropriate development tools running on a secure network. All access to tools and data are controlled using appropriate restrictions and passwords. The full details are shown within the evidence provided for the ALC class. On completion of the design database, the data is transferred from Design to Dataprep to allow for generation of the Photo masks used to manufacture the TOE.

1.5.2.2 Phase 3 IC Manufacturing

The IC manufacturing falls into three sections

- Dataprep and Mask Shop
- Wafer Fab
- Testing

Dataprep and Mask Shop: The design database is delivered from the design centre to the Dataprep team within Inside Secure. This delivery and acceptance process and associated outputs are delivered as part of the evidence provided for the ALC class. The Photo masks used to manufacture the TOE are created by the Mask Shop. Data is transferred from Inside Secure to the Mask Shop by secure FTP. Once created the Photo masks are transferred to the Wafer Fab by a secure approved carrier. This transfer includes tamper evidence and full traceability.

Wafer Fab: The TOE is manufactured within the Wafer Fabrication facility. The fabrication process occurs within the secure facility, as with the protection mechanisms in place in Phase 2 access to the fabrication facility is restricted. The batches are controlled using a tracking database to ensure that there is traceability of wafers at all times (including rejected wafers/dies). On completion of the fabrication process, the wafers are transferred to the test facility for test and pre-personalisation. Transfer is by a secure carrier, includes tamper evidence, and has full traceability.

Testing: This stage of the process includes production testing (refer to ATE evidence), prepersonalisation, configuration of the security functionality and optionally, wafer thinning and saw. The test facility has a controlled environment, access is restricted with full traceability, and dedicated security personnel are on site at all times.



1.5.3 Phase 3 of the TOE Life Cycle

1.5.3.1 Security IC Embedded Software Loading

The TOE is a FLASH product and the Security IC Embedded Software is loaded during Phase 3 of the TOE life cycle under control of the TOE Manufacturer. This loading takes place in a secure environment as detailed in section 1.4.2.3. To be more precise software loading takes place within either the Test Centre or the Inside Secure development (design) centre. The controls listed in section 1.5.2 are also applicable to the Software loading operation.

The loading of software is only performed by the TOE manufacturer via the hardware loader. The hardware loader is part of the Test Mode and is therefore only accessable to Inside Secure authenticated engineers. The hardware loader is disabled as soon as the device is configured in User Mode. Access to the hardware loader is not provided to the Composite Product manufacturer.



1.5.4 State of the TOE between sites

The following table (figure 3) details the state and protection applicable to the TOE between sites as detailed in the Life Cycle flow.

Function	Wafer
Wafer	Test Mode -
Manufacturing	Protected ¹ ,
	Unconfigured, No
	Loader Present
Test Centre	Test Mode -
	Protected ¹ ,
	Configured
	Transport Code ²
Delivery	Phase 3
Assembly	
Manufacturing	
Delivery	
Warehouse	User Mode,
	Configured,
	Transport Code ²
Cus	stomer

¹ Protected by Authentication Process

² Protected by Transport Code

Figure 3 - Definition of "TOE Delivery" and responsible Parties

1.5.5 Modes of Operation and Life Cycle Phases

The TOE has two distinct modes of operation:

- **Test Mode** This mode is designed to allow **authenticated test engineers** access to Test features of the TOE. This mode of operation is applicable to the full life cycle of the TOE, however this is only applicable to the TOE Manufacturer via the authentication mechanism available to authenticated engineers.
 - **User Mode** This is the Mode of operation that the end Security IC (composite product) is intended to be used in. This mode of operation is dependent on the ROM and NVM code loaded. This mode of operation is available throughout the life cycle of the TOE.

1.5.6 Composite Product Manufacturer Phases of the Life Cycle

Although the pertinent phases of the Life Cycle associated with the TOE and this Security Target are Phases 2 and 3, it should be noted that parts of the TOE and this Security Target relate to Phase 1 of the TOE life Cycle. The user of this document should note the following:

- Development Samples
- Guidance Documents
- Code Entry (Security IC Embedded Software Delivery)

Development Samples: To aid with the development of the Security IC Embedded Software, development samples (with JTAG debug interface) can be delivered by Inside. The development samples are treated with the same level of protection by Inside as the final IC and are managed through the already approved controlled sample process.

Guidance Documents: To ensure that the end Composite Product is fully protected and that the SFR enforcing mechanisms cannot be tampered with or bypassed, user guidance is delivered in Phase 1 to the Security IC Embedded Software Developer. Delivery procedures are in place to



ensure the confidentiality of the sensitive information contained in this documentation set, including secure courier delivery with traceability is followed. Also all parties are covered with NDA before any information is delivered (this also is applicable to Tools and Emulator).

Code Entry: Guidance documents and a delivery tool (SmartACT) are delivered to the Security IC Embedded Software Developer. The guidance document [ACT] describes how to use the SmartACT tool and how to securely transmit the final code to Inside for embedding on the final device. As part of the code delivery a Customer Option Form [COF] is also delivered to the Code entry team in Inside Secure, this gives details of the options that the customer may choose for the MS6001 device.

Guidance Documents and Code Entry documents are also delivered as evidence for the AGD class, to allow the ITSEF to use these as part of the search for vulnerabilities during the Vulnerability Assessment part of the evaluation.



CONFORMANCE CLAIMS

This chapter contains details the conformance claims for the TOE.

2.1 CC Conformance Claim

This Security Target claims to be conformant to the Common Criteria Version 3.1, Revision 4, September 2012.

Furthermore, it claims to be CC Part 2 extended and CC Part 3 conformant. The extended Security Functional Requirements are defined in the Protection Profile.

2.2 Package Claim

The TOE is evaluated to EAL5 level augmented with AVA_VAN.5 and ALC_DVS.2.

2.3 PP Claim

2

This Security Target is strictly conformant to the Protection Profile BSI-CC-PP-0084-2014 "Security IC Platform Protection Profile with Augmentation Packages". The following augmentation packages from PP have been included.

- Package 1: Loader dedicated for usage in secured environment only.
 - P.Lim_Block_Loader
 - o O.Cap_Avail_Loader
 - o OE.Lim_Block_Loader
 - FMT_LIM.1/Loader
 - o FMT_LIM.2/Loader
- Package for Masquerade "Authentication of the Security IC"
 - o T.Masquerade_TOE
 - o FIA_API.1
 - o O.Authentication
 - o OE.TOE_Auth

2.4 PP Refinements

Refinements are made to the PP within this security target relating to the Cryptographic Operations. Refinements are made to the following Security objectives for the environment:

- OE.Resp-Appl
- OE.Lim_Block_Loader

2.5 PP Additions

The following organisational security policies, security objectives, and security functional requirements have been added.

- P.Add-Functions
- A.Key-Function
- O.Add-Functions
- FCS_COP.1

22/72 25 February 2016 TPG0234B-25Feb16



2.6 PP Claims Rationale

The differences between this Security Target and the BSI-CC-PP-0084-2014 that is the addition of:

- Organisational Security Policy
- Assumptions
- Security Objectives for the TOE
- Security Functional Requirements for the TOE

Do not affect the conformance claim of this Security Target. The Rationale for these additions is given in section 6 and section 7 of this ST.

For each addition, the appropriate section clearly shows the addition, that is, section 3, Section 4 and section 6.

Although the PP recommends an EAL4 certification level with augmentations, the TOE claims an EAL5 plus certification level. This ST maintains the conformance to BSI-CC-PP-0084-2014, the rationale for this is given in sections 6.2.1 and 6.3.3.

All the Protection Profile requirements have been shown to be satisfied within this Security Target.



SECURITY PROBLEM DEFINITION

This chapter describes the security aspects of the environment in which the TOE is intended to be used. As this security target is conformant to BSI-CC-PP-0084-2014, this section contains only the relevant details and a summary where applicable. For complete details, refer to the Protection Profile.

3.1 Description of Assets

3

Assets regarding the Threats

The assets (related to standard functionality) to be protected are

- the User Data
- the Security IC Embedded Software, stored and in operation
- the security services provided by the TOE for the Security IC Embedded Software

The user (consumer) of the TOE places value upon the assets related to high-level security concerns: SC1 integrity of User Data of the Composite TOE

SC2 confidentiality of User Data being stored in the TOE's protected memory areas.

SC3 correct operation of the security services provided by the TOE for the Security IC Embedded Software

According to this Protection Profile there is the following high-level security concern related to security service:

SC4 deficiency of random numbers.

To be able to protect these assets (SC1 to SC4) the TOE shall self-protect its TSF. Therefore, critical information about the TSF shall be protected by the development environment and the operational environment. Critical information may include:

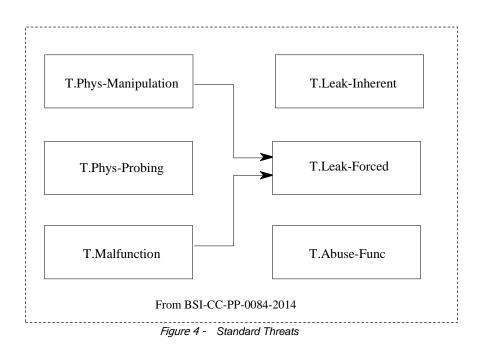
- logical design data, physical design data, IC Dedicated Software, and configuration data
- Initialisation Data and Pre-personalisation Data, specific development aids, test and characterisation related data, material for software development support, and photo masks

Such information and the ability to perform manipulations assist in threatening the above assets.



3.2 Threats

The threats are listed in BSI-CC-PP-0084-2014, only a summary is provided in this Security target. The standard threats to the TOE are shown in Figure 4.



The threats relating to specific security services are shown in Figure 5.




Figure 5 - Threats related to security service

The Security IC Embedded Software may be required to contribute to preventing the threats. At least it must not undermine the security provided by the TOE. For detail refer to the assumptions regarding the Security IC Embedded Software specified in Section 3.4

The above security concerns are derived from considering the operational usage by the endconsumer (Phase 7) since

- Phase 1 and the Phases from TOE Delivery up to the end of Phase 6 are covered by assumptions and
- The development and production environment starting with Phase 2 up to TOE Delivery • are covered by an organisational security policy.



3.3 Organisational Security Policies

The following Figure 6 shows the policies applied in this Security Target. The IC Developer / Manufacturer must apply the policy "Protection during TOE Development and Production (P.Process-TOE)" as specified below.

	-
P.Process-TOE	P.Add-Functions
	From AUG
P.Lim_Block_Loader	
From BSI-CC-PP-0084-2014	_}

Figure 6 - Policies

P.Process-TOE Protection during TOE Development and Production

An accurate identification must be established for the TOE. This requires that each instantiation of the TOE carries this unique identification.

The accurate identification is introduced at the end of the production test in phase 3. Therefore, the production environment must support this unique identification.

The IC Developer / Manufacturer must apply the policy "Additional Specific Security Functionality (P.Add-Functions)" as specified below.

P.Add-Functions

Additional Specific Security Functionality

The TOE shall provide the following specific security functionality to the Security IC Embedded Software:

- RSA without CRT b*
- RSA with CRT ^b *
- PrimeGen (Miller Rabin algorithm) ^b *
- Lucas Test ^b *
- ECDSA over Zp ^b *
- EC-DH over Zp ^b*
- ECDSA over GF(2n) ^b*
- EC-DH over GF(2n) ^b*

The organisational security policy "limiting and blocking the loader functionality (P.Lim_Block_Loader)" applies to Loader dedicated for usage in secured environment. The Production Test Environment must apply this security policy.

P.Lim_Block_Loader Limiting and Blocking the Loader Functionality

The composite manufacturer uses the Loader for loading of Security IC Embedded Software, user data of the Composite Product or IC Dedicated Support Software in charge of the IC Manufacturer. He limits the capability and blocks the



availability of the Loader in order to protect stored data from disclosure and manipulation.

3.4 Assumptions

Full details of the assumptions are listed in BSI-CC-PP-0084-2014, only a summary is provided in this Security Target. Full details are given for the additional assumption taken from [AUG].

Figure 7 shows the assumptions applied in this Security Target.

A.Process-Sec-IC	A.Resp-Appl	A.Key-Function
 From BSI-C	From [AUG]	

Figure 7 - Assumptions

Appropriate "Protection during Packaging, Finishing and Personalisation (A.Process-Sec-IC)" must be ensured after TOE Delivery up to the end of Phase 6, as well as during the delivery to Phase 7 as specified below.

A.Process-Sec-IC Protection during Packaging, Finishing and Personalisation

It is assumed that security procedures are used after delivery of the TOE by the TOE Manufacturer up to delivery to the end-consumer to maintain confidentiality and integrity of the TOE and of its manufacturing and test data (to prevent any possible copy, modification, retention, theft or unauthorised use).

This means that the Phases after TOE Delivery (refer to Section 1.5) are assumed to be protected appropriately. For a list of assets to be protected, see below.

The information and material produced and/or processed by the Security IC Embedded Software Developer in Phase 1 and by the Composite Product Manufacturer can be grouped as follows:

- the Security IC Embedded Software including specifications, implementation and related documentation
- pre-personalisation and personalisation data including specifications of formats and memory areas, test related data
- the User Data and related documentation
- material for software development support

The developer of the Security IC Embedded Software must ensure the appropriate "Treatment of User Data of the Composite TOE (A.Resp-Appl)" while developing this software in Phase 1 as specified below.

A.Resp-Appl

Treatment of User Data of the Composite TOE

All User Data of the Composite TOE are owned by the Security IC Embedded Software. Therefore, it must be assumed that security relevant User Data of the Composite TOE (especially cryptographic



keys) are treated by the Security IC Embedded Software as defined for its specific application context.

The developer of the Security IC Embedded Software must ensure the appropriate "Usage of keydependent Functions (A.Key-Function)" while developing this software in Phase 1 as specified below.

A.Key-Function

Usage of Key-dependent Functions

Key-dependent functions (if any) shall be implemented in the Security IC Embedded Software in a way that they are not susceptible to leakage attacks (as described under T.Leak-Inherent and T.Leak-Forced).

Note that here the routines which may compromise keys when being executed are part of the Security IC Embedded Software. In contrast to this, the threats T.Leak-Inherent and T.Leak-Forced address (i) the cryptographic routines, which are part of the TOE and (ii) the processing of User Data including cryptographic keys.



SECURITY OBJECTIVES

Δ

The full details of the Security Objectives are listed in BSI-CC-PP-0084-2014, only a summary is provided in this Security target.

4.1 Security Objectives for the TOE

The user has the following standard high-level security goals related to the assets:

SG1 maintain the integrity of User Data (when being executed/processed and when being stored in the TOE's memories) as well as

SG2 maintain the confidentiality of User Data (when being processed and when being stored in the TOE's protected memories).

SG3 maintain the correct operation of the security services provided by the TOE for the Security IC Embedded Software.

The Security IC may not distinguish between User Data which is publicly known or requires being confidential. Therefore, the Security IC shall protect the confidentiality and integrity of the User Data if stored in protected memory areas, unless the Security IC Embedded Software chooses to disclose or modify it. Parts of the Security IC Embedded Software which do not contain secret data or security critical source code, may not require protection from being disclosed. Other parts of the Security IC Embedded Software may need kept confidential since specific implementation details may assist an attacker.

These standard high-level security goals in the context of the security problem definition build the starting point for the definition of security objectives as required by the Common Criteria (refer to Figure 8). Note that the integrity of the TOE is a means to reach these objectives.

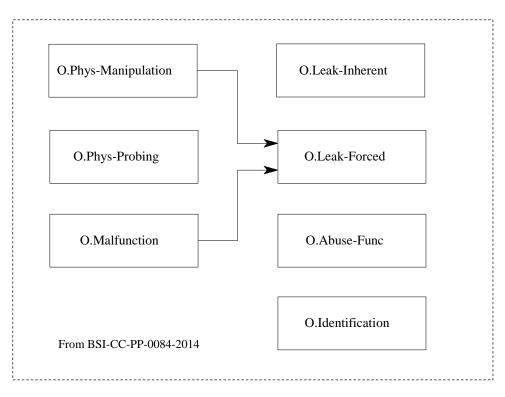


Figure 8 - Standard Security Objectives



According to this Security Target there is the following high-level security goal related to specific functionality:

SG4 provide true random numbers.

The additional high-level security considerations are refined below by defining security objectives as required by the Common Criteria (refer to Figure 9).

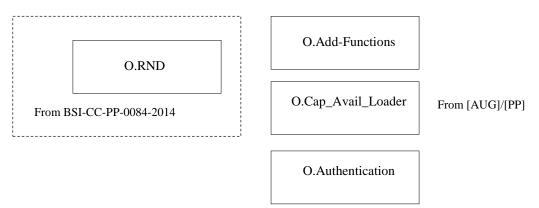


Figure 9 - Security Objectives related to Specific Functionality

Security Objectives related to Specific Functionality (referring to SG4).

The TOE shall provide "Additional Specific Security Functionality (O.Add-Functions)" [AUG] as specified below.

O.Add-Functions

Additional Specific Security Functionality

The TOE shall provide the following specific security functionality to the Security IC Embedded Software:

- TDES
- AES

As per [AUG]

- RSA without CRT
- RSA with CRT
- ECDSA over Zp
- EC-DH over Zp
- ECDSA over GF(2n)
- EC-DH over GF(2n)

As per Inside Secure

- PrimeGen (Miller Rabin algorithm)
- Lucas Test

The TOE shall provide "Authentication to external entities (O.Authentication)" as specified below.

O.Authentication

Authentication to external entities

The TOE shall be able to authenticate itself to external entities. The Initialisation Data (or parts of them) are used for TOE authentication verification data.



The TOE shall provide "capability and availability of the Loader (O.Cap_Avail_Loader)" as specified below.

O.Cap_Avail_Loader Capability and availability of the Loader

The TSF provides limited capability of the Loader functionality and irreversible termination of the Loader in order to protect stored user data from disclosure and manipulation.

4.2 Security Objectives for the Security IC Embedded Software development Environment (not part of TOE)

The development of the Security IC Embedded Software is outside the development and manufacturing of the TOE (cf. section 1.5). The Security IC Embedded Software defines the operational use of the TOE. This section describes the security objective for the Security IC Embedded Software.

To ensure that the TOE is used in a secure manner the Security IC Embedded Software shall be designed so that the requirements from the following documents are met: (i) hardware data sheet for the TOE, (ii) data sheet of the IC Dedicated Software of the TOE, (iii) TOE application notes, other guidance documents, and (iv) findings of the TOE evaluation reports relevant for the Security IC Embedded Software as referenced in the certification report.

The Security IC Embedded Software shall provide "Treatment of User Data of the Composite TOE (OE.Resp Appl)" as specified below.

OE.Resp Appl

Treatment of User Data of the Composite TOE

Security relevant User Data of the Composite TOE (especially cryptographic keys) are treated by the Security IC Embedded Software as required by the security needs of the specific application context.

For example the Security IC Embedded Software will not disclose security relevant User Data of the Composite TOE to unauthorised users or processes when communicating with a terminal.

By definition, cipher or plain text data and cryptographic keys are User Data. The Security IC Embedded Software shall treat this data appropriately, use only proper secret keys (chosen from a large key space) as input for the cryptographic function of the TOE and use keys and functions appropriately in order to ensure the strength of the cryptographic operation.

This means that keys are treated as confidential as soon as they are generated. The keys must be unique with a very high probability, as well as cryptographically strong. For example, it must be ensured that it is not practical to derive the private key from a public key if asymmetric algorithms are used. If keys are imported into the TOE and/or derived from other keys, quality and confidentiality must be maintained. This implies that appropriate key management has to be realised in the environment [AUG].



4.3 Security Objectives for the operational Environment

TOE Delivery up to the end of Phase 6

Appropriate "Protection during Packaging, Finishing and Personalisation (OE.Process-Sec-IC)" must be ensured after TOE Delivery up to the end of Phase 6, as well as during the delivery to Phase 7 as specified below.

OE.Process-Sec-IC	Protection during composite product manufacturing		
	Security procedures shall be used after TOE Delivery up to delivery to the end-consumer to maintain confidentiality and integrity of the TOE and of its manufacturing and test data (to prevent any possible copy, modification, retention, theft or unauthorised use).		
	This means that Phases after TOE Delivery up to the end of Phase 6 (refer to Section 1.5) must be protected appropriately. For a preliminary list of assets to be protected, refer to (Section 3.4, A.Process-Sec-IC).		
OE.TOE_Auth	External entities authenticating of the TOE		
	The operational environment shall support the authentication verification mechanism and know authentication reference data of the TOE.		

Phase 3

The operational environment of the TOE shall provide "Limitation of capability and blocking the Loader (OE.Lim_Block_Loader)" as specified below.

OE.Lim Block Loader	Limitation of canability and blocking the Loader
OLILINI DIUUK LUAUEI	Limitation of capability and blocking the Loader

The Composite Product Manufacturer will protect the loader functionality against misuse, limit the capability of the Loader and terminate irreversibly the Loader after intended usage of the Loader.



4.4 Security Objectives Rationale

Table 1 below shows how the assumptions, threats, and organisational security policies are addressed by the objectives. The text following the table justifies this in detail.

Assumption, Threat or Organisational Security Policy	Security Objective	Notes
A.Resp-Appl	OE.Resp-Appl	Phase 1
A.Key-Function	OE.Resp-Appl	Phase 1
P.Process-TOE	O.Identification	Phase 2 – 3 optional Phase 4
A.Process-Sec-IC	OE.Process-Sec-IC	Phase 5 – 6 optional Phase 4
T.Leak-Inherent	O.Leak-Inherent	
T.Phys-Probing	O.Phys-Probing	
T.Malfunction	O.Malfunction	
T.Phys-Manipulation	O.Phys-Manipulation	
T.Leak-Forced	O.Leak-Forced	
T.Abuse-Func	O.Abuse-Func O.Cap_Avail_Loader	
T.RND	O.RND	
P.Add-Functions	O.Add-Functions	
P.Lim_Block_Loader	O.Cap_Avail_Loader OE.Lim_Block_Loader	
T.Masquerade_TOE	O.Authentication_TOE OE.TOE_Auth	

 Table 1 Security Objectives versus Assumptions, Threats or Policies

The justification related to the assumption "Usage of Key-dependent Functions (A.Key-Function)" is as follows:

Since OE.Resp-Appl requires the Security IC Embedded Software developer to implement those measures assumed in A.Key-Function, the assumption is covered by the objective.

The justification related to the assumption "Treatment of user data of the Composite TOE (A.Resp-Appl)" is as follows:

Since OE.Resp-Appl requires the developer of the Security IC Embedded Software to implement measures as assumed in A.Resp-Appl, the assumption is covered by the objective.

The justification related to the organisational security policy "Protection during TOE Development and Production (P.Process TOE)" is as follows:

O.Identification requires that the TOE has to support the possibility of a unique identification. The unique identification can be stored on the TOE. Since the unique identification is generated by the production environment, the production environment must support the integrity of the generated unique identification. The technical and organisational security measures that ensure the security of the development environment and production environment are evaluated based on the assurance measures that are part of the evaluation. For a list of material produced and processed by the TOE Manufacturer, refer to section 3.1. All listed items and the associated development and production environments are subject of the evaluation. Therefore, the organisational security policy P.Process-TOE is covered by this objective, as far as organisational measures are concerned.



The justification related to the assumption "Protection during Packaging, Finishing and Personalisation (A.Process-Sec-IC)" is as follows:

Since OE.Process-Sec-IC requires the Composite Product Manufacturer to implement those measures assumed in A.Process-Sec-IC, the assumption is covered by this objective.

The justification related to the threats "Inherent Information Leakage (T.Leak Inherent)", "Physical Probing (T.Phys Probing)", "Malfunction due to Environmental Stress (T.Malfunction)", "Physical Manipulation (T.Phys Manipulation)", "Forced Information Leakage (T.Leak Forced)", "Abuse of Functionality (T.Abuse Func)" and "Deficiency of Random Numbers (T.RND)" is as follows:

For all threats, the corresponding objectives (refer to Table 1) are stated in a way that directly corresponds to the description of the threat (refer to Section 3.2). It is clear from the description of each objective (refer to Section 4.1), that the corresponding threat is removed if the objective is valid. More specifically, in every case the ability to use the attack method successfully is countered, if the objective holds.

The justification related to the security objective "Additional Specific Security Functionality (O.Add-Functions)" is as follows:

Since O.Add-Functions requires the TOE to implement exactly the same specific security functionality as required by P.Add-Functions, the organizational security policy is covered by the objective.

Nevertheless, the security objectives O.Leak-Inherent, O.Phys-Probing, O.Malfunction, O.Phys-Manipulation and O.Leak-Forced define how to implement the specific security functionality required by P.Add-Functions (Note that these objectives support that the specific security functionality is provided in a secure way as expected from P.Add-Functions). Especially O.Leak-Inherent and O.Leak-Forced refer to the protection of confidential data (User Data or TSF Data (section 7.1) in general. User Data are also processed by the specific security functionality required by P.Add-Functions.

The following text gives details of the clarification added to OE.Resp-Appl. By definition cipher or plain text data and cryptographic keys, are defined as User Data. Therefore, the Security IC Embedded Software will protect such data if required and use keys and functions appropriately in order to ensure the strength of cryptographic operation. Strength and confidentiality must be maintained for keys that are imported and/or derived from other keys. This implies that appropriate key management has to be realised in the environment. These measures make sure that the assumption A.Resp-Appl is still covered by the security objective OE.Resp-Appl although additional functions are being supported according to P.Add-Functions.

The justification related to the organisational security policy "Limitation of capability and blocking of the Loader (P.Lim_Block_Loader) is as follows:

The organisational security policy "Limitiation of capability and blocking of the Loader (P.Lim_Block_Loader), is directly implemented by the security objective for the TOE "Capability and availability of the Loader (O.Cap_Avail_Loader)", and the security objective for the TOE environment "Limitation of capability and blocking the Loader (OE.Lim_Block_Loader)". The TOE security objective "Capability and availability of the Loader" (O.Cap_Avail_Loader)" mitigates also the threat "Abuse of Functionality" (T.Abuse-Func) if attacker tries to misuse the Loader functionality in order to manipulate security services of the TOE provided or depending on IC Dedicated Support Software or user data of the TOE as IC Embedded Software, TSF data or user data of the smartcard product.

The justification of the additional policies (P.Add-Functions), (A.Key-Function) and (O.Add-Functions) do not contradict the rationale already given in the Protection Profile for assumptions, policy and threats defined in the PP and within this Security Target.

The threat "Masquerade the TOE (T.Masquerade_TOE)" is directly covered by the TOE security objective "Authentication to external entities (O.Authentication)" describing the proving part of the authentication and the security objective for the operational environment of the TOE "External entities authenticating of the TOE (OE.TOE_Auth)" the verifying part of the authentication.



EXTENDED COMPONENTS DEFINITION

The extended components:

5

- FCS_RNG.1
- FMT_LIM.1
- FMT_LIM.2
- FAU_SAS.1
- FDP_SDC.1
- FIA_API.1

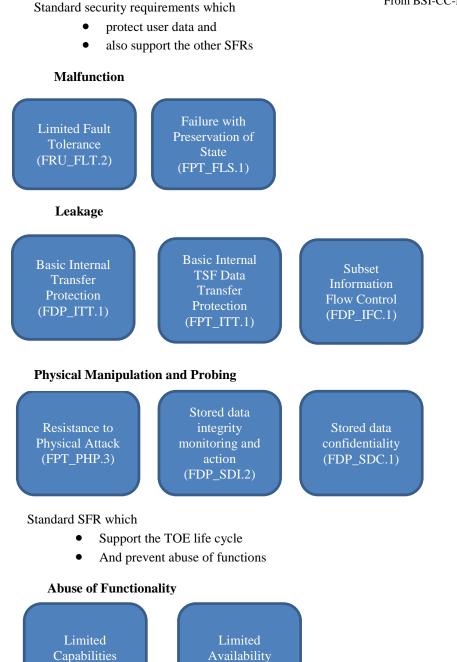
The above are defined within the Protection Profile [PP] that this Security Target is strictly conformant to.



IT SECURITY REQUIREMENTS

6

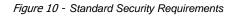
The standard Security Requirements are shown in Figure 10. These security components are listed and explained below.



From BSI-CC-PP-0084-2014

Identification

Audit Storage (FAU_SAS.1)



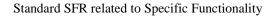
(FMT_LIM.1)

General Business Use MS6001 Security Target-Lite

(FMT_LIM.2)



The Security Functional Requirements related to Specific Functionality are shown in Figure 11. These security functional components are listed and explained below.



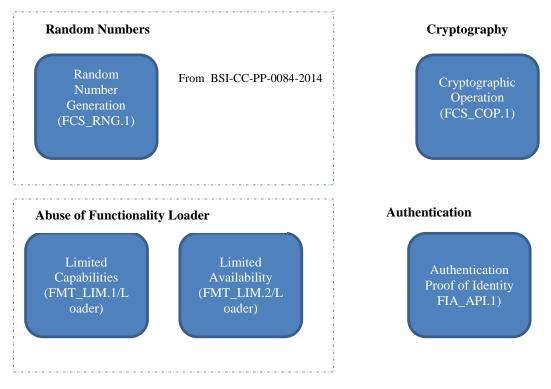


Figure 11 - Security Functional Requirements related to Specific Functionality

6.1 Security Functional Requirements for the TOE

In order to define the Security Functional Requirements Part 2 of the Common Criteria was used. However, some Security Functional Requirements have been refined (please refer to the Protection Profile [PP]).

Malfunctions

The TOE shall meet the requirement "Limited fault tolerance (FRU_FLT.2)" as specified below.

FRU_FLT.2	Limited fault tolerance
Hierarchical to:	FRU_FLT.1 Degraded fault tolerance
Dependencies:	FPT_FLS.1 Failure with preservation of secure state.
FRU_FLT.2.1	The TSF shall ensure the operation of all the TOE's capabilities when the following failures occur: exposure to operating conditions which



are not detected according to the requirement Failure with preservation of secure state (FPT_FLS.1)^a.

Refinement: The term "failure" above also covers "circumstances". The TOE prevents failures for the "circumstances" defined above.

The TOE shall meet the requirement "Failure with preservation of secure state (FPT_FLS.1)" as specified below.

FPT_FLS.1	Failure with preservation of secure state
Hierarchical to:	No other components.
Dependencies:	No dependencies.
FPT_FLS.1.1	The TSF shall preserve a secure state when the following types of failures occur: exposure to operating conditions which may not be tolerated according to the requirement Limited fault tolerance (FRU_FLT.2) and where therefore a malfunction could occur ^b .
Refinement:	The term "failure" above also covers "circumstances". The TOE prevents failures for the "circumstances" defined above.
Refinement Note	Environmental conditions include but are not limited to power supply, clock, and other external signals (e.g. reset signal) necessary for the TOE operation.

Abuse of Functionality

The TOE shall meet the requirement "Limited capabilities (FMT_LIM.1)" as specified below (Common Criteria Part 2 extended).

FMT_LIM.1	Limited capabilities
Hierarchical to:	No other components.
Dependencies:	FMT_LIM.2 Limited availability.
FMT_LIM.1.1	The TSF shall be designed and implemented in a manner that limits their capabilities so that in conjunction with "Limited availability (FMT_LIM.2)" the following policy is enforced: Deploying Test Features after TOE Delivery does not allow user data of the Composite TOE to be disclosed or manipulated, TSF data to be disclosed or manipulated, software to be reconstructed and no substantial information about construction of TSF to be gathered which may enable other attacks ^c .

^a The TOE operates in a stable way within this operating window, this is verified during the development and manufacturing phase of the life cycle. This is verified by the ITSEF during the ATE Assurance Class analysis.



^b TSF_ENV_PROTECT details the operating conditions that are not tolerated by the TOE (namely Voltage and temperature out of bounds, and internal frequency following below a defined level). The TOE takes action through TSF_AUDIT_ACTION to ensure the TOE fails in a secure state.

^c TSF_TEST details the Limited capability and availability policy.

The TOE shall meet the requirement "Limited availability (FMT_LIM.2)" as specified below (Common Criteria Part 2 extended).

FMT_LIM.2	Limited availability
Hierarchical to:	No other components.
Dependencies:	FMT_LIM.1 Limited capabilities.
FMT_LIM.2.1	The TSF shall be designed and implemented in a manner that limits their availability so that in conjunction with "Limited capabilities (FMT_LIM.1)" the following policy is enforced: Deploying Test Features after TOE Delivery does not allow user dataof the Composite TOE to be disclosed or manipulated, TSF data to be disclosed or manipulated, software to be reconstructed and no substantial information about construction of TSF to be gathered which may enable other attacks ^a .

The TOE shall meet the requirement "Audit storage (FAU_SAS.1)" as specified below (Common Criteria Part 2 extended).

FAU_SAS.1	Audit storage
Hierarchical to:	No other components.
Dependencies:	No dependencies.
FAU_SAS.1.1	The TSF shall provide <i>the test process before TOE Delivery</i> ^b with the capability to store <i>the Initialisation Data and/or Pre-</i> <i>personalisation Data and/or supplements of the Security IC</i> <i>Embedded Software</i> ^c in the <i>Non-Volatile Memory</i> .

Physical Manipulation and Probing

The TOE shall meet the requirement "Stored Data Confidentiality (FDP_SDC.1)" as specified below.

FDP_SDC.1	Stored Data confidentiality
Hierarchical to:	No other components.
Dependencies:	No dependencies.
FDP_SDC.1.1	The TSF shall ensure the confidentiality of the information of the user data while it is stored in the <i>ROM, RAM and Flash.</i>

The TOE shall meet the requirement "Stored Data Integrity monitoring and action (FDP_SDI.1)" as specified below.



^a TSF_TEST details the Limited capability and availability policy.

^b The code entry process allows the Security IC Embedded Software developer to deliver pre-personalisation data, details are given in the SmartACT manual [ACT]. Some configuration of the TOE is allowed using the [COF].

[°] The Security IC Embedded Software Developer may deliver data during the code entry process [ACT].

FDP_SDI.2	Stored data integrity monitoring and action
Hierarchical to:	FDP_SDI.1 Stored data integrity monitoring
Dependencies:	No dependencies.
FDP_SDI.2.1	The TSF shall monitor user data stored in containers controlled by the TSF for <i>integrity errors on</i> all objects, based on the following attributes: <i>ROM, RAM and Flash content.</i>
FDP_SDI.2.2	Upon detection of a data integrity error, the TSF shall <i>automatically invoke a violation.</i>

The TOE shall meet the requirement "Resistance to physical attack (FPT_PHP.3)" as specified below.

FPT_PHP.3	Resistance to physical attack
Hierarchical to:	No other components.
Dependencies:	No dependencies.
FPT_PHP.3.1	The TSF shall resist <i>physical manipulation and physical probing</i> ^a to the <i>TSF</i> ^b by responding automatically such that the SFRs are always enforced.
Refinement:	The TSF will implement appropriate mechanisms to continuously counter physical manipulation and physical probing. Due to the nature of these attacks (especially manipulation), the TSF can by no means detect attacks on all of its elements. Therefore, permanent protection against these attacks is required ensuring that security functional requirements are enforced. Hence, "automatic response" means here (i) assuming that there might be an attack at any time and (ii) countermeasures are provided at any time.

Note: The TOE provides the ability to perform an automatic response when a violation is detected. To allow the Security IC Embedded Software developer to choose an appropriate response the TOE allows some configuration of this response mechanism (refer to TSF_AUDIT_ACTION). Further details of the automatic response mechanisms can be found in [GEN_TD] (section 10.1.3 Violation reactions).

Leakage

The TOE shall meet the requirement "Basic internal transfer protection (FDP_ITT.1)" as specified below.

FDP_ITT.1	Basic internal transfer protection
Hierarchical to:	No other components.
Dependencies:	[FDP_ACC.1 Subset access control, or FDP_IFC.1 Subset information flow control]

^a Direct Probing, manipulation by operating the TOE, out with the specified operating conditions [TD].



^b The TSF are detailed in TOE Summary Specification Section.

FDP_ITT.1.1	The TSF shall enforce the Data Processing Policy ^a to prevent the disclosure or modification of user data when it is transmitted between physically separated parts of the TOE.
Refinement:	The different memories, the CPU and other functional units of the TOE (e.g. a cryptographic co-processor) are seen as physically

The TOE shall meet the requirement "Basic internal TSF data transfer protection (FPT_ITT.1)" as specified below.

separated parts of the TOE.

Refinement:	The different memories, the CPU and other functional units of the TOE (e.g. a cryptographic co-processor) are seen as separated parts of the TOE.
FPT_ITT.1.1	The TSF shall protect TSF data from <i>disclosure or modification</i> when it is transmitted between separate parts of the TOE.
Dependencies:	No dependencies.
Hierarchical to:	No other components.
FPT_ITT.1	Basic internal TSF data transfer protection

This requirement is equivalent to FDP_ITT.1 above but refers to TSF data instead of User Data. Therefore, it should be understood as to refer to the same *Data Processing Policy* defined under FDP_IFC.1 below.



^a The user of this document should refer to TSF_LEAK_PROTECT for the SFP: Data Processing Policy

The TOE shall meet the requirement "Subset information flow control (FDP_IFC.1)" as specified below:

FDP_IFC.1	Subset information flow control
Hierarchical to:	No other components.
Dependencies:	FDP_IFF.1 Simple security attributes
FDP_IFC.1.1	The TSF shall enforce the Data Processing Policy ^a on all confidential data when they are processed or transferred by the TOE or by the Security IC Embedded Software ^b .

The following Security Function Policy (SFP) **Data Processing Policy** is defined for the requirement "Subset information flow control (FDP_IFC.1)":

User Data of the Composite TOE and TSF data shall not be accessible from the TOE except when the Security IC Embedded Software decides to communicate the User Data of the Composite TOE via an external interface. The protection shall be applied to confidential data only but without the distinction of attributes controlled by the Security IC Embedded Software.

Random Numbers

The TOE shall meet the requirement "Quality metric for random numbers (FCS_RNG.1)" as specified below (Common Criteria Part 2 extended).

FCS_RNG.1	Random number generation – AIS31 PTG.2
Hierarchical to:	No other components.
Dependencies:	No dependencies.
FCS_RNG.1.1/PTG.2	The TSF shall provide a physical random number generator that implements:
(PTG.2.1)	A total failure test detects a total failure of entropy source immediately when the RNG has started. When a total failure is detected, no random numbers will be output.
(PTG.2.2)	If a total failure of the entropy source occurs while the RNG is being operated, the RNG prevents the output of any internal random number that depends on some raw random numbers that have been generated after the total failure of the entropy source.
(PTG.2.3)	The online test shall detect non-tolerable statistical defects of the raw random number sequence (i) immediately when the RNG has started, and (ii) while the RNG is being operated. The TSF must not output any random numbers before the power-up online test has finished successfully or when a defect has been detected.
(PTG.2.4)	The online test procedure shall be effective to detect non-tolerable weaknesses of the random numbers soon.

^a The user of this document should refer to TSF_LEAK_PROTECT for the SFP: Data Processing Policy

^b The sensitive information that must be protected includes information when transferred from one memory location to another by the user or Security IC Embedded Software or being operated on by the hardware processors. This information must be protected as it would allow an attacker to gain knowledge of the functions of the TOE TSF, or gain access to cryptographic key information.

- (PTG.2.5) The online test procedure checks the quality of the raw random number sequence. It is triggered continuously. The online test is suitable for detecting non-tolerable statistical defects of the statistical properties of the raw random numbers within an acceptable period of time.
- FCS_RNG.1.2/PTG.2 The TSF shall provide a physical random number generator that meet:
 - (PTG.2.6) **Test procedure A does not distinguish the internal random** numbers from output sequences of an ideal RNG.
 - (PTG.2.7) The average Shannon entropy per internal random bit exceeds 0.997.

Notes on RNG Definition of the Security Functional Requirement FCS_RNG.1 has been taken from [BSI-CC-PP-0084-2014] and is further refined according to [Functionality classes for random number generators, Version 2.0, 18. September 2011].

The average Shannon entropy 0.997 per internal random bit compares to 7.984 per octet.

The RNG is evaluated against AIS31 without post-processing so the internal random number defined is the RNGDAS output.



Cryptography

The TOE shall meet the requirement "Cryptographic Operation – TDES (FCS_COP.1/TDES)" as specified below.

FCS_COP.1/TDES	Cryptographic operation – TDES
Hierarchical to:	No other components.
Dependencies:	[FDP_ITC.1 Import of user data without security attributes or FDP_ITC.2 Import of user data with security attributes or FCS_CKM.1 Cryptographic key generation] FCS_CKM.4 Cryptographic key destruction
FCS_COP.1.1/TDES	The TSF shall perform <i>hardware TDES encryption and decryption</i> in accordance with a specified cryptographic algorithm: <i>Triple Data Encryption Standard (TDES)</i> with cryptographic key sizes: <i>112-bit and 168-bit</i> that meet the following NIST SP 800-67 [8], NIST SP 800-38A [9]
Note on TDES	TDES Cryptographic operation based on a hardware dedicated part of the TOE and is applicable to all versions of the TOE. This is not based on the PP-0084.
500,000 (450	

- FCS_COP.1/AES Cryptographic operation AES
- Hierarchical to: No other components.
- Dependencies: ([FDP_ITC.1 Import of user data without security attributes or FDP_ITC.2 Import of user data with security attributes or FCS_CKM.1 Cryptographic key generation] FCS_CKM.4 Cryptographic key destruction
- FCS_COP.1.1/AES The TSF shall perform *hardware AES encryption and decryption* in accordance with a specified cryptographic algorithm: *Advanced Encryption Standard (AES)* with cryptographic key sizes: *128-bit, 192-bit and 256-bit* that meet the following: *FIPS 197* November 26, 2001 [7], NIST SP 800-38A [9].

Note on AESAES Cryptographic operation based on a hardware dedicated
part of the TOE and is applicable to all versions of the TOE.
This is not based on the PP-0084.

FCS_COP.1/RSA without CRT	Cryptographic operation – RSA without CRT
Hierarchical to:	No other components.
Dependencies:	[FDP_ITC.1 Import of user data without security attributes or FDP_ITC.2 Import of user data with security attributes or FCS_CKM.1 Cryptographic key generation] FCS_CKM.4 Cryptographic key destruction



FCS_COP.1.1

The TSF shall perform *data encryption and decryption* in accordance with a specified cryptographic algorithm: *RSA without CRT* and cryptographic key sizes: *between 96 bits and 5120 bits* that meet the following: *PKCS#1 V2.2, 27th October, 2012 [12].*

FCS_COP.1/RSA with CRT	Cryptographic operation – RSA with CRT
Hierarchical to:	No other components.
Dependencies:	[FDP_ITC.1 Import of user data without security attributes or FDP_ITC.2 Import of user data with security attributes or FCS_CKM.1 Cryptographic key generation] FCS_CKM.4 Cryptographic key destruction
FCS_COP.1.1	The TSF shall perform <i>data encryption and decryption</i> in accordance with a specified cryptographic algorithm: <i>RSA with CRT data</i> and cryptographic key sizes: <i>between 192 bits and 5120 bits</i> that meet the following: <i>PKCS#1 V2.2, 27th October, 2012 [12]</i> .

FCS_COP.1/ECDSA over Zp	Cryptographic operation – ECDSA over Zp Hierarchical to: No other components.
Dependencies:	[FDP_ITC.1 Import of user data without security attributes or FDP_ITC.2 Import of user data with security attributes or FCS_CKM.1 Cryptographic key generation] FCS_CKM.4 Cryptographic key destruction
FCS_COP.1.1	The TSF shall perform <i>signature generation and verification</i> in accordance with a specified cryptographic algorithm: <i>EC-DSA over Zp</i> and cryptographic key sizes: <i>between 192 bits and 521 bits</i> that meet the following: <i>FIPS 186-4 [11].</i>

FCS_COP.1/Prime	Cryptographic operation – Prime Generation
Generation	Hierarchical to: No other components.
Dependencies:	[FDP_ITC.1 Import of user data without security attributes or FDP_ITC.2 Import of user data with security attributes or FCS_CKM.1



Cryptographic key generation] FCS_CKM.4 Cryptographic key destruction

FCS_COP.1.1The TSF shall perform *Miller-Rabin Prime Generation* in accordance
with a specified cryptographic algorithm: *PrimeGen* and cryptographic
key sizes: *between 96 bits and 5120 bits* that meet the following: *FIPS*
186-4 [11].

FCS_COP.1/Lucas Test	Cryptographic operation – Lucas Test Hierarchical to: No other components.
Dependencies:	[FDP_ITC.1 Import of user data without security attributes or FDP_ITC.2 Import of user data with security attributes or FCS_CKM.1 Cryptographic key generation] FCS_CKM.4 Cryptographic key destruction
FCS_COP.1.1	The TSF shall perform <i>Lucas Test</i> in accordance with a specified cryptographic algorithm: <i>Lucas Test</i> and cryptographic key sizes: <i>between 96 bits and 5120 bits</i> that meet the following: <i>FIPS 186-4</i> [11].

FCS_COP.1/EC-DH over Zp	Cryptographic operation – EC-DH over Zp
Hierarchical to:	No other components.
Dependencies:	[FDP_ITC.1 Import of user data without security attributes or FDP_ITC.2 Import of user data with security attributes or FCS_CKM.1 Cryptographic key generation] FCS_CKM.4 Cryptographic key destruction
FCS_COP.1.1	The TSF shall perform <i>signature generation and verification</i> in accordance with a specified cryptographic algorithm: <i>EC-DH over Zp</i> and cryptographic key sizes: <i>between 192 bits and 521 bits</i> that meet the following: <i>ISO/IEC 11770-3:2008</i> .

FCS_COP.1/ECDSA over GF(2n)	Cryptographic operation – ECDSA over GF(2n)
Hierarchical to:	No other components.



Dependencies:	[FDP_ITC.1 Import of user data without security attributes or FDP_ITC.2 Import of user data with security attributes or FCS_CKM.1 Cryptographic key generation] FCS_CKM.4 Cryptographic key destruction
FCS_COP.1.1	The TSF shall perform <i>signature generation and verification</i> in accordance with a specified cryptographic algorithm: <i>ECDSA over GF(2n)</i> and cryptographic key sizes: <i>between 163 bits and 571 bits</i> that meet the following: <i>FIPS 186-4 [11].</i>

FCS_COP.1/EC-DH over GF(2n)	Cryptographic operation – EC-DH over GF(2n)
Hierarchical to:	No other components.
Dependencies:	[FDP_ITC.1 Import of user data without security attributes or FDP_ITC.2 Import of user data with security attributes or FCS_CKM.1 Cryptographic key generation] FCS_CKM.4 Cryptographic key destruction
FCS_COP.1.1	The TSF shall perform <i>signature generation and verification</i> in accordance with a specified cryptographic algorithm: <i>EC-DH over GF(2n)</i> and cryptographic key sizes: <i>between 163 bits and 571 bits</i> that meet the following: <i>ISO/IEC 11770-3:2008</i> .

Abuse of Functionality Loader

The TOE shall meet the requirement "Limited capabilities – Loader (FMT_LIM.1/Loader)" is specified below:

FMT_LIM.1/Loader	Limited capabilities – Loader
Hierarchical to:	No other components.
Dependencies:	FMT_LIM.2 Limited availability – Loader.
FMT_LIM.1.1/Loader	The TSF shall be designed and implemented in a manner that limits its capabilities so that in conjunction with "Limited availability (FMT_LIM.2)" the following policy is enforced: <i>Deploying Loader functionality is only available to the TOE Manufacturer.</i>

The TOE shall meet the requirement "Limited availability – Loader (FMT_LIM.2/Loader)" as specified below:



FMT_LIM.2/Loader	Limited availability – Loader
Hierarchical to:	No other components.
Dependencies:	FMT_LIM.1 Limited capabilities – Loader.

FMT_LIM.2.1/LoaderThe TSF shall be designed in a manner that limits its availability so that in conjunction with "Limited capabilities (FMT_LIM.1)" the following policy is enforced: **The TSF** prevents deploying the Loader functionality out with the TOE Manufacturer.

Authentication Proof of Identity

The TOE shall meet the requirement "Authentication Proof of Identity (FIA_API.1)" as specified below.

FIA_API.1	Authentication Proof of Identity
Hierarchical to:	No other components.
Dependencies:	No dependencies.
FIA_API.1.1	The TSF must provide an accurate and mandatory guidance which appropriately describes how to implement security embedded software in such a way to prove the identity of the TOE to an external entity.



6.2 Security Assurance Requirements for the TOE

This Security Target is evaluated according to Security Target evaluation (Class ASE)

The "Security Assurance Requirements for the TOE", for the evaluation of the MS6001 TOE are those taken from the Evaluation Assurance Level 5 (EAL5) and augmented by taking the following components:

ALC_DVS.2 and AVA_VAN.5

The assurance requirements are (augmentation from EAL5+ highlighted)

o accuration requiremente are (acginerit					
Class ADV: Development					
Architectural design	(ADV_ARC.1)				
Functional specification	(ADV_FSP.5)				
Implementation representation	n (ADV_IMP.1)				
Well-structured internals	(ADV_INT.2)				
TOE design	(ADV_TDS.4)				
Class AGD: Guidance documents					
Operational user guidance	(AGD_OPE.1)				
Preparative user guidance	(AGD_PRE.1)				
Class ALC: Life-cycle support					
CM capabilities	(ALC_CMC.4)				
CM scope	(ALC_CMS.5)				
Delivery	(ALC_DEL.1)				
Development security	(ALC_DVS.2)				
Life-cycle definition	(ALC_LCD.1)				
Tools and techniques	(ALC_TAT.2)				
Class ASE: Security Target evaluati	on				
Conformance claims	(ASE_CCL.1)				
Extended components definition	on (ASE_ECD.1)				
ST introduction	(ASE_INT.1)				
Security objectives	(ASE_OBJ.2)				
Derived security requirements	(ASE_REQ.2)				
Security problem definition	(ASE_SPD.1)				
TOE summary specification	(ASE_TSS.1)				
Class ATE: Tests					
Coverage	(ATE_COV.2)				
Depth	(ATE_DPT.3)				
Functional tests	(ATE_FUN.1)				
Independent testing	(ATE_IND.2)				
Class AVA: Vulnerability assessment					
Vulnerability analysis	(AVA_VAN.5)				



6.2.1 Refinements of the TOE Assurance Requirements

The Protection Profile BSI-CC-PP-0084-2014 defines refinements to the Security Assurance requirements defined in CC V3.1 Part 3. The TOE is assessed to EAL5 Level with additional augmentations which are taken into account in this analysis.

The [PP] allows the TOE to be evaluated above the EAL4+ requirements given in the [PP], therefore the fact that this Security Target is assessed to EAL5 level, it still maintains the conformance claim to [PP]. The refinements stated in [PP] remain consistent with the EAL5 package claims of this Security Target.

The full details of the Assurance Requirement refinements are listed in BSI-CC-PP-0084-2014.



6.3 Security Requirements Rationale

6.3.1 Rationale for the security functional requirements

Table 2 below gives an overview of how the security functional requirements are combined to meet the security objectives. The detailed justification follows the table.

Objective	TOE Security Functional and Assurance Requirements
O.Leak-Inherent	FDP_ITT.1 "Basic internal transfer protection" FPT_ITT.1 "Basic internal TSF data transfer protection" FDP_IFC.1 "Subset information flow control"
O.Phys-Probing	FDP_SDC.1 "Stored data confidentiality" FPT_PHP.3 "Resistance to physical attack"
O.Malfunction	FRU_FLT.2 "Limited fault tolerance FPT_FLS.1 "Failure with preservation of secure state"
O.Phys-Manipulation	FDP_SDI.2 "Stored data integrity monitoring and action" FPT_PHP.3 "Resistance to physical attack"
O.Leak-Forced	All requirements listed for O.Leak-Inherent FDP_ITT.1, FPT_ITT.1, FDP_IFC.1 plus those listed for O.Malfunction and O.Phys-Manipulation FRU_FLT.2, FPT_FLS.1, FPT_PHP.3
O.Abuse-Func	FMT_LIM.1 "Limited capabilities" FMT_LIM.2 "Limited availability" plus those for O.Leak-Inherent, O.Phys-Probing, O.Malfunction, O.Phys-Manipulation, O.Leak-Forced FDP_ITT.1, FPT_ITT.1, FDP_IFC.1, FPT_PHP.3, FRU_FLT.2, FPT_FLS.1
O.Identification	FAU_SAS.1 "Audit storage"
O.RND	FCS_RNG.1 "Quality metric for random numbers" plus those for O.Leak-Inherent, O.Phys-Probing, O.Malfunction, O.Phys-Manipulation, O.Leak-Forced FDP_ITT.1, FPT_ITT.1, FDP_IFC.1, FPT_PHP.3, FRU_FLT.2, FPT_FLS.1
O.Add-Functions	FCS_COP.1 "Cryptographic Operation"
O.Cap_Avail_Loader	FMT_LIM.1 "Limited capabilities – Loader" FMT_LIM.2 "Limited availability – Loader"
OE.Resp-Appl	not applicable
OE.Process-Sec-IC	not applicable
OE.Lim_Block_Loader	not applicable
O.Authentication	FIA_API.1
OE.TOE_Auth	not applicable

Table 2 - Security Requirements versus Security Objectives

It should be noted by the user of this Security Target Lite that the justification related to the security objective "Random Numbers (O.RND)" contains the following note:

Depending on the functionality of the TOE the Security IC Embedded Software will have to support the objective by providing runtime-tests of the random number generator. Together, these requirements allow the TOE to provide cryptographically good random numbers and to ensure that no information about the produced random numbers is available to an attacker.

It should be noted by the user of this Security Target Lite that the justification related to the security objective "Additional Specific Security Functionality" (O.Add-Functions)" contains the following note:

Depending on the functionality of the end composite device, the Security IC Embedded Software will have to support the objective by using the additional functions as specified by the [CC]. The user data processed by the functions relating to FCS_COP.1 is protected as defined for the end application. The Embedded Software will have to support the objective O.Add-Functions by implementing the security functional requirements below:



- [FDP_ITC.1 Import of User data without security attributes or FDP_ITC.2 Import of user data with security attributes or FCS_CKM.1 Cryptographic key generation]
- FCS_CKM.4 Cryptographic key destruction

6.3.2 Dependencies of security functional requirements

Table 3 below lists the security functional requirements defined in this Security Target, their dependencies and whether they are satisfied by other security requirements defined in this Security Target.

Security Requirement	Functional	Dependencies	Fulfilled by security requirements in this ST				
FRU_FLT.2		FPT_FLS.1	Yes				
FPT_FLS.1		None	No dependency				
FMT_LIM.1		FMT_LIM.2	Yes				
FMT_LIM.2		FMT_LIM.1	Yes				
FAU_SAS.1		None	No dependency				
FPT_PHP.3		None	No dependency				
FDP_ITT.1		FDP_ACC.1 or FDP_IFC.1	Yes				
FDP_IFC.1		FDP_IFF.1	See discussion below				
FPT_ITT.1		None	No dependency				
FDP_SDC.1		None	No dependency				
FDP_SDI.2		None	No dependency				
FCS_RNG.1		None	No dependency				
FCS_COP.1		(FDP_ITC.1 or FDP_ITC.2 or FCS_CKM.1) FCS_CKM.4	See discussion below				
FIA_API.1		None	No dependency				
	Table 3 -	Dependencies of the Security Eurotional					

Table 3 - Dependencies of the Security Functional Requirements



TOE SUMMARY SPECIFICATION

7

This section demonstrates how the TOE matches the Security Functional requirements as detailed in section 6.1 (Security functional Requirements).

It gives a description of the TSF elements of the TOE to allow an understanding of how the security of the TOE matches the SFR of section 6.1, and also how they TOE protects itself against tampering, interfering and bypass of the TSF Features of the TOE.



7.1 Description of TSF Features of the TOE

7.1.1 TSF_TEST Test Interface

- Test Mode (TME)
- Serial Number Registers Write

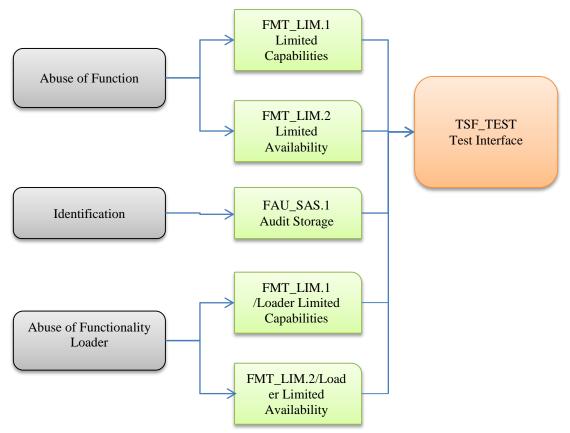
The TOE has an engineering test mode (TME). The hardware loader is part of the Test Mode functionality and is therefore only available when Test Mode is applied.

Test Mode Entry: TME is protected by a test mode entry condition and is only accessible to authenticated test engineers. This mechanism is strong enough to protect the test functionality of the TOE.

Serial Number Register Write: In Test Mode it is possible to store pre-personalisation data. The serial number information is also written at this time.

SFP: Limited capability and availability Policy The TOE Test features are only available to authenticated Inside engineers with the knowledge of the Test Mode Entry sequence.

7.1.1.1 SFR to TSF Test Interface





7.1.2 TSF_ENV_PROTECT Environmental Protection

- Hardware Protection (Active Shield)
- Voltage Monitor
- Frequency Monitor
- Temperature Monitor
- · Light Scan Detector
- Memory Encryption (Scramblers)
- Bus Encryption (Protection)^a
- Structure and Layout^b

Hardware Protection: The TOE has an active shield that covers the top of the chip, this provides tamper evidence protection.

Voltage Monitor: The VCC and GND lines to the TOE are monitored to protect the TOE from the supply going out of bounds.

Frequency Monitor: The internal frequency is monitored to protect the internal clock falling below a defined level.

Temperature Monitor: The operating temperature of the TOE is monitored to prevent the TOE from being operated out-with the correct operating conditions.

Light Scan Detector: The TOE provides a Light scan Detector (LSD) to protect against laser (or focused light) scanning of the TOE.

Memory encryption: The memories and register file are encrypted.

Bus Encryption: Layout structures are implemented to make internal bus probing difficult. The TOE contains no visible bus structures.

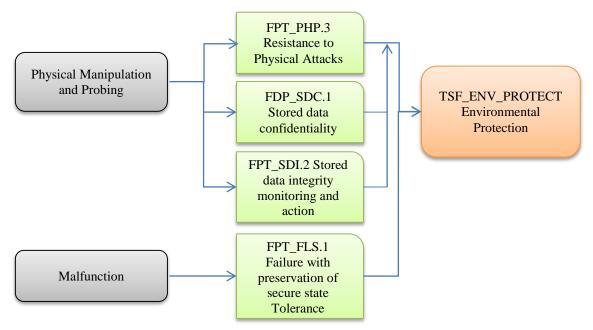
Structure and Layout: This provides complexity to any attack that involves identifying specific areas of the TOE.



^a The security mechanism **Bus Encryption** utilises the layout process of the design, this mechanism is not included in the TOE testing, FSP, and TDS description, if the evaluator requires further information or confirmation of this mechanism, they can be shown the methods used during the project site visit. This mechanism has no TSFI.

^b The security mechanism **Structure and Layout** utilises the TOE design technology, and the layout process of the design, this mechanism is not included in the TOE testing, FSP, and TDS description, if the evaluator requires further information or confirmation of this mechanism, they can be shown the methods used during the project site visit. This mechanism has no TSFI.

7.1.2.1 SFR to TSF_ENV_PROTECT



7.1.3 TSF_LEAK_PROTECT Leakage Protection

- Internal Clock (VFO)
- VFO Jitter
- Dummy Interrupt
- Random Branch Insertion
- Frequency Divider
- CRC Power Scrambling
- Dummy Flash write
- Bus Polarity
- Uniform Data Dependency Timing
- Uniform Branch Timing
- Trash Register Write
- Clock Gating Randomisation

Internal Clock: The TOE provides an internal Variable Frequency Oscillator (VFO).

VFO Jitter: The VFO frequency offers variances of the frequency through time (Jitter) to help against side channel leakage analysis.

Dummy Interrupt: The TOE can trigger Dummy Interrupts.

Random Branch Insertion: The TOE can insert a branch-to-self instruction at a random interval.

Frequency Divider: The VFO clock can be varied by dividing the clock; this can also be set up by the IC embedded software to perform this subdivision on the fly.

CRC Power Scrambling: CRC Power scrambling introduces a random component into the power signature of the chip.



Dummy Flash write: This allows the Security IC embedded Software to cause a dummy write of the Flash.

Bus Polarity: When enabled, can mask to power signature of the bus.

Uniform Data Dependency Timing: Ensures that arithmetic operations take a fixed/repeatable number of cycles.

Uniform Branch Timing: is used to ensure that branch timing is the same for all branch paths.

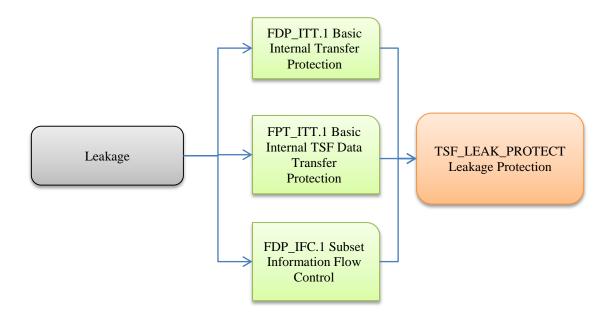
Trash Register Write: when enabled it allows selected operations that normally end without writing to write the current value to a trash register. Therefore the power signature associated with whether or not a register write does or does not occur is masked.

Clock Gating Randomisation: This feature causes the hardware to modify in a random way the power signature of the core.

SFP: Data Processing Policy

When processing or moving information within the TOE, the TOE should not leak any specific information that would allow an attacker to gain sufficient knowledge to gain access to secret information stored within the TOE memories.

7.1.3.1 SFR to TSF_LEAK_PROTECT





7.1.4 TSF_DATA_PROTECT Data Protection

- Memory Access Protection
- CRC Accelerator
- Parity Checker
- Mirroring
- Enhanced Protection Object (EPO)
- Program stack Checker
- Glitch Detectors
- Secure Bridge
- Memory Protection Unit
- CPU Lockup Protection
- Flash Lock
- Filters on Power Supply

Secure Memory Management: The TOE provides a Memory Protection Unit.

CRC Accelerator: The TOE provides a Cyclic Redundancy Check (CRC32 or CRC16).

Parity Checker: The TOE features parity checking on the ROM, Registers and RAM. If a fault is injected by modifying a data bit the parity check will be able to detect it and generate a violation.

Mirroring: Some of the internal security registers have been duplicated/ mirrored. A violation is triggered if the register and its mirror differ.

Enhanced Protection Object: The NVM read is protected against attempted perturbations.

Program Stack Checker: The SC300 core provides the IC Embedded Software a Program Stack Checker.

Secure Bridge: When enabled, any byte/halfword access will generate error response, and any fetch access will also generate an error response.

Glitch Detectors: The Glitch Detectors can detect a glitch on the Vcc signal. This protects against attempted perturbations.

Memory Protection Unit: Is a component for memory protection, supports regions and sub-regions, overlapping protection regions, access permissions, possibility to define memory access characteristics.

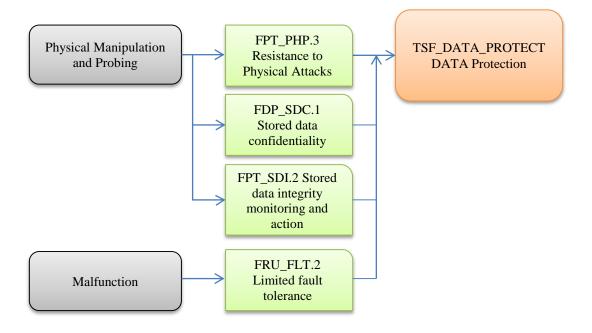
CPU Lockup Protection: The CPU is able to detect some incoherent code, identified as lockup state.

Flash Lock: Allows a part of the flash to be locked from any write or erase.

Filters on Power Supply: The filters on the power supply protect and provide robustness against glitches.



7.1.4.1 SFR to TSF_DATA_PROTECT





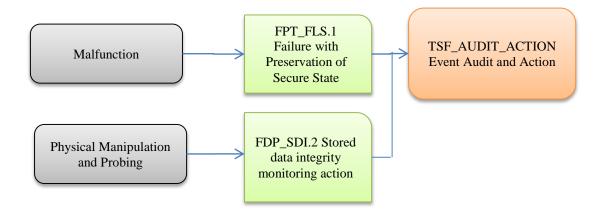
7.1.5 TSF_AUDIT_ACTION Event Audit and Action

- Reset System
- Security Registers

Reset System: The TOE allows the Security IC Embedded Software to select the response the TOE makes to a security violation. Several reactions are possible depending upon how the TOE is configured by the Security IC Embedded Software.

Security registers: The TOE includes several registers to report failures (violations) detected by the security mechanisms of the TOE.

7.1.5.1 SFR to TSF_AUDIT_ACTION



7.1.6 TSF_RNG Random Number Generator

- True RNG
- Random Generator Enable Bit
- RNGLFSR Post-Processing
- Random Number Total Failure Bit
- RNG Digitized Analog Source Register RNGDAS
- Random Word Data Register RDWDR

True RNG: The TOE has an analogue noise source that can be used to provide random numbers when required by the Security IC Embedded Software.

Random generator Enable Bit: This bit must be set to (re)start the random sequence.

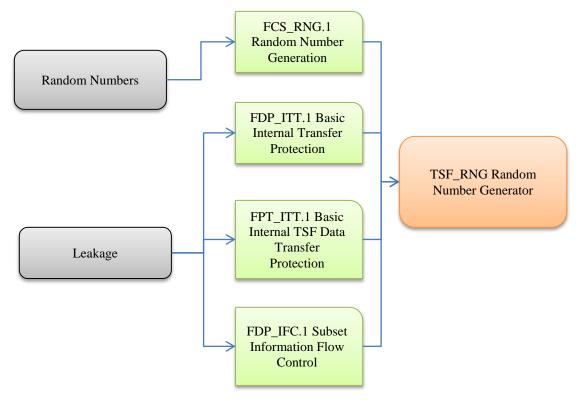
Random Number Total Failure Bit: The TOE sets a flag if the analogue noise source fails. The Security IC Embedded Software can monitor this security flag and the software can then take appropriate action.

RNGDAS: The Analogue Noise Source is sampled to create a digitized analogue source that is accessible to the Security IC Embedded Software through the RNGDAS register.



RDWDR: The digital analogue source from RNGDAS can be post processed. The result of the postprocessed data is accessible to the Security IC Embedded Software through the RDWDR register

7.1.6.1 SFR to TSF_RNG





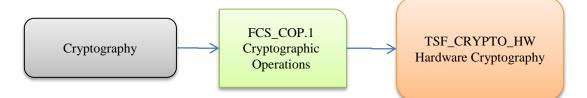
7.1.7 TSF_CRYPTO_HW Hardware Cryptography

- Hardware Triple DES
- Hardware AES

Hardware Triple DES: The TOE provides a hardware DES / TDES engine that enables fast cryptographic computations.

Hardware AES: The TOE provides a hardware AES engine which enables fast cryptographic computations.

7.1.7.1 SFR to TSF_CRYPTO_HW





7.1.8 TSF_CRYPTO_SW Toolbox Cryptography

- AIS31 Online Test
- RSA
- RSA with CRT
- PrimeGen (Miller Rabin)
- Lucas Test
- ECC Multiply over GF(P)
- ECC Multiply over GF(2n)
- ECDSA generation and verification over GF(2n)
- ECDSA generation and verification over GF(P)
- Self-Test

Self-Test: The TOE can perform a test of the crypto toolbox at the request of the Security IC Embedded Software

AIS31 Online Test: The TOE provides the ability to run online tests of the random numbers provided to the RNGDAS register. The test performed is a χ^2 (chi squared) test to check the randomness of the data.

RSA without CRT: The TOE provides RSA without CRT (Modular Exponentiation), data encryption and decryption functions.

RSA with CRT: The TOE provides RSA with CRT, data encryption and decryption functions.

PrimeGen: The TOE provides RSA cryptographic key generation capability using Miller Rabin algorithm with confidence criteria (t parameter) between 0 and 255.

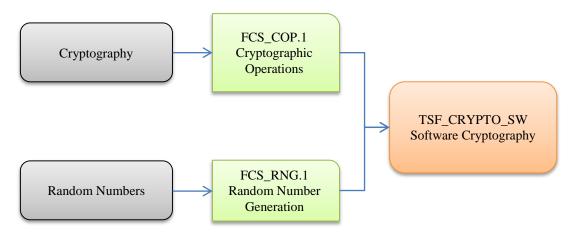
Lucas Test: The TOE provides a Lucas Test for Primality

ECC Multiply over GF(P): The TOE provides a Multiplication on an Elliptical Curve

ECC Multiply over GF(2n): The TOE provides a Multiplication on an Elliptical Curve

ECDSA over GF(P): The TOE provides ECDSA over GF(P) cryptographic signature and verification **ECDSA over GF(2n):** The TOE provides ECDSA over GF(2n) cryptographic signature and verification

7.1.8.1 SFR to TSF_CRYPTO_SW





7.1.9 TSF_AUTHENTICATION

- TSF_CRYPTO_SW Toolbox Cryptography
- TSF_CRYPTO_HW Hardware Cryptography

Authentication: The authentication of the TOE requires that the composite product manufacturer should select a function from the above security mechanisms in the IC embedded software in order to prove the identification of the TOE.

7.1.9.1 SFR to TSF_AUTHENTICATION





7.2 Rationale for TSF

This section demonstrates how the TSF contribute and work together to fulfil the SFR defined in section 6.

7.2.1 Summary of TSF to SFR

Table 4 gives an overview of the TSF that contribute to the SFRs.

	Security Functional Requirements																
		Malfunctions		Leakage			Physical	Manipulation and Probing		Abuse of	Functionality	Identification	Random Number Generation	Cryptography ¹⁸	Abuse Of	Functionality Loader	Proof of Identity
		FRU_FLT.2	FPT_FLS.1	FDP_ITT.1	FPT_ITT.1	FDP_IFC.1	FPT_PHP.3	FDP_SDC.13	FDP_SDI.2	FMT_LIM.1	FMT_LIM.2	FAU_SAS.1	FCS_RNG.1	FCS_COP.1	FMT_LIM.1	FMT_LIM.2	FIA_API.1
	TSF_TEST									Х	Х	Х			Х	Х	
	TSF_ENV_PROTECT		Х				Х	Х	Х								
	TSF_LEAK_PROTECT			Х	Х	Х											
res	TSF_DATA_PROTECT	Х					Х	Х	Х								
TSF Features	TSF_AUDIT_ACTION		Х						Х								
TSF	TSF_RNG			Х	Х	Х							Х				
	TSF_CRYPTO_HW													Х			
	TSF_CRYPTO_SW												Х	Х			
	TSF_AUTHENTICATION																Х

Table 4 - Dependencie

Dependencies of the TOE Security Features



¹⁸Refer to Table 6 which gives Cryptographic Functions Overview

7.2.2 Rationale for the TSF Features of the TOE

The justification for the SFR relating to Cryptography FCS_COP.1 is as follows:

The SFR "FCS_COP.1/TDES and FCS_COP.1/AES Cryptographic Operation" relates to TSF_CRYPTO_HW and TSF_CRYPTO_SW. The SFR requires cryptographic operations to be performed with certain key lengths and to a specific standard. To understand how the mechanisms of the TSF features contribute to this, a map is shown in Table 5.

FCS_COP.1 requirement	TSF Feature	Mechanism
/TDES	TSF_CRYPTO_HW	Triple DES
/AES	TSF_CRYPTO_HW	AES
/RSA without CRT	TSF_CRYPTO_SW	RSA Without CRT PrimeGen
/RSA with CRT	TSF_CRYPTO_SW	RSA with CRT PrimeGen
/ECDSA over Zp	TSF_CRYPTO_SW	ECDSA over Zp
/EC-DH over Zp	TSF_CRYPTO_SW	EC-DH over Zp
/ECDSA over GF(2n)	TSF_CRYPTO_SW	ECDSA over GF(2n)
/EC-DH over GF(2n)	TSF_CRYPTO_SW	EC-DH over GF(2n)
/Lucas Test	TSF_CRYPTO_SW	Lucas Test
N/A (support for FCS_RNG.1)	TSF_CRYPTO_SW	AIS31 Online test

Table 5 - Cryptographic Functions Overview



7.2.3 Note on ADV_ARC.1

The Assurance component ADV_ARC.1 states that the TOE should be self-protected against any tampering or bypassing of the TSF of the TOE.

The TSF Features TSF_ENV_PROTECT, TSF_AUDIT_ACTION and TSF_DATA_PROTECT contain mechanisms that fully protected the TOE against any external tamper or bypass.

The Security Mechanisms applicable to this protection are:

- Hardware Protection (Active Shield)
- Voltage Monitor
- Frequency Monitor
- Temperature Monitor
- Glitch Detectors
- Memory Encryption
- Reset System



8 ANNEX

8.1 Glossary

Application Data	All data managed by the Security IC Embedded Software in the application context. Application data comprise all data in the final Security IC.
Composite Product Integrator	Role installing or finalising the IC Embedded Software and the applications on platform transforming the TOE into the unpersonalised Composite Product after TOE delivery.
	The TOE Manufacturer may implement IC Embedded Software delivered by the Security IC Embedded Software Developer before TOE delivery (e.g. if the IC Embedded Software is implemented in ROM or is stored in the non-volatile memory as service provided by the IC Manufacturer or IC Packaging Manufacturer).
Composite Product Manufacturer	The Composite Product Manufacturer has the following roles (i) the Security IC Embedded Software Developer (Phase 1), (ii) the Composite Product Integrator (Phase 5) and (iii) the Personaliser (Phase 6). If the TOE is delivered after Phase 3 in the form of wafers or sawn wafers (dice,) he has the role of the IC Packaging Manufacturer (Phase 4) in addition.
End-consumer	The customer of the TOE Manufacturer who receives the TOE during TOE Delivery. The Composite Product Manufacturer includes the Security IC Embedded Software developer and all roles after TOE Delivery up to Phase 6. User of the Composite Product in Phase 7.
IC Dedicated Software	IC proprietary software embedded in a Security IC (also known as IC firmware) and developed by the IC Developer. Such software is required for testing purpose (IC Dedicated Test Software) but may provide additional services to facilitate usage of the hardware and/or to provide additional services (IC Dedicated Support Software).
IC Dedicated Test Software	That part of the IC Dedicated Software (refer to above) which is used to test the TOE before TOE Delivery but which does not provide any functionality thereafter.
IC Dedicated Support Software	That part of the IC Dedicated Software (refer to above) which provides functions after TOE Delivery. The usage of parts of the IC Dedicated Software might be restricted to certain phases.
Initialisation Data	Initialisation Data defined by the TOE Manufacturer to identify the TOE and to keep track of the Security IC's production and further life-cycle phases are considered as belonging to the TSF data. These data are for instance used for traceability and for TOE identification (identification data).
Integrated Circuit (IC)	Electronic component(s) designed to perform processing and/or memory functions.



Pre-personalisation Data	Any data supplied by the Card Manufacturer that is programmed into the non-volatile memory by the Integrated Circuits manufacturer (Phase 3). This data is for example used for traceability and/or to secure shipment between phases.
Security IC	(as used in this Protection Profile) Composition of the TOE, the Security IC Embedded Software, User Data and the package (the Security IC carrier).
Security IC Embedded Software	The Software embedded in a Security IC and normally not being developed by the IC Designer. The Security IC Embedded Software is designed in Phase 1 and embedded into the Security IC in Phase 3 or in later phases of the Security IC product life cycle.
	Some part of that software may actually implement a Security IC application others may provide standard services. Nevertheless, this distinction doesn't matter here so that the Security IC Embedded Software can be considered as being application dependent whereas the IC Dedicated Software is definitely not.
Security IC Product	Composite product which includes the Security Integrated Circuit (i.e. the TOE) and the Embedded Software and is evaluated as composite target of evaluation in the sense of the Supporting Document
Test Features	All features and functions (implemented by the IC Dedicated Test Software and/or hardware) which are designed to be used before TOE Delivery only and delivered as part of the TOE.
TOE Delivery	The period when the TOE is delivered which is either (i) after Phase 3 (or before Phase 4) if the TOE is delivered in form of wafers or sawn wafers (dice) or (ii) after Phase 4 (or before Phase 5) if the TOE is delivered in form of packaged products.
TOE Manufacturer	The TOE Manufacturer must ensure that all requirements for the TOE and its development and production environment are fulfilled.
	The TOE Manufacturer has the following roles: (i) IC Developer (Phase 2) and (ii) IC Manufacturer (Phase 3). If the TOE is delivered after Phase 4 in form of packaged products, he has the role of the (iii) IC Packaging Manufacturer (Phase 4) in addition.
TSF data	Data created by and for the TOE that might affect the operation of the TOE. This includes information about the TOE's configuration, if any is coded in non-volatile non-programmable memories (ROM), in specific circuitry, in non-volatile programmable memories (for instance E^2PROM) or a combination thereof.
User Data	All data managed by the Smartcard Embedded Software in the application context. User data comprise all data in the final Smartcard IC except the TSF data.



8.2 Literature

[1]

Common Criteria for Information Technology Security Evaluation, Part 1: Introduction and General Model; Version 3.1, Revision 4, September 2012

[2]

Common Criteria for Information Technology Security Evaluation, Part 2: Security Functional Requirements; Version 3.1, Revision 4, September 2012

[3]

Common Criteria for Information Technology Security Evaluation, Part 3: Security Assurance Requirements; Version 3.1, Revision 4, September 2012

[4]

Common Methodology for Information Technology Security Evaluation (CEM), Part 2: Evaluation Methodology; Version 3.1, Revision 4, September 2012

[5]

Supporting Document, Mandatory Technical Document: Application of Attack Potential to Smartcards, March 2009, Version 2.7

[6]

Supporting Document: Composite product evaluation for Smart Cards and similar devices, CCDB-2007-09-001, Sept. 2007

[7]

Federal Information Processing Standards Publication 197, ADVANCED ENCRYPTION STANDARD (AES), U.S. DEPARTMENT OF COMMERCE/National Institute of Standards and Technology, November 26, 2001

[8]

NIST SP 800-67, Recommendation for the Triple Data Encryption Algorithm (TDEA) Block Cipher, revised January 2012, National Institute of Standards and Technology

[9]

IST SP 800-38A Recommendation for Block Cipher Modes of Operation, 2001, with Addendum Recommendation for Block Cipher Modes of Operation: Three Variants of Ciphertext Stealing for CBC Mode, October 2010

[10]

Federal Information Processing Standards Publication 180-4 SECURE HASH STANDARD U.S. DEPARTMENT OF COMMERCE/National Institute of Standards and Technology, 2011 February, 11

[11]

Federal Information Processing Standards Publication 186-4 Digital Signature Standard (DSS). DEPARTMENT OF COMMERCE/National Institute of Standards and Technology, 2013 July.

[12]

RSL Laboratories, RSA Cryptography Standard, PKCS#1 v2.2, October 27, 2012

[13]

Information technology – Security techniques – Key management – Part 3: Mechanisms using asymmetric techniques, ISO/IEC 11770-3:2008

[PP]

Security IC Platform Protection Profile with Augmentation Packages, BSI-CC-PP-0084-2014, V1.0

[AIS31]

AIS31: Functionality classes for random number generators, Version 2.0, 18. September 2011

[AUG]

Smartcard Integrated Circuit Augmentations Version 1.0, March 2002, registered under the German Certification Scheme BSI-AUG-2002



8.3 List of Abbreviations

CC	Common Criteria.
EAL	Evaluation Assurance Level.
IC	Integrated circuit.
IT	Information Technology.
PP	Protection Profile.
ST	Security Target.
TOE	Target of Evaluation.
TSC	TSF Scope of Control.
TSF	TOE Security Functionality.



Headqu	arters
--------	--------

INSIDE Secure

Product Contact

Web Site www.insidesecure.com Technical Support @insidefr.com Sales Contact sales_web@insidefr.com

Arteparc Bachasson, Bat A Rue de la carrier de Bachasson CS70025 13590 Meyreuil France Tel: +33 (0)4-42-39-63-00 Fax: +33 (0)4-42-39-63-19

Disclaimer: All products are sold subject to Inside Secure Terms & Conditions of Sale and the provisions of any agreements made between Inside Secure and the Customer. In ordering a product covered by this document the Customer agrees to be bound by those Terms & Conditions and agreements and nothing contained in this document constitutes or forms part of a contract (with the exception of the contents of this Notice). A copy of Inside Secure's Terms & Conditions of Sale is available on request. Export of any Inside Secure product outside of the EU may require an export Licence.

The information in this document is provided in connection with Inside Secure products. No license, express or implied, by estoppel or otherwise, to any intellectual property right is granted by this document or in connection with the sale of Inside Secure products. EXCEPT AS SET FORTH IN INSIDE SECURE'S TERMS AND CONDITIONS OF SALE, INSIDE SECURE OR ITS SUPPLIERS OR LICENSORS ASSUME NO LIABILITY WHATSOEVER AND DISCLAIMS ANY EXPRESS, IMPLIED OR STATUTORY WARRANTY RELATING TO ITS PRODUCTS INCLUDING, BUT NOT LIMITED TO, THE IMPLIED WARRANTY OF MERCHANTABILITY, SATISFACTORY QUALITY, FITNESS FOR A PARTICULAR PURPOSE, OR NON-INFRINGEMENT. IN NO EVENT SHALL INSIDE SECURE BE LIABLE FOR ANY DIRECT, INDIRECT, CONSEQUENTIAL, PUNITIVE, EXEMPLARY, SPECIAL OR INCIDENTAL DAMAGES (INCLUDING, WITHOUT LIMITATION, DAMAGES FOR LOSS OF PROFITS, LOSS OF REVENUE, BUSINESS INTERRUPTION, LOSS OF GOODWILL, OR LOSS OF INFORMATION OR DATA) NOTWITHSTANDING THE THEORY OF LIABILITY UNDER WHICH SAID DAMAGES ARE SOUGHT, INCLUDING BUT NOT LIMITED TO CONTRACT, TORT (INCLUDING NEGLIGENCE), PRODUCTS LIABILITY, STRICT LIABILITY, STATUTORY LIABILITY OR OTHERWISE, EVEN IF INSIDE SECURE HAS BEEN ADVISED OF THE POSSIBILITY OF SUCH DAMAGES. Inside Secure makes no representations on warranties with respect to the accuracy or completeness of the contents of this document and reserves the right to make changes to specifications and product descriptions at any time without notice. Inside Secure does not make any commitment to update the information being relied upon by the customer is current. Inside Secure products are not intended, authorized, or warranted for use as critical components in life support devices, systems or applications, are devices, systems or applications that (a) are intended for surgical implant to the body or (b) support or sustain life, and which defect or failure to perform can be reasonably expected to result in an injury to the user. A critical component is any component of a support devices, system or application which failure to

The security of any system in which the product is used will depend on the system's security as a whole. Where security or cryptography features are mentioned in this document this refers to features which are intended to increase the security of the product under normal use and in normal circumstances.

© Inside Secure 2013. All Rights Reserved. Inside Secure ®, Inside Secure logo and combinations thereof, and others are registered trademarks or tradenames of Inside Secure or its subsidiaries. Other terms and product names may be trademarks of others.

The products identified and/or described herein may be protected by one or more of the patents and/or patent applications listed in related datasheets, such document being available on request under specific conditions. Additional patents or patent applications may also apply depending on geographic regions.

