

# MultiAppV4: JCS with PACE Security Target (Lite) Public Version

## **UPDATES**

| Rel  | Date        | Author  | Modification   |
|------|-------------|---------|--|
| 1.0p | 01 Aug 2017 | Gemalto | ST Lite version is extracted from evaluated Security Target (V1.0) |



## CONTENT

| 1 | SECURITY TARGET INTRODUCTION  | 6        |
|---|---|----------|
|   | 1.1 Security Target Reference   | <i>.</i> |
|   | 1.2 TOE REFERENCE   |          |
|   | 1.3 SECURITY TARGET OVERVIEW  |          |
|   | 1.4 References  |          |
|   | 1.4.1 External References   |          |
|   | 1.4.2 Internal References [IR]  | 10       |
|   | 1.5 ACRONYMS AND GLOSSARY   | 11       |
| 2 | TOE OVERVIEW  | 12       |
|   | 2.1 TOE TYPE  | 12       |
|   | 2.2 PRODUCT ARCHITECTURE  |          |
|   | 2.3 TOE BOUNDARIES  |          |
|   | 2.4 TOE DESCRIPTION   |          |
|   | 2.4.1 Architecture  | 14       |
|   | 2.4.2 Modularity optionality concept                                      | 16       |
|   | 2.4.3 Architecture: design view by features                               |          |
|   | 2.5 Life-cycle  |          |
|   | 2.5.1 Product Life-cycle  |          |
|   | 2.5.1.1 Actors  |          |
|   | 2.5.1.2 Life cycle description  |          |
|   | 2.5.2 TOE Life-cycle  |          |
|   | 2.6 TOE INTENDED USAGE  |          |
|   | 2.6.1 Personalization Phase   |          |
|   | 2.6.2 Usage Phase   |          |
|   | 2.7 Non-TOE hardware/software/firmware required by the TOE                |          |
| 3 |   |          |
|   | 3.1 CC CONFORMANCE CLAIM  | 2/       |
|   | 3.2 PP CLAIM  |          |
|   | 3.3 PACKAGE CLAIM   |          |
|   | 3.4 CONFORMANCE STATEMENT   |          |
| 4 |   |          |
| - |   |          |
|   | 4.1 CONFIDENTIALITY   |          |
|   | 4.2 INTEGRITY   |          |
|   | 4.3 UNAUTHORIZED EXECUTIONS   |          |
|   | 4.4.1 CAP file Verification   |          |
|   | 4.4.2 Integrity and Authentication  |          |
|   | 4.4.3 Linking and Verification  |          |
|   | 4.5 CARD MANAGEMENT   |          |
|   | 4.6 Services  |          |
| 5 | SECURITY PROBLEM DEFINITION   |          |
|   |   |          |
|   | 5.1 ASSETS FOR JCS  |          |
|   | 5.1.1 User data   |          |
|   | 5.1.2 1SF data  |          |
|   | 5.2.1 Primary assets or user data   |          |
|   | 5.2.2 Secondary assets and TSF data                                       |          |
|   | 5.2.3 Subjects and external entities                                      |          |
|   | 5.3 THREATS FROM JAVA CARD SYSTEM PROTECTION PROFILE – OPEN CONFIGURATION |          |
|   | 5.3.1 Confidentiality   |          |
|   |   |          |

Page: 2 / 107

Rev: 1.0p

ST



|   | 5.2.2              |  | 2.5 |
|---|--------------------|--|-----|
|   | 5.3.2              | Integrity  |     |
|   | 5.3.3<br>5.3.4     | Identity usurpation Unauthorized execution   |     |
|   | 5.3.4<br>5.3.5     | Denial of Service  |     |
|   | 5.3.6              | Card management  |     |
|   | 5.3.7              | Services   |     |
|   | 5.3.8              | Miscellaneous  |     |
|   |                    | EATS ASSOCIATED TO PACE MODULE   |     |
|   |                    | GANIZATIONAL SECURITY POLICIES   |     |
|   | 5.5.1              | OSP From Java Card System Protection Profile – Open Configuration                              |     |
|   | 5.5.2              | TOE additional OSP   |     |
|   | 5.5.3              | OSP associated to PACE Module  |     |
|   |                    | UMPTIONS   |     |
|   | 5.6.1              | Assumptions from Java Card System Protection Profile – Open Configuration                      |     |
|   | 5.6.2              | Assumptions associated to PACE Module  |     |
|   |                    | PATIBILITY BETWEEN SECURITY ENVIRONMENTS OF [ST-JCS] AND [ST-IC]                               |     |
|   | 5.7.1              | Compatibility between threats of [ST-JCS] and [ST-IC]  |     |
|   | 5.7.2              | Compatibility between OSP of [ST-JCS] and [ST-IC]  |     |
|   | 5.7.3              | Compatibility between assumptions of [ST-JCS] and [ST-IC]                                      |     |
|   |                    | MPATIBILITY BETWEEN SECURITY ENVIRONMENTS OF PACE MODULE AND [ST-IC]                           |     |
|   | 5.8.1              | Compatibility between threats of PACE module and [ST-IC]                                       |     |
|   | 5.8.2              | Compatibility between OSP of PACE module and [ST-IC]   |     |
|   | 5.8.3              | Compatibility between Assumptions of PACE module and [ST-IC]                                   |     |
| 6 | SECURI             | TY OBJECTIVES  |     |
|   |                    |  |     |
|   | 6.1 SEC 6.1.1      | URITY OBJECTIVES FOR THE TOE   |     |
|   | 0.1.1<br>6.1.1.1   | Security objectives for the TOE from Java Card System Protection Profile – Open Configuration  |     |
|   | 6.1.1.2            | Execution  |     |
|   | 6.1.1.3            | Services   |     |
|   | 6.1.1.4            | Object deletion  |     |
|   | 6.1.1.5            | Applet management  |     |
|   | 6.1.1.6            | SCP  | 45  |
|   | 6.1.1.7            | CMGR   |     |
|   | 6.1.2              | Security Objectives for the TOE from PACE Module   |     |
|   | 6.1.3              | Additional Objectives  |     |
|   |                    | URITY OBJECTIVES FOR THE OPERATIONAL ENVIRONMENT   |     |
|   | 6.2.1              | Security Objectives for the Operational Environment from Java Card System Protection Profile – |     |
|   | Configur           | ation  | 50  |
|   |                    | Security Objectives for the Operational Environment from PACE Module                           |     |
|   |                    | URITY OBJECTIVES RATIONALE   |     |
| _ |                    | objectives rationale is not provided in version LITE.  |     |
| 7 | EXTEN              | DED COMPONENTS DEFINITION  | 52  |
|   | 7.1 Ext            | ENDED COMPONENTS DEFINITION FROM PP_JCS  | 52  |
|   | 7.1.1              | Definition of the Family FCS_RND   | 52  |
|   |                    | ENDED COMPONENTS DEFINITION FROM PACE MODULE   | 52  |
|   | 7.2.1              | Definition of the Family FMT_LIM   |     |
|   | 7.2.2              | Definition of the Family FPT_EMS   |     |
| 8 |                    | TY REQUIREMENTS  |     |
|   |                    |  |     |
|   |                    | URITY FUNCTIONAL REQUIREMENTS  |     |
|   | 8.1.1              | Security Functional Requirements from PP Java Card System – Open configuration                 |     |
|   | 8.1.1.1            | CoreG_LC Security Functional Requirements  |     |
|   | 8.1.1.2<br>8.1.1.3 | INSTG Security Functional Requirements   |     |
|   | 8.1.1.4            | ODELG Security Functional Requirements.  |     |
|   | 8.1.1.5            | CarG Security Functional Requirements.   |     |
|   | 8.1.1.6            | SCPG Security Functional Requirements  |     |
|   |                    |  |     |

Rev: 1.0p

Page: 3 / 107



| 8.1.1.7 CMGR Group Security Functional Requirements   |     |
|---|-----|
| 8.1.1.8 ASFR Group Security Functional Requirements   |     |
| Class FCS Cryptographic Support   |     |
| Class FIA Identification and Authentication   |     |
| Class FDP User Data Protection  |     |
| Class FTP Trusted Path/Channels   |     |
| Class FMT Security Management   |     |
| Class FPT Protection of the Security Functions  |     |
| 8.2 SECURITY ASSURANCE REQUIREMENTS   |     |
| 8.3 SECURITY REQUIREMENTS RATIONALE   |     |
| The Security Requirements rationale is not provided in version LITE   | 95  |
| 9 TOE SUMMARY SPECIFICATION   |     |
| 9.1 TOE SECURITY FUNCTIONS  | 0.6 |
| 9.1.1 SF provided by MultiApp v4 platform   |     |
| 9.1.1. SF.FW: Firewall  |     |
| 9.1.1.2 SF.API: Application Programming Interface   |     |
| 9.1.1.3 SF.CSM: Card Security Management  |     |
| 9.1.1.4 SF.AID: AID Management  |     |
| 9.1.1.5 SF.INST: Installer  |     |
| 9.1.1.6 SF.ADEL: Applet Deletion  |     |
| 9.1.1.7 SF.ODEL: Object Deletion  |     |
| 9.1.1.8 SF.CAR: Secure Carrier  |     |
| 9.1.1.10 SF.CMG: Card Manager   |     |
| 9.1.1.11 SF.API: Specific API   |     |
| 9.1.1.12 SF.RND: RNG  |     |
| 9.1.2 SF provided by MultiApp v4 PACE Module  |     |
| 9.1.3 TSFs provided by the SLE78 (M7892)  |     |
| 9.2 ASSURANCE MEASURES  |     |
| 10 RATIONALES   | 107 |
| The Security Requirements rationale is not provided in version LITE   | 107 |
| The Seed by Requirements runorune to her provided to recision 2222 minutes  | 10/ |
| FIGURES   |     |
| FIGURES   | 12  |
| Figure 1: MultiApp V4 smartcard architecture  |     |
|   |     |
|   |     |
| Figure 3: MultiApp V4 Java Card platform architecture   | 14  |
| Figure 3: MultiApp V4 Java Card platform architecture Figure 4: Flash Modularity towers concept Figure 5: MultiApp design by features   |     |
| Figure 3: MultiApp V4 Java Card platform architecture  Figure 4: Flash Modularity towers concept  Figure 5: MultiApp design by features  Figure 6: Life cycle description   |     |
| Figure 3: MultiApp V4 Java Card platform architecture  Figure 4: Flash Modularity towers concept  Figure 5: MultiApp design by features  Figure 6: Life cycle description  Figure 7: JCS (TOE) Life Cycle within Product Life Cycle   |     |
| Figure 3: MultiApp V4 Java Card platform architecture  Figure 4: Flash Modularity towers concept  Figure 5: MultiApp design by features  Figure 6: Life cycle description   |     |
| Figure 3: MultiApp V4 Java Card platform architecture  Figure 4: Flash Modularity towers concept  Figure 5: MultiApp design by features  Figure 6: Life cycle description  Figure 7: JCS (TOE) Life Cycle within Product Life Cycle   |     |
| Figure 3: MultiApp V4 Java Card platform architecture  Figure 4: Flash Modularity towers concept  Figure 5: MultiApp design by features  Figure 6: Life cycle description  Figure 7: JCS (TOE) Life Cycle within Product Life Cycle   |     |
| Figure 3: MultiApp V4 Java Card platform architecture Figure 4: Flash Modularity towers concept Figure 5: MultiApp design by features Figure 6: Life cycle description Figure 7: JCS (TOE) Life Cycle within Product Life Cycle Figure 8: GP Life Cycle.  |     |
| Figure 3: MultiApp V4 Java Card platform architecture Figure 4: Flash Modularity towers concept Figure 5: MultiApp design by features Figure 6: Life cycle description Figure 7: JCS (TOE) Life Cycle within Product Life Cycle Figure 8: GP Life Cycle.  TABLES  |     |
| Figure 3: MultiApp V4 Java Card platform architecture Figure 4: Flash Modularity towers concept Figure 5: MultiApp design by features Figure 6: Life cycle description Figure 7: JCS (TOE) Life Cycle within Product Life Cycle Figure 8: GP Life Cycle  TABLES  Table 1: MAV 4.0 Features configuration  |     |
| Figure 3: MultiApp V4 Java Card platform architecture Figure 4: Flash Modularity towers concept Figure 5: MultiApp design by features Figure 6: Life cycle description Figure 7: JCS (TOE) Life Cycle within Product Life Cycle Figure 8: GP Life Cycle.  TABLES  |     |
| Figure 3: MultiApp V4 Java Card platform architecture Figure 4: Flash Modularity towers concept Figure 5: MultiApp design by features Figure 6: Life cycle description Figure 7: JCS (TOE) Life Cycle within Product Life Cycle Figure 8: GP Life Cycle  TABLES  Table 1: MAV 4.0 Features configuration Table 2: Identification of the actors  |     |
| Figure 3: MultiApp V4 Java Card platform architecture Figure 4: Flash Modularity towers concept Figure 5: MultiApp design by features Figure 6: Life cycle description Figure 7: JCS (TOE) Life Cycle within Product Life Cycle Figure 8: GP Life Cycle  TABLES  Table 1: MAV 4.0 Features configuration Table 2: Identification of the actors Table 3 TOE Operations Table 4: Primary Assets Table 5: Secondary Assets   |     |
| Figure 3: MultiApp V4 Java Card platform architecture Figure 4: Flash Modularity towers concept Figure 5: MultiApp design by features Figure 6: Life cycle description Figure 7: JCS (TOE) Life Cycle within Product Life Cycle Figure 8: GP Life Cycle  TABLES  Table 1: MAV 4.0 Features configuration Table 2: Identification of the actors Table 3 TOE Operations Table 4: Primary Assets Table 5: Secondary Assets Table 6: Subjects and External Entities   |     |
| Figure 3: MultiApp V4 Java Card platform architecture Figure 4: Flash Modularity towers concept Figure 5: MultiApp design by features Figure 6: Life cycle description Figure 7: JCS (TOE) Life Cycle within Product Life Cycle Figure 8: GP Life Cycle Figure 8: GP Life Cycle  Table 1: MAV 4.0 Features configuration Table 2: Identification of the actors Table 3 TOE Operations Table 4: Primary Assets Table 5: Secondary Assets Table 6: Subjects and External Entities Table 7: FCS_CKM.1/DH_PACE refinements  |     |
| Figure 3: MultiApp V4 Java Card platform architecture Figure 4: Flash Modularity towers concept Figure 5: MultiApp design by features Figure 6: Life cycle description Figure 7: JCS (TOE) Life Cycle within Product Life Cycle Figure 8: GP Life Cycle Figure 8: GP Life Cycle  TABLES  Table 1: MAV 4.0 Features configuration Table 2: Identification of the actors Table 3 TOE Operations Table 4: Primary Assets Table 4: Primary Assets Table 5: Secondary Assets Table 6: Subjects and External Entities Table 7: FCS_CKM.1/DH_PACE refinements Table 8: FCS_CKM.1/PERSO refinement  |     |
| Figure 3: MultiApp V4 Java Card platform architecture Figure 4: Flash Modularity towers concept Figure 5: MultiApp design by features Figure 6: Life cycle description Figure 7: JCS (TOE) Life Cycle within Product Life Cycle Figure 8: GP Life Cycle Figure 8: GP Life Cycle  Table 1: MAV 4.0 Features configuration Table 2: Identification of the actors Table 3 TOE Operations Table 4: Primary Assets Table 4: Primary Assets Table 5: Secondary Assets Table 6: Subjects and External Entities Table 7: FCS_CKM.1/DH_PACE refinements Table 8: FCS_CKM.1/PERSO refinement Table 9: FCS_COP.1/PACE_ENC Refinements  |     |
| Figure 3: MultiApp V4 Java Card platform architecture Figure 4: Flash Modularity towers concept Figure 5: MultiApp design by features Figure 6: Life cycle description Figure 7: JCS (TOE) Life Cycle within Product Life Cycle Figure 8: GP Life Cycle Figure 8: GP Life Cycle  Table 1: MAV 4.0 Features configuration Table 2: Identification of the actors Table 3 TOE Operations Table 4: Primary Assets Table 4: Primary Assets Table 5: Secondary Assets Table 6: Subjects and External Entities Table 7: FCS_CKM.1/DH_PACE refinements Table 8: FCS_CKM.1/PERSO refinement Table 9: FCS_COP.1/PACE_ENC Refinements Table 10: FCS_COP.1/PACE_MAC refinements |     |
| Figure 3: MultiApp V4 Java Card platform architecture Figure 4: Flash Modularity towers concept Figure 5: MultiApp design by features Figure 6: Life cycle description Figure 7: JCS (TOE) Life Cycle within Product Life Cycle Figure 8: GP Life Cycle Figure 8: GP Life Cycle  Table 1: MAV 4.0 Features configuration Table 2: Identification of the actors Table 3 TOE Operations Table 4: Primary Assets Table 4: Primary Assets Table 5: Secondary Assets Table 6: Subjects and External Entities Table 7: FCS_CKM.1/DH_PACE refinements Table 8: FCS_CKM.1/PERSO refinement Table 9: FCS_COP.1/PACE_ENC Refinements  |     |

Rev: 1.0p

Page: 4 / 107



| Table 13: FIA_AFL.1/PERSO refinements                              | 86  |
|--|-----|
| Table 14: FIA_AFL.1/PACE refinements                               |     |
| Table 15: FPT TST refinements                                      |     |
| Table 16: Security Functions provided by the MultiApp V4 with PACE |     |
| Table 17: Security Functions provided by the Infineon M7892 chip   |     |
| Table 18: Assurance Measures                                       | 107 |



# 1 SECURITY TARGET INTRODUCTION

## 1.1 SECURITY TARGET REFERENCE

| Title :                           | MultiApp V4 JCS with PACE Security Target (LITE)                   |
|-----------------------------------|--|
| Version :                         | 1.0p   |
| ST Reference :                    | D1368111_EXT   |
| Origin :                          | Gemalto  |
| IT Security Evaluation scheme :   | Serma Technologies   |
| IT Security Certification scheme: | Agence Nationale de la Sécurité des Systèmes d'Information (ANSSI) |

This document named MultiAppV4: JCS with PACE Security Target (LITE) is a public version extracted from evaluated version MultiAppV4: JCS with PACE Security Target.

#### 1.2 TOE REFERENCE

| Product Name :         | MultiApp V4          |
|------------------------|----------------------|
| Security Controllers : | M7892                |
| TOE Name :             | MultiApp v4 Platform |
| TOE Version :          | 4.0                  |
| TOE documentation :    | Guidance [AGD]       |

The TOE identification is provided by the Tag identity and CPLC data. These data are available by executing a dedicated command. Information and values to identified TOE are described chapter 1.5 of [AGD-OPE] document.

The tag identity provides information on the product and allow to identify each product configuration in term of features included or not in each specific product configuration.

Focus on the tag identity dedicated to module features.



| Optional features                   |   | Crypto features |   |    |      |   |   |   | Crypto features |   |   |     |     |   |   |   |        | Other features |   |   |   |   |   |   |   |        | Other features |   |   |   |   |   |  |
|-------------------------------------|---|-----------------|---|----|------|---|---|---|-----------------|---|---|-----|-----|---|---|---|--------|----------------|---|---|---|---|---|---|---|--------|----------------|---|---|---|---|---|--|
| / Field (extarct from identity tag) |   |                 |   | by | te / | 4 |   |   |                 |   | ŀ | oyt | e E | 3 |   |   | byte 1 |                |   |   |   |   |   |   |   | byte 2 |                |   |   |   |   |   |  |
| bit                                 | 1 | 2               | 3 | 4  | 5    | 6 | 7 | 8 | 1               | 2 | 3 | 4   | 5   | 6 | 7 | 8 | 1      | 2              | 3 | 4 | 5 | 6 | 7 | 8 | 1 | 2      | 3              | 4 | 5 | 6 | 7 | 8 |  |
| ECC                                 | Χ |                 |   |    |      |   |   |   |                 |   |   |     |     |   |   |   |        |                |   |   |   |   |   |   |   |        |                |   |   |   |   |   |  |
| RSA                                 |   |                 |   |    |      |   |   |   | Х               |   |   |     |     |   |   |   |        |                |   |   |   |   |   |   |   |        |                |   |   |   |   |   |  |
| RSA-DH                              |   |                 |   |    |      |   |   |   |                 |   |   | Х   |     |   |   |   |        |                |   |   |   |   |   |   |   |        |                |   |   |   |   |   |  |
| RSA-OBKG                            |   |                 |   |    |      |   |   |   |                 |   |   |     | Х   |   |   |   |        |                |   |   |   |   |   |   |   |        |                |   |   |   |   |   |  |
| RSA 4K                              |   |                 |   |    |      |   |   |   |                 |   |   |     |     |   | Х |   |        |                |   |   |   |   |   |   |   |        |                |   |   |   |   |   |  |
| PACE common                         |   |                 |   |    |      |   |   |   |                 |   |   |     |     |   |   |   | Х      |                |   |   |   |   |   |   |   |        |                |   |   |   |   |   |  |
| PACE DH                             |   |                 |   |    |      |   |   |   |                 |   |   |     |     |   |   |   |        | Х              |   |   |   |   |   |   |   |        |                |   |   |   |   |   |  |
| PACE ECC                            |   |                 |   |    |      |   |   |   |                 |   |   |     |     |   |   |   |        |                | Х |   |   |   |   |   |   |        |                |   |   |   |   |   |  |
| Linker                              |   |                 |   |    |      |   |   |   |                 |   |   |     |     |   |   |   |        |                |   | Χ |   |   |   |   |   |        |                |   |   |   |   |   |  |
| ISM                                 |   |                 |   |    |      |   |   |   |                 |   |   |     |     |   |   |   |        |                |   |   | Х |   |   |   |   |        |                |   |   |   |   |   |  |
| Etravel                             |   |                 |   |    |      |   |   |   |                 |   |   |     |     |   |   |   |        |                |   |   |   | Χ |   |   |   |        |                |   |   |   |   |   |  |
| EAC/GAP                             |   |                 |   |    |      |   |   |   |                 |   |   |     |     |   |   |   |        |                |   |   |   |   | Χ |   |   |        |                |   |   |   |   |   |  |
| Biometry                            |   |                 |   |    |      |   |   |   |                 |   |   |     |     |   |   |   |        |                |   |   |   |   | Х |   |   |        |                |   |   |   |   |   |  |

Table 1: MAV 4.0 Features configuration

Note: X with value 1 when the feature is available, X with value 0 when the feature is not available. Note: During platform evaluation, all features are activated. For a given configuration, only activated features are considered for definition of the TSF scope. As example, for TOE with PACE, at least PACE features are activated.

The TOE and the product differ, as further explained in Architecture of the product:

- The TOE is the JCS open platform of the MultiApp V4 product with PACE secure channel,
- The MultiApp V4 product also includes applets.

## 1.3 SECURITY TARGET OVERVIEW

The main objectives of this ST are:

- To introduce TOE and the JCS Platform with PACE secure channel.
- To define the scope of the TOE and its security features with PACE secure channel,
- To describe the security environment of the TOE, including the assets to be protected and the threats to be countered by the TOE and its environment during the product development, production and usage.
- To describe the security objectives of the TOE and its environment supporting in terms of integrity and confidentiality of application data and programs and of protection of the TOE.
- To specify the security requirements which includes the TOE security functional requirements, the TOE assurance requirements and TOE security functions.

The current Security Target is based on [ST\_JCS] completed with addition of items for PACE module from [ST\_MIN]. For an easy reading and evaluation dedicated paragraphs (§5.2, §5.4, §5.5.3, §5.6.2, §5.8, §6.1.2, §6.2.2, §6.3.2, §7.2, §8.1.2, §8.3.2, §8.3.4, §8.3.8, §9.1.2, §10.1.2) have been added to separate features relative to [ST\_JCS] and those dedicated to Pace Module.



## 1.4 REFERENCES

## 1.4.1 External References

| [CC]          | Common Criteria references  |
|---------------|---|
| [CC-1]        | Common Criteria for Information Technology Security Evaluation  |
|               | Part 1: Introduction and general model,   |
|               | CCMB-2009-07-001, version 3.1 rev 4, September 2012   |
| [CC-2]        | Common Criteria for Information Technology Security Evaluation  |
|               | Part 2: Security functional components,   |
|               | CCMB-2009-07-002, version 3.1 rev 4, September 2012   |
| [CC-3]        | Common Criteria for Information Technology Security Evaluation  |
|               | Part 3: Security assurance components,  |
| [CEM]         | CCMB-2009-07-003, version 3.1 rev 4 September 2012  |
| [CEM]         | Common Methodology for Information Technology Security Evaluation Methodology CCMB-2009-07-004, version 3.1 rev 4 September 2012                                    |
| [PP]          | Protection profiles   |
| [PP-IC-0084]  | Security IC Platform Protection Profile with augmentation Packages— BSI-CC-PP-0084-   |
| [1 1 10 000+] | 2014  |
| [PP-JCS-Open] | Java Card System Protection Profile – Open Configuration  |
|               | ANSSI-PP-2010/03-M01, Version 3.0, May 2012   |
| [RGS-B1]      | Référentiel Général de sécurité version 2, Annexe B1 Mécanismes cryptographiques,   |
|               | règles et recommandations concernant le choix et le dimensionnement des mécanismes  |
|               | cryptographiques; version 2.0.3 du 21 février 2014  |
| [AIS31]       | A proposal for: Functionality classes for random number generators,   |
| rpp p. 051    | Version 2.0 Sept 2011   |
| [PP_PACE]     | Protection Profile, Machine Readable Travel Document using Standard Inspection Procedure with PACE, version 1.01, 22 July 2014. Certified and maintained by the BSI |
|               | (Bundesamt für Sicherheit in der Informationstechnik) under the reference BSI-CC-PP-  |
|               | 0068-V2-2011-MA-01.   |
| [PP_EAC2]     | "Protection Profile, Machine Readable Travel Document with "ICAO Application",  |
|               | Extended Access Control with PACE (EAC PP). Certified and maintained by the BSI   |
|               | (Bundesamt für Sicherheit in der Informationstechnik) under the reference BSI-CC-PP-  |
| IDD DAGI      | 0056-V2-2012.  "Protection Profile, Machine Readable Travel Document with "ICAO Application", Basic   |
| [PP_BAC]      | Access Control, version 1.10, 25 March 2009. Certified and maintained by the BSI  |
|               | (Bundesamt für Sicherheit in der Informationstechnik) under the reference BSI-PP-   |
|               | 0055-2009.  |
| [ICAO]        | ICAO References   |
| [ICAO-TR-SAC] | International Civil Aviation Organization, ICAO MACHINE READABLE TRAVEL   |
|               | DOCUMENTS, TECHNICAL REPORT, Supplemental Access Control for Machine  |
|               | Readable Travel Documents, Version 1.00, November 2010  |
| [TR-ECC]      | Elliptic Curve Cryptography according to ISO 15946, Technical Guideline, TR-ECC, BSI, 2006  |
| [TR-EAC]      | Technical Guideline – TR-03110-1, Advanced Security Mechanisms for Machine  |
|               | Readable Travel Documents –Part 1 – eMRTDs with BAC/PACEv2 and EACv1,   |
|               | Version 2.10, 20.03.2012  |
| [PKI]         | MRTD Technical Report, PKI for Machine Readable Travel Documents Offering ICC   |
|               | Read-Only Access, International Civil Aviation Organization,  |
|               | Version 1.1, October 01 2004  |
|               |   |



| [IFX]   | Infineon References  |  |  |  |  |  |  |  |
|---|--|--|--|--|--|--|--|--|
| [ST-IC]   | [ST-IC-M7892]  |  |  |  |  |  |  |  |
| [ST-IC-M7892]   | Security Target Common Criteria EAL6 augmented / EAL6+ M7892 Design Steps D11 and G12 Revision 1.7 as of 2016-11-16  |  |  |  |  |  |  |  |
| [CR-IC]   | [CR-IC-M7892]  |  |  |  |  |  |  |  |
| [CR-IC-M7892] Certification Report, M7892 D11 & G12 BSI-DSZ-CC-0891-V2-2016 |  |  |  |  |  |  |  |  |
| [NIST]  | NIST references  |  |  |  |  |  |  |  |
| [FIPS180-2]   | Federal Information Processing Standards Publication 180-2 SECURE HASH STANDARD (+Change Notice to include SHA-224), U.S. DEPARTMENT OF COMMERCE/National Institute of Standards and Technology, 2002 August 1 |  |  |  |  |  |  |  |
| [FIPS197]   | Federal Information Processing Standards Publication 197 ADVANCED ENCRYPTION STANDARD (AES), 2001 November 26  |  |  |  |  |  |  |  |
| [SP800-67]  | NIST Special Publication 800-67 - Recommendation for the Triple Data Encryption Algorithm (TDEA) Block Cipher – version 1 – May 2004   |  |  |  |  |  |  |  |
| [ISO]   | ISO references   |  |  |  |  |  |  |  |
| [ISO15946-1]  | ISO/IEC 15946: Information technology – Security techniques – Cryptographic techniques based on elliptic curves – Part 1: General, 2002  |  |  |  |  |  |  |  |
| [ISO15946-2]  | ISO/IEC 15946: Information technology – Security techniques – Cryptographic techniques based on elliptic curves – Part 2: Digital Signatures, 2002   |  |  |  |  |  |  |  |
| [ISO15946-3]  | ISO/IEC 15946: Information technology – Security techniques – Cryptographic techniques based on elliptic curves – Part 3: Key establishment, 2002  |  |  |  |  |  |  |  |
| [ISO7816]   | ISO 7816, Identification cards – Integrated circuit(s) cards with contacts, Part 4: Organization, security and commands for interchange, FDIS2004  |  |  |  |  |  |  |  |
| [ISO9796-2]   | ISO/IEC 9796: Information technology – Security techniques – Digital Signature Schemes giving message recovery – Part 2: Integer factorisation based mechanisms, 2002  |  |  |  |  |  |  |  |
| [ISO9797-1]   | ISO/IEC 9797: Information technology – Security techniques – Message Authentication Codes (MACs) – Part 1: Mechanisms using a block cipher, 1999   |  |  |  |  |  |  |  |
| [IEEE]  | IEEE references  |  |  |  |  |  |  |  |
| [IEEE-P1363]  | Standard Specifications for Public Key Cryptography, Institute of Electrical and Electronic Engineers, 2000: IEEE 1363   |  |  |  |  |  |  |  |
| [RSA]   | RSA Data Security Inc. references  |  |  |  |  |  |  |  |
| [PKCS#3]  | PKCS #3: Diffie-Hellman Key-Agreement Standard,  |  |  |  |  |  |  |  |
|   | An RSA Laboratories Technical Note,  |  |  |  |  |  |  |  |
|   | Version 1.4, Revised November 1, 1993  |  |  |  |  |  |  |  |
| [GP]  | Global Platform references   |  |  |  |  |  |  |  |
| [GP221]   | GlobalPlatform Card Technology Secure Channel Protocol 03 Card Specification v 2.2 – Amendment D Version 1.0, Public Release April 2009  |  |  |  |  |  |  |  |
| [GP221Amend D]  | Global Platform Specification 2.2 Amendment D – SCP03 v1.1.1   |  |  |  |  |  |  |  |
| [GP221Amend E]  | Global Platform Specification 2.2 Amendment E – Security Upgrade v1.0.1  |  |  |  |  |  |  |  |
| [GP221 MpGd]  | Global Platform Mapping guidelines v1.0.1  |  |  |  |  |  |  |  |
| [GP221 Id Config]   | Global Platform – ID Configuration v1.0.   |  |  |  |  |  |  |  |
| [GP221 Com]   | Global Platform – Common Configuration v1.0.   |  |  |  |  |  |  |  |
| [Others]  | Others specification references  |  |  |  |  |  |  |  |
| [TR03110]   | eIDAS Token Specification TR 03110 Version 2.20 (ANSSI/BSI technical specifications)   |  |  |  |  |  |  |  |
| [TRSIGN]  | Technical report : Signature creation and administration for eIDAS token: Part 1: Functional Specification (ANSSI/BSI technical specifications)  |  |  |  |  |  |  |  |



| [JCS]      | Javacard references   |
|------------|---|
| [JAVASPEC] | The Java Language Specification. Third Edition, May 2005. Gosling, Joy, Steele and Bracha. ISBN 0-321-24678-0.              |
| [JVM]      | The Java Virtual Machine Specification. Lindholm, Yellin. ISBN 0-201-43294-3.   |
| [JCBV]     | Java Card Platform, version 2.2 Off-Card Verifier. June 2002. White paper. Published by Sun Microsystems, Inc.              |
| [JCRE222]  | Java Card 2.2.2 Runtime Environment (JCRE) Specification – 15 March 2006 - Published by Sun Microsystems, Inc.              |
| [JCVM222]  | Java Card 2.2.2 Virtual Machine (JCVM) Specification – 15 March 2006 - Published by Sun Microsystems, Inc.                  |
| [JCAPI222] | Java Card 2.2.2 Application Programming Interface - March 2006 - Published by Sun Microsystems, Inc.                        |
| [JCRE304]  | Java Card 3.0.4 Runtime Environment (JCRE) Specification, Classic Edition – September 2011 – Published by Oracle            |
| [JCVM304]  | Java Card 3.0.4 Virtual Machine (JDVM) Specification, Classic Edition—September 2011  — Published by Oracle                 |
| [JCAPI304] | Java Card 3.0.4 Application Programming Interface (API) Specification, Classic Edition—September 2011 – Published by Oracle |

# 1.4.2 Internal References [IR]

| [AGD]        | [AGD-PRE], [AGD-OPE], [AGD-USR], [AGD-VERIF], [AGD-GD-DEV]                    |
|--------------|---|
| [AGD-PRE]    | Preparation Guidance (D1390316)   |
| [AGD-OPE]    | Operational Guidance (D1390321)   |
| [AGD-USR]    | MultiApp ID Operating System Reference Manual (D1392687A)                     |
| [AGD-VERIF]  | Verification process of Gemalto applet (D1390670)                             |
|              | Verification process of Third Party non sensitive applet (D1390671)           |
| [AGD-GD-DEV] | Guidance for secure application development on Multiapp platforms, (D1390326) |
|              | Rules for applications on MultiApp certified product (D1390963_EXT)           |
| [ALC-DVS]    | Sufficiency Of Security Measures (D1402691_EXT)                               |
| [ST_JCS]     | MultiAppV4: JCS with PACE Security Target (D1368111_EXT V1.0)                 |
| [ST_MIN]     | MultiApp V4: eTravel EAC on SAC Security Target (D1384181 Version 1.1)        |

Rev: 1.0p

Page: 10 / 107



## 1.5 ACRONYMS AND GLOSSARY

| AES      | Advanced Encryption Standard                        |  |
|----------|---|--|
| APDU     | Application Protocol Data Unit                      |  |
| API      | Application Programming Interface                   |  |
| BIS-PACE | Basic Inspection System with PACE                   |  |
| CAD      | Card Acceptance Device                              |  |
| CAN      | Card Access Number                                  |  |
| CC       | Common Criteria                                     |  |
| CPU      | Central Processing Unit                             |  |
| DES      | Data Encryption Standard                            |  |
| EAL      | Evaluation Assurance Level                          |  |
| ECC      | Elliptic Curve Cryptography                         |  |
| EEPROM   | Electrically-Erasable Programmable Read-Only Memory |  |
| ES       | Embedded Software                                   |  |
| GAP      | General Authentication Procedure                    |  |
| GP       | Global Platform                                     |  |
| IC       | Integrated Circuit                                  |  |
| IT       | Information Technology                              |  |
| JCRE     | JavaCard Runtime Environment                        |  |
| JCS      | JavaCard System                                     |  |
| JCVM     | JavaCard Virtual Machine                            |  |
| MRZ      | Machine Readable Zone                               |  |
| NVM      | Non-Volatile Memory                                 |  |
| OP       | Open Platform                                       |  |
| PACE     | Password Authenticated Connection Establishment     |  |
| PCT      | PACE-authenticated terminal                         |  |
| PIN      | Personal Identification Number                      |  |
| PUK      | PIN Unblock Key                                     |  |
| PP       | Protection Profile                                  |  |
| RMI      | Remote Method Invocation                            |  |
| RNG      | Random Number Generator                             |  |
| ROM      | Read-Only Memory                                    |  |
| RSA      | Rivest Shamir Adleman                               |  |
| SAR      | Security Assurance Requirement                      |  |
| SC       | Smart Card  |  |
| SCP      | Secure Channel Protocol                             |  |
| SFP      | Security Function Policy                            |  |
| SFR      | Security Functional Requirement                     |  |
| SHA      | Secure Hash Algorithm                               |  |
| ST       | Security Target                                     |  |
| TOE      | Target Of Evaluation                                |  |
| TSF      | TOE Security Functionality                          |  |

Note: '\*' symbol has been added in some sentences of the following chapters. It highlights presence of associated application note to the term with '\*' further in the same paragraph.



## 2 TOE OVERVIEW

## 2.1 TOE TYPE

The Java Card technology combines a subset of the Java programming language with a runtime environment optimized for smart cards and similar small-memory embedded devices [JCVM304]. The Java Card platform is a smart card platform enabled with Java Card technology (also called a "Java card"). This technology allows for multiple applications to run on a single card and provides facilities for secure interoperability of applications. Applications for the Java Card platform ("Java Card applications") are called applets.

This TOE provides the security of an EAL5+ evaluated card with the flexibility of an open platform.

Additionally to the [[PP-JCS-Open], the TOE has a set of administrative commands for the management of the product during the product life. Therefore, it allows for the loading of applets before or after the issuance of the card. These applets MAY or MAY NOT be evaluated on this platform.

The applications using only certified applets will BE certified even if NOT-certified applets are loaded on the platform.

The applications using a NOT-certified applet will NOT BE certified.

The Issuer can forbid the loading of applets before or after the issuance of the card.

#### 2.2 PRODUCT ARCHITECTURE

The TOE is part of the *MultiApp V4* smartcard product. This smartcard contains the software dedicated to the operation of:

- ➤ The MultiApp V4 Platform, which supports the execution of the personalized applets and provides the smartcard administration services. It is conformant to Java Card 3.0.4 and GP 2.2 standards [GP221]. (id configuration [GP221 Id Config] or GP configuration [GP221 Com])
- ➤ The identity applets: IAS V4.4, eTravel 2.2, Pure 3.0.3, Plug&Play, BioPin Management, MPCOS, OATH, e-ID, e-Sign (These applications could be removed based on the customer needs).
- The items implementing PACE secure channel and associated tool for personalization (GDP).
- Additionally, other applets not determined at the moment of the present evaluation may be loaded on the smartcard before or after issuance.

Therefore, the architecture of the smartcard software and application data can be represented as follows:



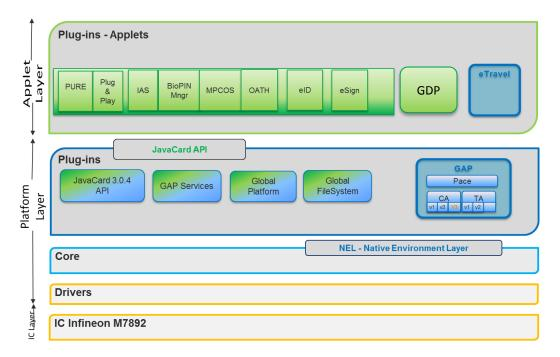


Figure 1: MultiApp V4 smartcard architecture

Applets and the MultiApp v4 Java Card platform, are located in flash code area.

All the data (related to the applets or to the Java Card platform) are located in flash data area. The separation between these data is ensured by the Java Card firewall as specified in [JCRE304].

MultiApp V4 products is a modular product where some features could be removed, based on the customer needs. (See identification and configuration option).

## 2.3 TOE BOUNDARIES

The Target of Evaluation (TOE) is the JCS open platform of the MultiApp V4 product. It is defined by:

The underlying Integrated Circuit with its dedicated software,

The Java Platform 3.0.4 based on JLEP3 Operating System,

The GDP applet for personalization,

The PACE module to provide PACE secure channel.

Applications stored in Flash mask in code area in MultiApp V4, are outside the TOE.

The Applets loaded pre issuance or post issuance are outside the TOE, Other smart card product elements, (such as holograms, magnetic stripes, security printing) are outside the scope of this Security Target.

Java Card RMI is not implemented in the TOE.



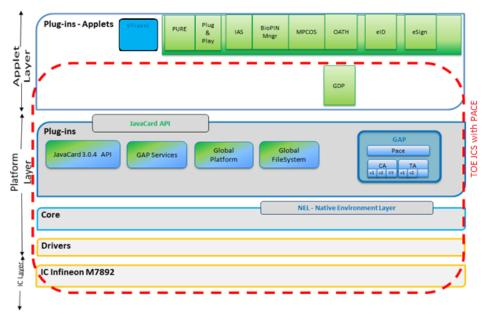


Figure 2: JCS TOE boundaries

#### 2.4 TOE DESCRIPTION

#### 2.4.1 Architecture

The MultiApp V4 platform is an operating system that complies with two major industry standards:

- Sun's Java Card 3.0.4, which consists of the Java Card 3.0.4 Virtual Machine [JVCM304], the Java Card 3.0.4 Runtime Environment [JCRE304] and the Java Card 3.0.4 Application Programming Interface [JCAPI304].
- The Global Platform Card Specification version 2.2.1 [GP221], (id configuration [GP221 Id Config] or GP configuration [GP221 Com])
- GAP: the General Authentication Procedure, for compliance with latest version of [TR03110]
- GAP and File System APIs: these new APIs are required for the [TR03110] based applications (eIDAS and new Signature application compliant to [TRSIGN]
- GDP: Global Dispatcher Perso application to centralize application personalization (at first for eTravel)
- Support of Flash Modularity: possibility during product construction to embed only features required for a given customer item

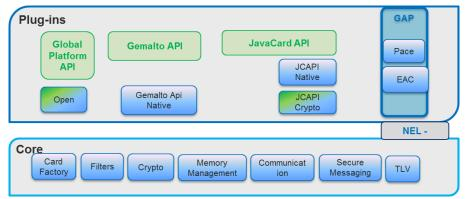


Figure 3: MultiApp V4 Java Card platform architecture



As described in figure 3, the MultiApp v4 platform contains the following components:

#### The Core layer

The Core layer remains unaffected as the basic smart card services (softmasks/filters, communication protocols, memory management, secure messaging) remain the same.

It provides the basic card functionalities (memory management, I/O management and cryptographic primitives) with native interface with the underlying IC. The cryptographic features implemented in the native layer encompass the following algorithms:

- o DES, 3DES (ECB, CBC)
- o RSA up to 4096 (CRT method & public Std method), 2048 (Std private method)
- DH up to 2048
- o AES 128, 192, 256
- SHA1, SHA 2 (224, 256, 384, 512)
- ECC ( ECDSA et ECDH) up to 521
- PACE DH up to 2048 Integrated Mapping, Generic Mapping
- PACE ECDH up to 521 Integrated Mapping, Generic Mapping
- Pseudo-Random Number Generation (PRNG) & Software random.
- Pseudonymous signature (Psign) ECC up to 521

#### The Plug ins layer

#### ■ The Javacard Runtime Environment

It conforms to [JCRE304] and provides a secure framework for the execution of the Java Card programs and data access management (firewall).

Among other features, multiple logical channels are supported, as well as extradition, DAP, Delegated management, SCP01, SCP02 and SCOP3.

#### ■ The Javacard Virtual Machine

It conforms to [JVCM304] and provides the secure interpretation of bytecodes.

## The API

ST

It includes the standard Java Card API [JCAPI304] and the Gemalto proprietary API.

### ■ The Global Platform Issuer Security Domain

It conforms to [GP221] and provides card, key and applet management functions (contents and life-cycle), GP secure channel and security control.

## ■ The GAP component

GAP is an extension of PACE, it provides additional commands terminal authenticate (TA) and Chip Authenticate (CA). This provides mutual authentication, secure messaging channel, authorization verified by application through specific API.

The MultiApp V4 platform provides the following services:

- Initialization of the Card Manager and management of the card life cycle
- Secure loading and installation of the applets under Security Domain control
- Deletion of applications under Security Domain control



- Extradition services to allow several applications to share a dedicated Security Domain
- Secure channel according to GP [GG221] and PACE protocols.
- Secure operation of the applications through the API
- Management and control of the communication between the card and the CAD
- Application life cycle management
- Card basic security services as follows:
  - Checking environmental operating conditions using information provided by the IC
  - Checking life cycle consistency
  - o Ensuring the security of the PIN and cryptographic key objects
  - Generating random numbers
  - Handling secure data object and backup mechanisms
  - Managing memory content
  - Ensuring Java Card firewall mechanism

## 2.4.2 Modularity optionality concept

The MultiApp product family relies on JLEP3 OS design. The JLEP3 OS provides modularity by design. By modularity, we understand a split of the code in sub-systems, each sub-system being broken down in another set of sub-system or modules, a module being an identified list of compilation units (java, c or assembly file). The modularity is ensured by a functional consistency of functions regrouped in the organizational units (compilation unit, module or sub-system). The modularity can be measured through the amount of dependencies across organizational units. A modular design ensures minimal dependency.

The objective is to benefit from the migration to Flash technology so that the actual generated customer item (derived from the generic product) would embed only features required and hence have an optimal memory footprint.

#### Flash

The solution relies on the tower concept: when building (compiling and linking) the product, the modules are combined in features. The features are assembled like bricks in towers as illustrated here:

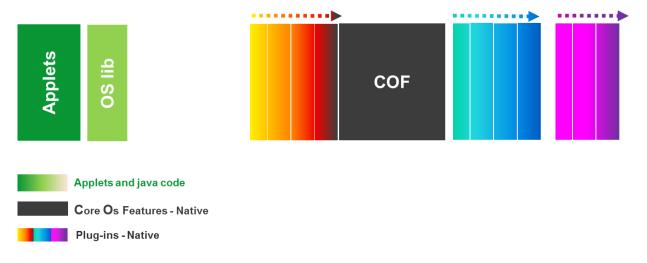


Figure 4: Flash Modularity towers concept



Towers can be shrunk by removing features one-by-one, starting from the top of the tower (from the left on this figure), thus achieving a reduced memory footprint. It is not possible to remove a feature when the feature above it is present. This brings particular constraints to the way the features must be assembled. Typically, features in the upper layers should be the ones with no dependencies on them in order to be removable. Features in the lower layers may have dependencies only from features of layers above them. This also explains why we have core feature: they constitute the irremovable heart of the tower.

#### Note:

The diagram above in <u>Figure 4: Flash Modularity towers concept</u> illustrates the <u>virtual</u> memory layout of a product release as generated by the IC manufacturer's compiler/linker tool chain. As a result, it requires managing the module/feature mapping to ensure the features are assembled as expected.

## 2.4.3 Architecture: design view by features

It is important to distinguish the functional design view of the platform, described in chapter 2.4.1, from the representation of the products features. Design sub-systems and features have a common definition: they are a collection of modules. Sub-systems are a design group, while features are functional groups of modules.

The following diagram shows a high level representation of the MultiApp architecture by feature:

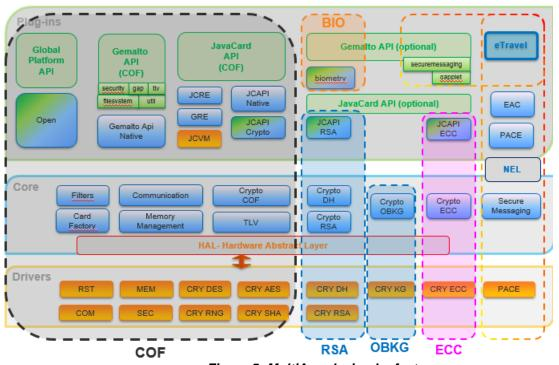


Figure 5: MultiApp design by features

Note that the COF shows all the mandatory features, other elements are consider as additional bricks. These bricks could be removed.



## 2.5 LIFE-CYCLE

## 2.5.1 Product Life-cycle

## 2.5.1.1 Actors

| Actors  | Identification   |
|---|--|
| Integrated Circuit (IC) Developer   | IFX "Infineon"   |
| Embedded Software Developer   | Gemalto (See [ALC-DVS] for details)  |
| Integrated Circuit (IC) Manufacturer  | IFX "Infineon"   |
| Initializer (also named Form Factor manufacturer, also named FF manufacturer) | Gemalto (See [ALC-DVS] for details)  |
| Pre-personalizer (also named Pre-<br>Personalize agent)                       | Gemalto (See [ALC-DVS] for details)  |
| Personalization Agent (also named Personalizer)                               | The agent who is acting on the behalf of the Issuer (e.g. issuing State or Organization) and personalize the TOE and applicative data (e.g. MRTD for the holder) by activities establishing the identity of the user (e.g. holder with biographic data). |
| Card Holder   | The rightful holder of the card for whom the issuer personalizes it.   |

Table 2: Identification of the actors

Application note: Considering MRTD application, Card holder refinement is MRTD holder for whom the issuing State or Organization personalizes the MRTD.

Note: Due to reference to different protection profiles, actor names are defined with alias to cover both identifiers.



## 2.5.1.2 Life cycle description

| Phase           | Phase (card)                                 | Actor   | Comment  |
|-----------------|--|---|--|
| Development     | OS & applet& script     Development          | Developer<br>(Gemalto)                                  | - Development of Java Card Platform and applications -Generation of principal HEX, mapping description - Script generation for initialization and prepersonalization |
|                 | 2 HW Development                             | IC manufacturer (Infineon)                              | - Development of IC  |
| Manufacturing   | 3 Mask manufacturing                         | IC manufacturer (Infineon)                              | Manufacturing of virgin chip integrated circuits embedding the Infineon flash Loader and protected by a dedicated transport key.                                     |
|                 | 4 Module manufacturing                       | Module creation<br>(Gemalto or<br>Infineon)             | IC packaging & testing   |
|                 | 5.a Embedding<br>(Optional)                  | Form Factor<br>manufacturer<br>(Gemalto or<br>supplier) | Put the module on a<br>dedicated form factor<br>(Card, Inlay, MFF2, other)   |
|                 | 5.b Initialization / Pre-<br>personalization | Pre-personalizer<br>(Gemalto)                           | Loading of the Gemalto<br>software (platform and<br>applets on top of it based on<br>script generated)   |
|                 | 5.c Embedding if not done during 5.a         | Form Factor<br>manufacturer<br>(Gemalto)                | Put the module on a<br>dedicated form factor<br>(Card, Inlay, MFF2, other)   |
| Personalization | 6 Personalization                            | Personalizer  | - Personalization  |
| Usage           | 7 Usage                                      | Holder  | - The Issuer is responsible of card delivery to the end-user   |

Figure 6: Life cycle description

<u>Remark1</u>: Initialization & pre-personalization operation could be done on module or on other form factor. The form factor does not affect the TOE security.

<u>Remark2:</u> Alternative life cycle, wafer are shipped by IC manufacturer to form factor manufacturer (no module manufacturing required) and initialization /pre-personalization is done in Gemalto site.

Remark3: For initialization/pre-personalization IC flash loader could be used based the IC manufacturer recommendation.

Remark4: Embedding (module put on a dedicated form factor) will be done on an audited site.

Ref: D1368111\_EXT\_ST\_JCS\_wtih\_PACE\_MultiAppV4 Rev: 1.0p Page: 19 / 107

ST



## 2.5.2 TOE Life-cycle

The Java Card System (the TOE) life cycle is part of the product life cycle, i.e. the Java Card platform with applications, which goes from product development to its usage by the final user.

The Java Card System (i.e. the TOE) life-cycle itself can be decomposed in four stages:

- Development
- Storage, pre-personalization and testing
- Personalization and testing
- Final usage

The JCS storage is not necessarily a single step in the life cycle since it can be stored in parts. The JCS delivery occurs before storage and may take place more than once if the TOE is delivered in parts. These four stages map to the product life cycle phases as shown in Figure 6.

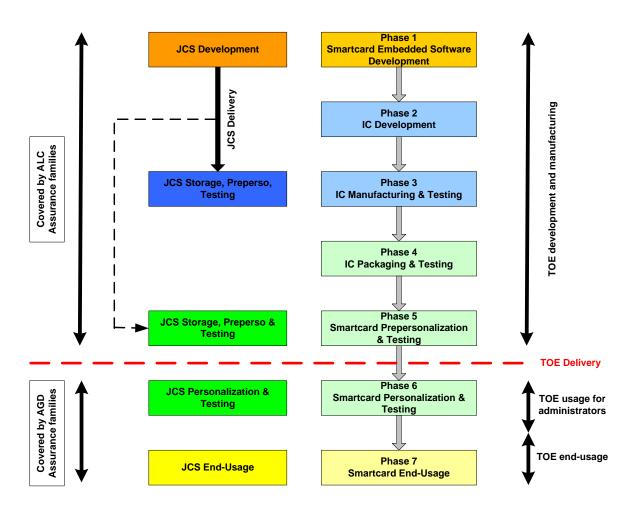


Figure 7: JCS (TOE) Life Cycle within Product Life Cycle

JCS Development is performed during Phase 1. This includes JCS conception, design, implementation, testing and documentation. The JCS development shall fulfill requirements of the final product, including conformance to Java Card Specifications, and recommendations of the SCP user guidance. The JCS development shall occur in a controlled environment that avoids disclosure of source code, data and any critical documentation



and that guarantees the integrity of these elements. The present evaluation includes the JCS development environment.

In Phase 3, the IC Manufacturer may store, initialize the JCS and potentially conduct tests on behalf of the JCS developer. The IC Manufacturing environment shall protect the integrity and confidentiality of the JCS and of any related material, for instance test suites. The present evaluation includes the whole IC Manufacturing environment, in particular those locations where the JCS is accessible for installation or testing. As the Security IC has already been certified against [PP-IC-0084] there is no need to perform the evaluation again.

In Phase 5, the SC Pre-Personalizer may store, pre-personalize the JCS and potentially conduct tests on behalf of the JCS developer. The SC Pre-Personalization environment shall protect the integrity and confidentiality of the JCS and of any related material, for instance test suites.

(Part of) JCS storage in Phase 5 implies a TOE delivery after Phase 5. Hence, the present evaluation includes the SC Pre-Personalization environment. The TOE delivery point is placed at the end of Phase 5, since the entire TOE is then built and embedded in the Security IC.

The JCS is personalized in Phase 6, if necessary using GDP. The SC personalization environment is not included in the present evaluation. Appropriate security recommendations are provided to the SC Personalizer through the [AGD] documentation.

The JCS final usage environment is that of the product where the JCS is embedded in. It covers a wide spectrum of situations that cannot be covered by evaluations. The JCS and the product shall provide the full set of security functionalities to avoid abuse of the product by untrusted entities.

Note: Potential applications loaded in pre-issuance will be verified using dedicated evaluated verification process. Applications loaded in post-issuance will need to follow dedicated development rules.

## 2.5.3 GP Life-cycle

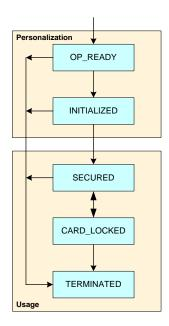


Figure 8: GP Life Cycle



#### 2.6 TOE INTENDED USAGE

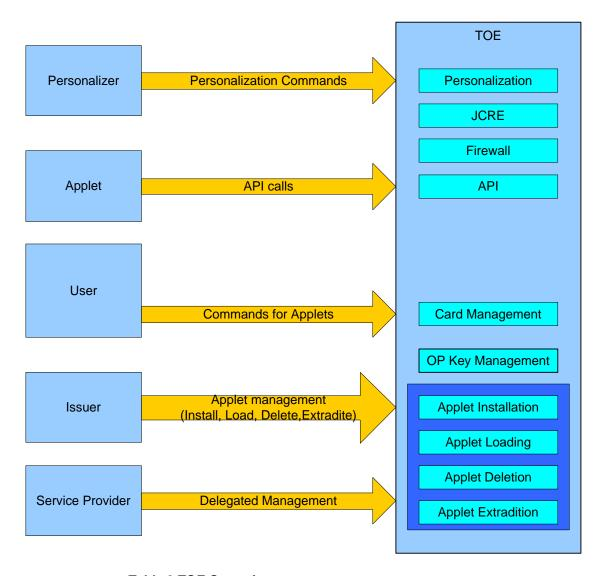


Table 3 TOE Operations

## 2.6.1 Personalization Phase

During the Personalization Phase the following Administrative Services are available:

Applet Load

Applet Install

**Applet Personalization** 

**Applet Delete** 

Applet Extradite

Applet Management Lock

All applet management operations require the authentication of the Issuer. By erasing the authentication keys with random numbers, the Issuer can prevent all subsequent applet management operations. This operation is not reversible.

In the Personalization phase, Applet Management Lock is optional.



## 2.6.2 Usage Phase

During the Usage Phase, if the Applet Management lock has not been put, the Administrative Services are available as during the Personalization phase:

Applet Load
Applet Install
Applet Personalization
Applet Delete
Applet Extradite
Applet Management Lock

In addition, the following User services are available:

Applet Selection Applet Interface

#### 2.7 Non-TOE HARDWARE/SOFTWARE/FIRMWARE REQUIRED BY THE TOE

In order to manage distant secure channel according to [GP221], a remote system must be able to establish a connection with TOE and therefore must possess shared secret with TOE.

Applets are supposed to be used with the platform to communicate to external world. Applet can create a dedicated secure channel using platform services. In such case, a remote system must be able to establish a connection with applet and therefore must possess shared secret with applet.

In order to manage local PACE secure channel, only local terminals possessing authorization information (a shared secret stored or retrieved by terminal (as CAN or MRZ) or secret derived from shared secret) can get access to the user data stored on the TOE and use security functionality.

<u>Application note</u>: Definition of local terminal is a refinement from the one in [PP\_EAC2] but without direct reference to travel document allowing usage of PACE secure channel for several purposes including travel document but not exclusively.

Rev: 1.0p

Page: 23 / 107



## **CONFORMANCE CLAIMS**

#### **CC** CONFORMANCE CLAIM 3.1

#### **Common criteria Version:**

This ST conforms to CC Version 3.1 [CC-1] [CC-2] [CC-3]

#### Conformance to CC part 2 and 3:

- CC part 2 extended with the FCS\_RND.1 family. All the other security requirements have been drawn from the catalogue of requirements in Part 2 [CC-2].
- CC part 3 conformant.

The Common Methodology for Information Technology Security Evaluation, Evaluation Methodology; [CEM] has to be taken into account.

#### 3.2 PP CLAIM

The MultiApp V4 JCS security target claims strict conformance to the Protection Profile "JavaCard System – Open configuration", ([PP-JCS-Open]).

The MultiApp V4 JCS security target is a composite security target, including the IC security target [ST-IC]. However the security problem definition, the objectives, and the SFR of the IC are not described in this document.

#### 3.3 PACKAGE CLAIM

This ST is conforming to assurance package EAL5 augmented with ALC\_DVS.2 and AVA\_VAN.5 defined in CC part 3 [CC-3].

#### 3.4 CONFORMANCE STATEMENT

This ST strictly conforms to [PP-JCS-Open]. The conformance is explained-in the rationale. Items relative to PACE module from [PP\_EAC2] have been added to perform composite evaluation but no conformance to [PP\_EAC2] is required.



## 4 **SECURITY ASPECTS**

This chapter describes the main security issues of the Java Card System and its environment addressed in this ST, called "security aspects", in a CC-independent way. In addition to this, they also give a semi-formal framework to express the CC security environment and objectives of the TOE. They can be instantiated as assumptions, threats, objectives (for the TOE and the environment) or organizational security policies. For instance, we will define hereafter the following aspect:

- #.OPERATE (1) The TOE must ensure continued correct operation of its security functions.
  - (2) The TOE must also return to a well-defined valid state before a service request in case of failure during its operation.

TSFs must be continuously active in one way or another; this is called "OPERATE".

#### 4.1 CONFIDENTIALITY

#.CONFID-APPLI-DATA Application data must be protected against unauthorized disclosure. This concerns logical attacks at runtime in order to gain read access to other application's data.

#.CONFID-JCS-CODE

Java Card System code must be protected against unauthorized disclosure. Knowledge of the Java Card System code may allow bypassing the TSF. This concerns logical attacks at runtime in order to gain a read access to executable code, typically by executing an application that tries to read the memory area where a piece of Java Card System code is stored.

#.CONFID-JCS-DATA

Java Card System data must be protected against unauthorized disclosure. This concerns logical attacks at runtime in order to gain a read access to Java Card System data. Java Card System data includes the data managed by the Java Card RE, the Java Card VM and the internal data of Java Card platform API classes as well.

## 4.2 INTEGRITY

#.INTEG-APPLI-CODE

Application code must be protected against unauthorized modification. This concerns logical attacks at runtime in order to gain write access to the memory zone where executable code is stored. In post-issuance application loading, this threat also concerns the modification of application code in transit to the card.

#.INTEG-APPLI-DATA

Application data must be protected against unauthorized modification. This concerns logical attacks at runtime in order to gain unauthorized write access to application data. In post-issuance application loading, this threat also concerns the modification of application data contained in a package in transit to the card. For instance, a package contains the values to be used for initializing the static fields of the package.

#.INTEG-JCS-CODE

Java Card System code must be protected against unauthorized modification. This concerns logical attacks at runtime in order to gain write access to executable code.

#.INTEG-JCS-DATA

Java Card System data must be protected against unauthorized modification. This concerns logical attacks at runtime in order to gain write access to Java Card System data. Java Card System data includes the data managed by the Java

Rev: 1.0p

Page: 25 / 107

Ref: D1368111\_EXT\_ST\_JCS\_wtih\_PACE\_MultiAppV4



Card RE, the Java Card VM and the internal data of Java Card API classes as well

#### 4.3 UNAUTHORIZED EXECUTIONS

#.EXE-APPLI-CODE Applic

Application (byte) code must be protected against unauthorized execution. This concerns (1) invoking a method outside the scope of the accessibility rules provided by the access modifiers of the Java programming language ([JAVASPEC]§6.6); (2) jumping inside a method fragment or interpreting the contents of a data memory area as if it was executable code.:

#.EXE-JCS-CODE

Java Card System bytecode must be protected against unauthorized execution. Java Card System bytecode includes any code of the Java Card RE or API. This concerns (1) invoking a method outside the scope of the accessibility rules provided by the access modifiers of the Java programming language ([JAVASPEC]§6.6); (2) jumping inside a method fragment or interpreting the contents of a data memory area as if it was executable code. Note that execute access to native code of the Java Card System and applications is the concern of #.NATIVE.

#.FIREWALL

The Firewall shall ensure controlled sharing of class instances, and isolation of their data and code between packages (that is, controlled execution contexts) as well as between packages and the JCRE context. An applet shall neither read, write nor compare a piece of data belonging to an applet that is not in the same context, nor execute one of the methods of an applet in another context without its authorization.

#.NATIVE

Because the execution of native code is outside of the JCS TSF scope, it must be secured so as to not provide ways to bypass the TSFs of the JCS. Loading of native code, which is as well outside the TSFs, is submitted to the same requirements. Should native software be privileged in this respect, exceptions to the policies must include a rationale for the new security framework they introduce.

#### 4.4 BYTECODE VERIFICATION

#.VERIFICATION

All bytecode must be verified prior to being executed. Bytecode verification includes (1) how well-formed CAP file is and the verification of the typing constraints on the bytecode, (2) binary compatibility with installed CAP files and the assurance that the export files used to check the CAP file correspond to those that will be present on the card when loading occurs.

#### 4.4.1 CAP file Verification

Bytecode verification includes checking at least the following properties: (1) bytecode instructions represent a legal set of instructions used on the Java Card platform; (2) adequacy of bytecode operands to bytecode semantics; (3) absence of operand stack overflow/underflow; (4) control flow confinement to the current method (that is, no control jumps to outside the method); (5) absence of illegal data conversion and reference forging; (6) enforcement of the private/public access modifiers for class and class members; (7) validity of any kind of reference used in the bytecodes (that is, any pointer to a bytecode, class, method, object, local variable, etc. actually points to the beginning of piece of data of the expected kind); (8) enforcement of rules for binary compatibility (full details are given in [JCVM222], [JVM], [JCBV]). The actual set of checks performed by the verifier is implementation-dependent, but shall at least enforce all the "must clauses" imposed in [JCVM222] on the bytecodes and the correctness of the CAP files' format.



As most of the actual Java Card VMs do not perform all the required checks at runtime, mainly because smart cards lack memory and CPU resources, CAP file verification prior to execution is mandatory. On the other hand, there is no requirement on the precise moment when the verification shall actually take place, as far as it can be ensured that the verified file is not modified thereafter. Therefore, the bytecodes can be verified either before the loading of the file on to the card or before the installation of the file in the card or before the execution, depending on the card capabilities, in order to ensure that each bytecode is valid at execution time. This Security Target assumes bytecode verification is performed off-card.

Another important aspect to be considered about bytecode verification and application downloading is, first, the assurance that every package required by the loaded applet is indeed on the card, in a binary-compatible version (binary compatibility is explained in [JCVM222] §4.4), second, that the export files used to check and link the loaded applet have the corresponding correct counterpart on the card.

## 4.4.2 Integrity and Authentication

Verification off-card is useless if the application package is modified afterwards. The usage of cryptographic certifications coupled with the verifier in a secure module is a simple means to prevent any attempt of modification between package verification and package installation.

Once a verification authority has verified the package, it signs it and sends it to the card. Prior to the installation of the package, the card verifies the signature of the package, which authenticates the fact that it has been successfully verified. In addition to this, a secured communication channel is used to communicate it to the card, ensuring that no modification has been performed on it.

Alternatively, the card itself may include a verifier and perform the checks prior to the effective installation of the applet or provide means for the bytecodes to be verified dynamically. On-card bytecode verifier is out of the scope of this Security Target.

## 4.4.3 Linking and Verification

Beyond functional issues, the installer ensures at least a property that matters for security: the loading order shall guarantee that each newly loaded package references only packages that have been already loaded on the card. The linker can ensure this property because the Java Card platform does not support dynamic downloading of classes.

#### 4.5 CARD MANAGEMENT

#### #.CARD-MANAGEMENT

(1) The card manager (CM) shall control the access to card management functions such as the installation, update or deletion of applets. (2) The card manager shall implement the card issuer's policy on the card.

#### #.INSTALL

(1) The TOE must be able to return to a safe and consistent state should the installation of a package or an applet fail or be cancelled (whatever the reasons). (2) Installing an applet must have no effect on the code and data of already installed applets. The installation procedure should not be used to bypass the TSFs. In short, it is an atomic operation, free of harmful effects on the state of the other applets. (3) The procedure of loading and installing a package shall ensure its integrity and authenticity.

#### #.SID

(1) Users and subjects of the TOE must be identified. (2) The identity of sensitive users and subjects associated with administrative and privileged roles must be particularly protected; this concerns the Java Card RE, the applets registered on the card, and especially the default applet and the currently selected applet (and all other active applets in Java Card System 2.2). A change of identity, especially standing for an administrative role (like an applet impersonating the Java Card RE), is a severe violation of the Security Functional Requirements



(SFR). Selection controls the access to any data exchange between the TOE and the CAD and therefore, must be protected as well. The loading of a package or any exchange of data through the APDU buffer (which can be accessed by any applet) can lead to disclosure of keys, application code or data, and so on.

#### **#OBJ-DELETION**

(1) Deallocation of objects should not introduce security holes in the form of references pointing to memory zones that are no longer in use, or have been reused for other purposes. Deletion of collection of objects should not be maliciously used to circumvent the TSFs. (2) Erasure, if deemed successful, shall ensure that the deleted class instance is no longer accessible.

#### #DELETION

(1) Deletion of installed applets (or packages) should not introduce security holes in the form of broken references to garbage collected code or data, nor should they alter integrity or confidentiality of remaining applets. The deletion procedure should not be maliciously used to bypass the TSFs. (2) Erasure, if deemed successful, shall ensure that any data owned by the deleted applet is no longer accessible (shared objects shall either prevent deletion or be made inaccessible). A deleted applet cannot be selected or receive APDU commands. Package deletion shall make the code of the package no longer available for execution. (3) Power failure or other failures during the process shall be taken into account in the implementation so as to preserve the SFRs. This does not mandate, however, the process to be atomic. For instance, an interrupted deletion may result in the loss of user data, as long as it does not violate the SFRs.

The deletion procedure and its characteristics (whether deletion is either physical or logical, what happens if the deleted application was the default applet, the order to be observed on the deletion steps) are implementationdependent. The only commitment is that deletion shall not jeopardize the TOE (or its assets) in case of failure (such as power shortage).

Deletion of a single applet instance and deletion of a whole package are functionally different operations and may obey different security rules. For instance, specific packages can be declared to be undeletable (for instance, the Java Card API packages), or the dependency between installed packages may forbid the deletion (like a package using super classes or super interfaces declared in another package).

#### 4.6 SERVICES

## #.ALARM

The TOE shall provide appropriate feedback upon detection of a potential security violation. This particularly concerns the type errors detected by the bytecode verifier, the security exceptions thrown by the Java Card VM, or any other security-related event occurring during the execution of a TSF.

#### #.OPERATE

(1) The TOE must ensure continued correct operation of its security functions. (2) In case of failure during its operation, the TOE must also return to a welldefined valid state before the next service request.

#### #.RESOURCES

The TOE controls the availability of resources for the applications and enforces quotas and limitations in order to prevent unauthorized denial of service or malfunction of the TSFs. This concerns both execution (dynamic memory allocation) and installation (static memory allocation) of applications and packages.



#.CIPHER

The TOE shall provide a means to the applications for ciphering sensitive data, for instance, through a programming interface to low-level, highly secure cryptographic services. In particular, those services must support cryptographic algorithms consistent with cryptographic usage policies and standards.

#.KEY-MNGT

The TOE shall provide a means to securely manage cryptographic keys. This includes: (1) Keys shall be generated in accordance with specified cryptographic key generation algorithms and specified cryptographic key sizes, (2) Keys must be distributed in accordance with specified cryptographic key distribution methods, (3) Keys must be initialized before being used, (4) Keys shall be destroyed in accordance with specified cryptographic key destruction methods.

#.PIN-MNGT

The TOE shall provide a means to securely manage PIN objects. This includes: (1) Atomic update of PIN value and try counter, (2) No rollback on the PIN-checking function, (3) Keeping the PIN value (once initialized) secret (for instance, no clear-PIN-reading function), (4) Enhanced protection of PIN's security attributes (state, try counter...) in confidentiality and integrity.

#.SCP

The smart card platform must be secure with respect to the SFRs. Then: (1) After a power loss, RF signal loss or sudden card removal prior to completion of some communication protocol, the SCP will allow the TOE on the next power up to either complete the interrupted operation or revert to a secure state. (2) It does not allow the SFRs to be bypassed or altered and does not allow access to other low-level functions than those made available by the packages of the Java Card API. That includes the protection of its private data and code (against disclosure or modification) from the Java Card System. (3) It provides secure low-level cryptographic processing to the Java Card System. (4) It supports the needs for any update to a single persistent object or class field to be atomic, and possibly a low-level transaction mechanism. (5) It allows the Java Card System to store data in "persistent technology memory" or in volatile memory, depending on its needs (for instance, transient objects must not be stored in non-volatile memory). The memory model is structured and allows for low-level control accesses (segmentation fault detection). (6) It safely transmits low-level exceptions to the TOE (arithmetic exceptions, checksum errors), when applicable. Finally, it is required that (7) the IC is designed in accordance with a well-defined set of policies and standards (for instance, those specified in [PP-IC-0035]), and will be tamper resistant to actually prevent an attacker from extracting or altering security data (like cryptographic keys) by using commonly employed techniques (physical probing and sophisticated analysis of the chip). This especially matters to the management (storage and operation) of cryptographic keys.

#.TRANSACTION

The TOE must provide a means to execute a set of operations atomically. This mechanism must not jeopardise the execution of the user applications. The transaction status at the beginning of an applet session must be closed (no pending updates).

Rev: 1.0p

Page: 29 / 107



## 5 SECURITY PROBLEM DEFINITION

#### 5.1 ASSETS FOR JCS

The assets of the TOE are those defined in [PP-JCS-Open]. The assets of [PP-IC-0084] are studied in [ST-IC].

Assets are security-relevant elements to be directly protected by the TOE. Confidentiality of assets is always intended with respect to un-trusted people or software, as various parties are involved during the first stages of the smart card product life-cycle; details are given in threats hereafter.

Assets may overlap, in the sense that distinct assets may refer (partially or wholly) to the same piece of information or data. For example, a piece of software may be either a piece of source code (one asset) or a piece of compiled code (another asset), and may exist in various formats at different stages of its development (digital supports, printed paper). This separation is motivated by the fact that a threat may concern one form at one stage, but be meaningless for another form at another stage.

The assets to be protected by the TOE are listed below. They are grouped according to whether it is data created by and for the user (User data) or data created by and for the TOE (TSF data). For each asset it is specified the kind of dangers that weigh on it.

#### 5.1.1 User data

### D.APP\_CODE

The code of the applets and libraries loaded on the card.

To be protected from unauthorized modification.

## D.APP C DATA

Confidential sensitive data of the applications, like the data contained in an object, a static field of a package, a local variable of the currently executed method, or a position of the operand stack. To be protected from unauthorized disclosure.

#### D.APP I DATA

Integrity sensitive data of the applications, like the data contained in an object, a static field of a package, a local variable of the currently executed method, or a position of the operand stack.

To be protected from unauthorized modification.

#### **D.APP KEYs**

Cryptographic keys owned by the applets.

To be protected from unauthorized disclosure and modification.

## D.PIN

Any end-user's PIN.

To be protected from unauthorized disclosure and modification.



## 5.1.2 TSF data

#### D.API\_DATA

Private data of the API, like the contents of its private fields.

To be protected from unauthorized disclosure and modification.

#### D.CRYPTO

Cryptographic data used in runtime cryptographic computations, like a seed used to generate a key. To be protected from unauthorized disclosure and modification.

#### **D.JCS CODE**

The code of the Java Card System.

To be protected from unauthorized disclosure and modification.

## D.JCS\_DATA

The internal runtime data areas necessary for the execution of the Java Card VM, such as, for instance, the frame stack, the program counter, the class of an object, the length allocated for an array, any pointer used to chain data-structures.

To be protected from monopolization and unauthorized disclosure or modification.

## D.SEC\_DATA

The runtime security data of the Java Card RE, like, for instance, the AIDs used to identify the installed applets, the currently selected applet, the current context of execution and the owner of each object. To be protected from unauthorized disclosure and modification.

Rev: 1.0p

Page: 31 / 107



#### 5.2 ITEMS FOR PACE MODULE

<u>Application note</u>: Definition of asset associated to PACE module is a refinement from the one in [PP\_EAC2] but without direct reference to travel document allowing usage of PACE secure channel for several purposes including travel document but not exclusively.

## 5.2.1 Primary assets or user data

All these primary assets listed in the following table represent User Data in the sense of the CC.

| Object<br>No. | Asset   | Definition   | Generic security property to be maintained by the current security policy |
|---------------|---|--|---|
| 1             | user data stored on<br>the TOE (requiring<br>PACE secure<br>channel)  | All data (being not authentication data) being allowed to be read out solely by an authenticated terminal acting as Basic Inspection System with PACE (in the sense of [ICAO-TR-SAC]).   | Confidentiality<br>Integrity<br>Authenticity                              |
| 2             | user data transferred between the TOE and the terminal connected (i.e. an authority represented by Basic Inspection System with PACE) | All data (being not authentication data) being transferred between the TOE and an authenticated terminal acting as Basic Inspection System with PACE (in the sense of [ICAO-TR-SAC]).  User data can be received and sent (exchange \$\infty\$ {receive, send}). | Confidentiality<br>Integrity<br>Authenticity                              |

Table 4: Primary Assets

Note: Unavailability in a sense of non-disclosure of data allowing user traceability.

Rev: 1.0p

Page: 32 / 107



## 5.2.2 Secondary assets and TSF data

The secondary assets also having to be protected by the TOE in order to achieve a sufficient protection of the primary assets are listed in the following table. The secondary assets represent TSF and TSF-data in the sense of the CC.

| Object<br>No. | Asset  | Definition   | Generic security property to be maintained by the current security policy |
|---------------|--|--|---|
| 4             | Accessibility to the TOE functions and data only for authorised subjects | Property of the TOE to restrict access to TSF and TSF-data stored in the TOE to authorised subjects only.  | Availability  |
| 5             | PACE<br>establishment<br>authorization data                              | Restricted-revealable authorization information for a human user being used for verification of the authorization attempts as authorized user (PACE password). These data are stored in the TOE and are not to be send to it.      | Confidentiality<br>Integrity  |
| 6             | TOE internal secret cryptographic keys                                   | Permanently or temporarily stored secret cryptographic material used by the TOE in order to enforce its security functionality.  | Confidentiality Integrity   |
| 7             | TOE internal non-<br>secret<br>cryptographic<br>material                 | Permanently or temporarily stored non-secret cryptographic (public) keys and other non-secret material (Document Security Object SOD containing digital signature) used by the TOE in order to enforce its security functionality. | Integrity Authenticity  |

Table 5: Secondary Assets

Note: PACE passwords are not to be sent to the TOE.



# 5.2.3 Subjects and external entities

The ST considers the following external entities and subjects for PACE usage:

| External<br>Entity<br>No. | Subject<br>No. | Role   | Definition  |
|---------------------------|----------------|--|---|
| 1                         | 1              | Application user (e.g. travel document holder).                  | This entity is commensurate with application user for whom the Issuer has personalised the PACE part of the TOE and therefore may use PACE secure channel (e.g. 'MRTD Holder' in [PP-BAC])  |
| 2                         |                | Application user (e.g. travel document presenter)                | This entity is commensurate with application user with usage of PACE secure channel to be authenticated (e.g. 'Traveller' in [PP-BAC])  |
| 3                         |                | Terminal   | A terminal is any technical system communicating with the TOE through the contactless/contact interface and being recognised by the TOE as not being PACE authenticated. This entity is commensurate with 'Terminal' in [PP-BAC]. |
| 4                         |                | PACE Terminal (e.g. Basic Inspection System with PACE (BIS-PACE) | A local system communicating with the TOE and implementing the terminal's part of the PACE protocol. This entity is commensurate with BIS-PACE in [PP-PACE].  |
| 5                         |                | Personalisation Agent  | This entity is commensurate with 'Personalisation agent' in [PP-BAC].   |
| 6                         |                | Manufacturer   | This entity is commensurate with 'IC Manufacturer' and FF Manufacturer and Pre-personalizer roles as defined in §2.5.1.2 Life cycle description.  |
| 7                         |                | Attacker   | This external entity is commensurate with 'Attacker' in [PP-BAC].   |

Table 6: Subjects and External Entities

Rev: 1.0p

Page: 34 / 107



#### 5.3 THREATS FROM JAVA CARD SYSTEM PROTECTION PROFILE - OPEN CONFIGURATION

This section introduces the threats to the assets against which specific protection within the TOE or its environment is required. The threats are classified in several groups.

## 5.3.1 Confidentiality

#### T.CONFID-APPLI-DATA

The attacker executes an application to disclose data belonging to another application. See #.CONFID-APPLI-DATA for details.

Directly threatened asset(s): **D.APP\_C\_DATA**, **D.PIN**, and **D.APP\_KEYs**.

#### T.CONFID-JCS-CODE

The attacker executes an application to disclose the Java Card System code. See #.CONFID-JCS-CODE for details.

Directly threatened asset(s): **D.JCS\_CODE**.

#### T.CONFID-JCS-DATA

The attacker executes an application to disclose data belonging to the Java Card System. See #.CONFID-JCS-DATA for details.

Directly threatened asset(s): D.API\_DATA, D.SEC\_DATA, D.JCS\_DATA, and D.CRYPTO.

## 5.3.2 Integrity

#### T.INTEG-APPLI-CODE

The attacker executes an application to alter (part of) its own code or another application's code. See #.INTEG-APPLI-CODE for details.

Directly threatened asset(s): D.APP CODE

#### T.INTEG-APPLI-CODE.LOAD

The attacker modifies (part of) its own or another application code when an application package is transmitted to the card for installation. See #.INTEG-APPLI-CODE for details.

Directly threatened asset(s): **D.APP\_CODE**.

#### T.INTEG-APPLI-DATA

The attacker executes an application to alter (part of) another application's data. See #.INTEG-APPLI-DATA for details.

Directly threatened asset(s): D.APP\_I\_DATA, D.PIN, and D.APP\_KEYs.

#### T.INTEG-APPLI-DATA.LOAD

The attacker modifies (part of) the initialization data contained in an application package when the package is transmitted to the card for installation. See #.INTEG-APPLI-DATA for details.

Directly threatened asset(s): **D.APP\_I\_DATA** and **D\_APP\_KEYs**.

#### T.INTEG-JCS-CODE

The attacker executes an application to alter (part of) the Java Card System code. See #.INTEG-JCS-CODE for details.

Directly threatened asset(s): D.JCS\_CODE.

#### T.INTEG-JCS-DATA

The attacker executes an application to alter (part of) Java Card System or API data. See #.INTEG-JCS-DATA for details.

Directly threatened asset(s): D.API\_DATA, D.SEC\_DATA, D.JCS\_DATA, and D.CRYPTO.



Other attacks are in general related to one of the above, and aimed at disclosing or modifying on-card information. Nevertheless, they vary greatly on the employed means and threatened assets, and are thus covered by quite different objectives in the sequel. That is why a more detailed list is given hereafter.

## 5.3.3 Identity usurpation

#### T.SID.1

An applet impersonates another application, or even the Java Card RE, in order to gain illegal access to some resources of the card or with respect to the end user or the terminal. See #.SID for details.

Directly threatened asset(s): D.SEC\_DATA (other assets may be jeopardized should this attack succeed, for instance, if the identity of the JCRE is usurped), D.PIN and D.APP KEYs.

#### T.SID.2

The attacker modifies the TOE's attribution of a privileged role (e.g. default applet and currently selected applet), which allows illegal impersonation of this role. See #.SID for further details.

Directly threatened asset(s): D.SEC\_DATA (any other asset may be jeopardized should this attack succeed, depending on whose identity was forged).

#### 5.3.4 Unauthorized execution

#### T.EXE-CODE.1

An applet performs an unauthorized execution of a method. See #.EXE-JCS-CODE and #.EXE-APPLI-CODE for details.

Directly threatened asset(s): D.APP CODE.

#### T.EXE-CODE.2

An applet performs an execution of a method fragment or arbitrary data. See #.EXE-JCS-CODE and #.EXE-APPLI-CODE for details.

Directly threatened asset(s): D.APP CODE.

#### **T.NATIVE**

An applet executes a native method to bypass a security function such as the firewall. See #.NATIVE for details.

Directly threatened asset(s): D.JCS\_DATA.

### 5.3.5 Denial of Service

#### **T.RESOURCES**

An attacker prevents correct operation of the Java Card System through consumption of some resources of the card: RAM or NVRAM. See #.RESOURCES for details.

Directly threatened asset(s): D.JCS\_DATA.

## 5.3.6 Card management

#### T.DELETION

The attacker deletes an applet or a package already in use on the card, or uses the deletion functions to pave the way for further attacks (putting the TOE in an insecure state). See #.DELETION (p 343) for details).

Directly threatened asset(s): **D.SEC\_DATA** and **D.APP\_CODE**.



#### **T.INSTALL**

The attacker fraudulently installs post-issuance of an applet on the card. This concerns either the installation of an unverified applet or an attempt to induce a malfunction in the TOE through the installation process. See #.INSTALL for details.

Directly threatened asset(s): **D.SEC\_DATA** (any other asset may be jeopardized should this attack succeed, depending on the virulence of the installed application).

### 5.3.7 Services

#### **T.OBJ-DELETION**

The attacker keeps a reference to a garbage collected object in order to force the TOE to execute an unavailable method, to make it to crash, or to gain access to a memory containing data that is now being used by another application. See #.OBJ-DELETION for further details.

Directly threatened asset(s): D.APP\_C\_DATA, D.APP\_I\_DATA and D.APP\_KEYs.

#### 5.3.8 Miscellaneous

#### T.PHYSICAL

The attacker discloses or modifies the design of the TOE, its sensitive data or application code by physical (opposed to logical) tampering means. This threat includes IC failure analysis, electrical probing, unexpected tearing, and DPA. That also includes the modification of the runtime execution of Java Card System or SCP software through alteration of the intended execution order of (set of) instructions through physical tampering techniques.

This threatens all the identified assets.

This threat refers to the point (7) of the security aspect #.SCP, and all aspects related to confidentiality and integrity of code and data.

### 5.4 THREATS ASSOCIATED TO PACE MODULE

Application note: Threats in this paragraph are refined form [PP\_EAC2] in a more generic form in order to be applicable to any application requiring PACE protocol and not only MTRD.

### **T.Skimming Capturing Card-Terminal Communication**

Adverse action: An attacker imitates a PACE terminal (e.g. inspection system) in order to get access to the user data stored on or transferred between the TOE and the use (e.g. inspecting authority) connected via the contactless/contact interface of the TOE.

Threat agent: having high attack potential, cannot read and does not know the correct value of the shared password (PACE password) in advance.

Asset: confidentiality of application data (e.g. logical travel document data).

Application Note 11: MRZ is printed and CAN is printed or stuck on the travel document.

Please note that neither CAN nor MRZ effectively represent secrets, but are restricted-revealable, cf. OE.User\_Obligations.

## T.Eavesdropping Eavesdropping on the communication between the TOE and the PACE terminal

Adverse action: An attacker is listening to the communication between the TOE (e.g. travel document) and the PACE authenticated terminal (e.g. BIS-PACE) in order to gain the user data transferred between the TOE and the terminal connected.

Threat agent: having high attack potential, cannot read and does not know the correct value of the shared password (PACE password) in advance.

Asset: confidentiality of application data (e.g. logical travel document data).



### T.Abuse-Func Abuse of Functionality

Adverse action: An attacker may use functions of the TOE which shall not be used in TOE operational phase in order (i) to manipulate or to disclose the User Data stored in the TOE, (ii) to manipulate or to disclose the TSF-data stored in the TOE or (iii) to manipulate (bypass, deactivate or modify) soft-coded security functionality of the TOE. This threat addresses the misuse of the functions for the initialization and personalization in the operational phase after delivery to the Application user\*.

Threat agent: having high attack potential, being in possession of one or more legitimate application data requiring PACE usage (e.g. travel document for MRTD).

Asset: integrity and authenticity of the application data requiring PACE usage (e.g. travel document for MRTD), availability of the functionality for the application data requiring PACE usage (e.g. travel document for MRTD).

Application note: for MRTD, Application user\* is travel document holder

#### T.Information\_Leakage Information Leakage from travel document

Adverse action: An attacker may exploit information leaking from the TOE during its usage in order to disclose confidential User Data or/and TSF-data stored on the TOE and associated applications (e.g. travel document) or/and exchanged between the TOE and the terminal connected. The information leakage may be inherent in the normal operation or caused by the attacker.

Threat agent: having high attack potential

Asset: confidentiality of User Data and TSF-data including associated applications data requiring PACE usage (e.g. travel document for MRTD).

#### T.Phys-Tamper Physical Tampering

Adverse action: An attacker may perform physical probing of the TOE and associated applications (e.g. travel document) in order (i) to disclose the TSF-data, or (ii) to disclose/reconstruct the TOE's Embedded Software. An attacker may physically modify the TOE and associated applications (e.g. travel document) in order to alter (I) its security functionality (hardware and software part, as well), (ii) the User Data or the TSF-data stored on the TOE and associated application data (e.g. travel document).

Threat agent: high attack potential, being in possession of one or more legitimate TOE and associated applications (e.g. travel documents).

Asset: integrity and authenticity of the TOE and associated application data (e.g. travel document), availability of the functionality of the TOE and associated application data (e.g. travel document), confidentiality of User Data and TSF-data of the TOE and associated application data (e.g. travel document)

#### T.Malfunction Malfunction due to Environmental Stress

Adverse action: An attacker may cause a malfunction the TOE (hardware and software) and associated applications by applying environmental stress in order to (i) deactivate or modify security features or functionality of the TOE' hardware or to (ii) circumvent, deactivate or modify security functions of the TOE's Embedded Software. This may be achieved e.g. by operating the TOE and associated applications (e.g. travel document) outside the normal operating conditions, exploiting errors in the TOE and associated applications (e.g. travel document) Embedded Software or misusing administrative functions. To exploit these vulnerabilities an attacker needs information about the functional operation.

Threat agent: having high attack potential, being in possession of one or more legitimate TOE and associated applications (e.g. travel documents), having information about the functional operation



Asset: integrity and authenticity of the TOE and associated applications (e.g. travel document), availability of the functionality of the TOE and associated applications (e.g. travel document), confidentiality of User Data and TSF-data of the TOE and associated applications (e.g. travel document).

Application note: A malfunction of the TOE may also be caused using a direct interaction with elements on the chip surface. This is considered as being a manipulation (refer to the threat T.Phys-Tamper) assuming a detailed knowledge about TOE's internals.

#### T.Forgery Forgery of Data

Adverse action: An attacker fraudulently alters the User Data or/and TSF-data stored on Toe or associated application (e.g. the travel document) or/and exchanged between the TOE and the terminal connected in order to outsmart the PACE authenticated terminal (e.g. BIS-PACE by means of changed Application user data\*. The attacker does it in such a way that the terminal connected perceives these modified data as authentic one.

Threat agent: having high attack potential

Asset: Integrity of the travel document

Application note: Application user data is travel document holder data for MRTD (e.g. biographic or biometric data)

#### 5.5 ORGANIZATIONAL SECURITY POLICIES

# 5.5.1 OSP From Java Card System Protection Profile - Open Configuration

This section describes the organizational security policies to be enforced with respect to the TOE environment.

#### **OSP.VERIFICATION**

This policy shall ensure the consistency between the export files used in the verification and those used for installing the verified file. The policy must also ensure that no modification of the file is performed in between its verification and the signing by the verification authority. See #.VERIFICATION for details. If the application development guidance provided by the platform developer contains recommendations related to the isolation property of the platform, this policy shall also ensure that the verification authority checks that these recommendations are applied in the application code.

### 5.5.2 TOE additional OSP

# OSP.SpecificAPI

The TOE must contribute to ensure that application can optimize control on its sensitive operations using a dedicated API provided by TOE. TOE will provide services for secure array management and to detect loss of data integrity and inconsistent execution flow and react against tearing or fault induction.

#### **OSP.RND**

This policy shall ensure the entropy of the random numbers provided by the TOE to applet using [JCAPI304] is sufficient. Thus attacker is not able to predict or obtain information on generated numbers.



### 5.5.3 OSP associated to PACE Module

Note: OSP naming rules for this module (P.X) is coming from [PP\_PACE] and remains unchanged for compatibility reason.

#### P.Terminal Abilities and trustworthiness of terminals

The Basic Inspection Systems with PACE (BIS-PACE) shall operate their terminals as follows:

- 1.) The related terminals (basic inspection system, cf. above) shall be used by terminal operators and by Applicative users as defined in [PKI].
- 2.) They shall implement the terminal parts of the PACE protocol [ICAO-TR-SAC], of the Passive Authentication [PKI] and use them in this order. The PACE terminal shall use randomly and (almost) uniformly selected nonces, if required by the protocols (for generating ephemeral keys for Diffie-Hellmann).
- 3.) The related terminals need not to use any own credentials.
- 4.) The related terminals and their environment shall ensure confidentiality and integrity of respective data handled by them (e.g. confidentiality of PACE passwords, etc.), where it is necessary for a secure operation of the TOE.

Application note: Applicative user is travel document holder in MTRD context.

**P.Personalisation** Personalisation of the applicative data by authorized issuing actor only
The issuer\* guarantees the correctness of the user data to be included in TOE in Personalisation phase. In particular, the issuer\* guarantees user data are consistent with respect of the end user of the TOE.

Application note: For MRTD application, the issuer is here "issuing State or Organisation", the user data includes at least, "the biographical data, the printed portrait and the digitized portrait, the biometric reference data and other data of the logical travel document" and the end user is "the travel document holder". The personalisation of the travel document for the holder is performed by an agent authorized by the issuing State or Organisation only.

# P.Manufact Manufacturing of the TOE with Initialization Data for application.

The Initialization Data are written by the IC Manufacturer to identify the IC uniquely. The FF Manufacturer writes the Pre-personalisation Data which contains at least the Personalisation Agent Key.

#### P.Pre-Operational Pre-operational handling of the TOE and associated applications

- 1.) The Issuer issues the TOE and associated applications (e.g. travel document) and approves it using the terminals complying with all applicable laws and regulations.
- 2.) The Issuer guarantees correctness of the user data (amongst other of those, concerning the application user (e.g.travel document holder) and of the TSF-data permanently stored in the TOE¹.
- 3.) The Issuer uses only such TOE's technical components (IC) which enable traceability of the TOE and associated applications (e.g. travel documents) in their manufacturing and issuing life cycle phases, i.e. <u>before</u> they are in the operational phase.
- 4.) If the Issuer authorises a Personalisation Agent to personalise the TOE and associated applications (e.g. travel documents) for application user (e.g. travel document holder), the Issuer has to ensure that the Personalisation Agent acts in accordance with the Issuer's policy.

<sup>&</sup>lt;sup>1</sup> cf. Table 4 and Table 5 above



### 5.6 ASSUMPTIONS

This section introduces the assumptions made on the environment of the TOE.

# 5.6.1 Assumptions from Java Card System Protection Profile - Open Configuration

### **A.APPLET**

Applets loaded post-issuance do not contain native methods. The Java Card specification explicitly "does not include support for native methods" ([JCVM222], §3.3) outside the API.

#### **A.DELETION**

Deletion of applets, if available through the card manager, is secure. Refer to #.DELETION for details on this assumption.

The rationale for this latter assumption is that even a Java Card System 2.1.1 TOE could be installed on a product that includes applet deletion features. This assumes that these functions are secure with respect to the SFRs herein.

#### **A.VERIFICATION**

All the bytecodes are verified at least once, before the loading, before the installation or before the execution, depending on the card capabilities, in order to ensure that each bytecode is valid at execution time.

# 5.6.2 Assumptions associated to PACE Module

# A.Insp\_Sys Inspection Systems for global interoperability

The Extended Inspection System (EIS) for global interoperability (i) implements at least the terminal part of PACE [ICAO-TR-SAC]. If several protocols are supported by the EIS, PACE secure channel must be established and applicative data (e.g. the logical travel document) must be transferred under PACE. Other operations may be done when additional protocols are supported by the terminal.



# 5.7 COMPATIBILITY BETWEEN SECURITY ENVIRONMENTS OF [ST-JCS] AND [ST-IC]

# 5.7.1 Compatibility between threats of [ST-JCS] and [ST-IC]

T.CONFID-JCS-CODE, T.CONFID-APPLI-DATA, and T.CONFID-JCS-DATA are included in T.Phys-Probing, T.Leak-Inherent and T.Leak-Forced.

T.SID.2 is partly included in T.Phys-Manipulation and T.Malfunction.

T.PHYSICAL is included in T.Phys-Probing, T.Leak-Inherent, T.Phys-Manipulation, T.Malfunction and T.Leak-Forced.

T.INTEG-APPLI-CODE T.INTEG-JCS-CODE T.INTEG-APPLI-DATA DATA T.INTEG-JCS-DATA T.INTEG-APPLI-CODE.LOAD T.INTEG-APPLI-DATA.LOAD T.SID.1 T.EXE-CODE.1 T.EXE-CODE.2 T.NATIVE T.RESOURCES T.INSTALL T.DELETION T.OBJ-DELETION are threats specific to the Java Card platform and they do no conflict with the threats of [ST-IC].

# 5.7.2 Compatibility between OSP of [ST-JCS] and [ST-IC]

OSP.VERIFICATION is an OSP specific to the Java Card platform and it does no conflict with the OSP of [ST-IC].

OSP.SpecificAPI has been added to this [ST-JCS] in order to manage Specific API and it does no conflict with the OSP of [ST-IC].

OSP.RND has been added to this [ST-JCS] in order to manage RNG and it does no conflict with the OSP of [ST-IC].

We can therefore conclude that the OSP for the environment of [ST-JCS] and [ST-IC] are consistent.

# 5.7.3 Compatibility between assumptions of [ST-JCS] and [ST-IC]

A.VERIFICATION, A.DELETION, and A.APPLET are assumptions specific to the Java Card platform and they do no conflict with the assumptions of [ST-IC].

We can therefore conclude that the assumptions for the environment of [ST-JCS] and [ST-IC] are consistent.



# 5.8 COMPATIBILITY BETWEEN SECURITY ENVIRONMENTS OF PACE MODULE AND [ST-IC]

# 5.8.1 Compatibility between threats of PACE module and [ST-IC]

T.Forgery is relative to T.Phys-Manipulation of [ST-IC].

T.Abuse-Func is included in T.Abuse-Func of [ST-IC].

T.Information\_Leakage is included in T.Leak-Inherent and T.Leak-Forced of [ST-IC].

T.Phys-Tamper is included in T.Phys-Manipulation

T.Malfunction of [ST-EAC] is included in T.Malfunction of [ST-IC].

Other threats of [ST-EAC] has no link with [ST\_IC].

We can therefore conclude that the threats of [ST-EAC] and [ST-IC] are consistent.

# 5.8.2 Compatibility between OSP of PACE module and [ST-IC]

P.Terminal is specific to applicative domain and it does not conflict with [ST\_IC]. P.Manufacturer is relative to P.Process-TOE of [ST-IC].

Note: Other OSP from [PP\_EAC2] (not copied here) are specific to the MRTD and they do no conflict with the OSP of [ST-IC].

We can therefore conclude that the OSP of PACE Module and [ST-IC] are consistent.

# 5.8.3 Compatibility between Assumptions of PACE module and [ST-IC]

Assumptions (not copied here) from [PP\_EAC2] (not copied here) are specific to the MRTD and they do no conflict with the assumptions of [ST-IC].

We can therefore conclude that the assumptions for the environment of PACE Module and [ST-IC] are consistent.



# **6** SECURITY OBJECTIVES

#### 6.1 SECURITY OBJECTIVES FOR THE TOE

# 6.1.1 Security objectives for the TOE from Java Card System Protection Profile – Open Configuration

This section defines the security objectives to be achieved by the TOE.

# 6.1.1.1 Identification

#### O.SID

The TOE shall uniquely identify every subject (applet, or package) before granting it access to any service.

# 6.1.1.2 <u>Execution</u>

#### O.FIREWALL

The TOE shall ensure controlled sharing of data containers owned by applets of different packages, or the JCRE and between applets and the TSFs. See #.FIREWALL for details.

#### O.GLOBAL ARRAYS CONFID

The TOE shall ensure that the APDU buffer that is shared by all applications is always cleaned upon applet selection.

The TOE shall ensure that the global byte array used for the invocation of the install method of the selected applet is always cleaned after the return from the install method.

# O.GLOBAL\_ARRAYS INTEG

The TOE shall ensure that only the currently selected applications may have a write access to the APDU buffer and the global byte array used for the invocation of the install method of the selected applet.

#### **O.NATIVE**

The only means that the Java Card VM shall provide for an application to execute native code is the invocation of a method of the Java Card API, or any additional API. See #.NATIVE (p 341) for details.

#### O.OPERATE

The TOE must ensure continued correct operation of its security functions. See #.OPERATE for details.

### **O.REALLOCATION**

The TOE shall ensure that the re-allocation of a memory block for the runtime areas of the Java Card VM does not disclose any information that was previously stored in that block.

#### Application note:

To be made unavailable means to be physically erased with a default value. Except for local variables that do not correspond to method parameters, the default values to be used are specified in [JCVM222].

## **O.RESOURCES**

The TOE shall control the availability of resources for the applications. See #.RESOURCES for details.

### 6.1.1.3 Services

# O.ALARM

The TOE shall provide appropriate feedback information upon detection of a potential security violation. See #.ALARM for details.

#### **O.CIPHER**



The TOE shall provide a means to cipher sensitive data for applications in a secure way. In particular, the TOE must support cryptographic algorithms consistent with cryptographic usage policies and standards. See #.CIPHER for details.

#### **O.KEY-MNGT**

The TOE shall provide a means to securely manage cryptographic keys. This concerns the correct generation, distribution, access and destruction of cryptographic keys. See #.KEY-MNGT.

Application note:

O.KEY-MNGT, O.PIN-MNGT, O.TRANSACTION and O.CIPHER are actually provided to applets in the form of Java Card APIs. Vendor-specific libraries can also be present on the card and made available to applets; those may be built on top of the Java Card API or independently. Depending on whether they contain native code or not, these proprietary libraries will need to be evaluated together with the TOE or not (see #.NATIVE). In any case, they are not included in the Java Card System for the purpose of the present document.

#### O.PIN-MNGT

The TOE shall provide a means to securely manage PIN objects. See #.PIN-MNGT for details. Application note:

PIN objects may play key roles in the security architecture of client applications. The way they are stored and managed in the memory of the smart card must be carefully considered, and this applies to the whole object rather than the sole value of the PIN. For instance, the try counter's value is as sensitive as that of the PIN.

#### **O.TRANSACTION**

The TOE must provide a means to execute a set of operations atomically. See #.TRANSACTION for details.

# 6.1.1.4 Object deletion

#### O.OBJ-DELETION

The TOE shall ensure the object deletion shall not break references to objects. See #.OBJ-DELETION for further details.

### 6.1.1.5 Applet management

### **O.DELETION**

The TOE shall ensure that both applet and package deletion perform as expected. (See #.DELETION for details).

#### O.LOAD

The TOE shall ensure that the loading of a package into the card is safe.

Besides, for codes loaded post-issuance, the TOE shall verify the integrity and authenticity evidences generated during the verification of the application package by the verification authority. This verification by the TOE shall occur during the load or late during the install process.

#### **O.INSTALL**

The TOE shall ensure that the installation of an applet performs as expected. (See #.INSTALL for details). Besides, for codes loaded post-issuance, the TOE shall verify the integrity and authenticity evidences generated during the verification of the application package by the verification authority. If not performed during the loading process, this verification by the TOE shall occur during the install process.

# 6.1.1.6 SCP

The Objectives described in this section are Objectives for the Environment in [PP-JCS-Open]. They become Objectives for the TOE because the TOE in this ST includes the SCP.



#### O.SCP.RECOVERY

If there is a loss of power, or if the smart card is withdrawn from the CAD while an operation is in progress, the SCP must allow the TOE to eventually complete the interrupted operation successfully, or recover to a consistent and secure state.

This security objective for the environment refers to the security aspect #.SCP.1: The smart card platform must be secure with respect to the SFRs. Then after a power loss or sudden card removal prior to completion of some communication protocol, the SCP will allow the TOE on the next power up to either complete the interrupted operation or revert to a secure state.

#### O.SCP.SUPPORT

The SCP shall support the TSFs of the TOE.

This security objective for the environment refers to the security aspect #.SCP.2-5:

- (2) It does not allow the TSFs to be bypassed or altered and does not allow access to other low-level functions than those made available by the packages of the API. That includes the protection of its private data and code (against disclosure or modification) from the Java Card System.
- (3) It provides secure low-level cryptographic processing to the Java Card System.
- (4) It supports the needs for any update to a single persistent object or class field to be atomic, and possibly a low-level transaction mechanism.
- (5) It allows the Java Card System to store data in "persistent technology memory" or in volatile memory, depending on its needs (for instance, transient objects must not be stored in non-volatile memory). The memory model is structured and allows for low-level control accesses (segmentation fault detection).

#### O.SCP.IC

The SCP shall provide all IC security features against physical attacks.

This security objective for the environment refers to the point (7) of the security aspect #.SCP:

It is required that the IC is designed in accordance with a well-defined set of policies and Standards (likely specified in another protection profile), and will be tamper resistant to actually prevent an attacker from extracting or altering security data (like cryptographic keys) by using commonly employed techniques (physical probing and sophisticated analysis of the chip). This especially matters to the management (storage and operation) of cryptographic keys.

# 6.1.1.7 <u>CMGR</u>

The Objectives described in this section are Objectives for the Environment in [PP-JCS-Open]. They become Objectives for the TOE because the TOE in this ST includes the Card Manager.

#### O.CARD-MANAGEMENT

The card manager shall control the access to card management functions such as the installation, update or deletion of applets. It shall also implement the card issuer's policy on the card.

The card manager is an application with specific rights, which is responsible for the administration of the smart card. This component will in practice be tightly connected with the TOE, which in turn shall very likely rely on the card manager for the effective enforcing of some of its security functions. Typically the card manager shall be in charge of the life cycle of the whole card, as well as that of the installed applications (applets). The card manager should prevent that card content management (loading, installation, deletion) is carried out, for instance, at invalid states of the card or by non-authorized actors. It shall also enforce security policies established by the card issuer.



# 6.1.2 Security Objectives for the TOE from PACE Module

This section describes the security objectives for the TOE addressing the aspects of identified threats to be countered by the PACE Module of TOE and organisational security policies to be met by the PACE Module of TOE.

Note: TOE objectives naming rules for this module (OT.X) is coming from [PP\_PACE] and remains unchanged for compatibility reason.

# OT.AC\_Pers Access Control for Personalisation of TOE and Applicative data

The TOE must ensure that the TOE and Application data requiring PACE usage\* and associated TSF data can be written by authorized Personalisation Agents only in personalisation phase. The TOE and Application data requiring PACE usage (e.g. logical travel document data in EF.DG1 to EF.DG16) and associated TSF data may be written only during and cannot be changed after personalisation phase.

Application note: Application data requiring PACE usage\* for MRTD is PACE data, and MTRD data as logical travel document data in EF.DG1 to EF.DG16, the Document Security Object according to LDS [PKI]).

### **OT.Data Integrity Integrity of Data**

The TOE must ensure integrity of the User Data and the TSF-data stored on it by protecting these data against unauthorised modification (physical manipulation and unauthorised modifying). The TOE must ensure integrity of the User Data and the TSF-data during their exchange between the TOE and the terminal connected (and represented by PACE authenticated BIS-PACE) after the PACE Authentication.

## OT.Data\_Authenticity Authenticity of Data

The TOE must ensure authenticity of the User Data and the TSF-data stored on it by enabling verification of their authenticity at the terminal-side<sup>2</sup>. The TOE must ensure authenticity of the User Data and the TSF-data during their exchange between the TOE and the terminal connected (and represented by PACE authenticated BIS-PACE) after the PACE Authentication. It shall happen by enabling such a verification at the terminal-side (at receiving by the terminal) and by an active verification by the TOE itself (at receiving by the TOE)<sup>3</sup>.

### **OT.Data Confidentiality Confidentiality of Data**

The TOE must ensure confidentiality of the User Data and the TSF data by granting read access only to the PACE authenticated BIS-PACE connected. The TOE must ensure confidentiality of the User Data and the TSF-data during their exchange between the TOE and the terminal connected (and represented by PACE authenticated BIS-PACE) after the PACE Authentication.

#### OT.Identification Identification of the TOE

The TOE must provide means to store Initialisation and Pre-Personalisation Data in its non-volatile memory. The Initialisation Data must provide a unique identification of the IC during the manufacturing and the card issuing life cycle phases of the application data requiring PACE usage (e.g. travel document for MRTD). The storage of the Pre-Personalisation data includes writing of the Personalisation Agent Key(s).

### OT.Prot\_Abuse\_Func Protection against Abuse of Functionality

The TOE must prevent that functions of the TOE, which may not be used in TOE operational phase, can be abused in order (i) to manipulate or to disclose the User Data stored in the TOE, (ii) to manipulate or to disclose the TSF-data stored in the TOE, (iii) to manipulate (bypass, deactivate or modify) soft-coded security functionality of the TOE.

| OT.Prot_Inf_Leak Protection against Information Leakage |  |  |
|---|--|--|
|   |  |  |
|   |  |  |
|   |  |  |
|   |  |  |

Rev: 1.0p

Page: 47 / 107



The TOE must provide protection against disclosure of confidential User Data or/and TSF-data stored and/or processed by the travel document

- by measurement and analysis of the shape and amplitude of signals or the time between events found by measuring signals on the electromagnetic field, power consumption, clock, or I/O lines,
- by forcing a malfunction of the TOE and/or
- by a physical manipulation of the TOE.

Application note: This objective pertains to measurements with subsequent complex signal processing due to normal operation of the TOE or operations enforced by an attacker.

### OT.Prot\_Phys\_Tamper Protection against Physical Tampering

The TOE must provide protection of confidentiality and integrity of the User Data, the TSF-data and the travel document's Embedded Software by means of

- measuring through galvanic contacts representing a direct physical probing on the chip's surface except on pads being bonded (using standard tools for measuring voltage and current) or
- measuring not using galvanic contacts, but other types of physical interaction between electrical charges (using tools used in solid-state physics research and IC failure analysis),
- manipulation of the hardware and its security functionality, as well as
- controlled manipulation of memory contents (User Data, TSF-data)
- with a prior reverse-engineering to understand the design and its properties and functionality.

#### OT.Prot\_Malfunction Protection against Malfunctions

The TOE must ensure its correct operation. The TOE must prevent its operation outside the normal operating conditions where reliability and secure operation have not been proven or tested. This is to prevent functional errors in the TOE. The environmental conditions may include external energy (esp. electromagnetic) fields, voltage (on any contacts), clock frequency or temperature.

The following TOE security objectives address the aspects of identified threats to be countered involving TOE's environment.

Other security objectives for TOE from [PP\_EAC2] are specific to travel document and are not copied here.



# 6.1.3 Additional Objectives

Objectives described in this section are additional objectives related to the TOE.

## O.SpecificAPI

The TOE shall provide to application a specific API means to optimize control on sensitive operations performed by application.

TOE shall provide services for secure array management and to detect loss of data integrity and inconsistent execution flow and react against tearing or fault induction.

#### O.RND

The TOE must contribute to ensure that random numbers shall not be predictable and shall have sufficient entropy.

Rev: 1.0p

Page: 49 / 107



### 6.2 SECURITY OBJECTIVES FOR THE OPERATIONAL ENVIRONMENT

# 6.2.1 Security Objectives for the Operational Environment from Java Card System Protection Profile – Open Configuration

This section introduces the security objectives to be achieved by the environment and extracted from [PP-JCS-Open].

# **OE.VERIFICATION**

All the bytecodes shall be verified at least once, before the loading, before the installation or before the execution, depending on the card capabilities, in order to ensure that each bytecode is valid at execution time. See #.VERIFICATION for details.

Additionally the applet shall follow all recommendations, if any, mandated in the platform guidance for maintaining the isolation property of the platform.

Application Note:

Constraints to maintain the isolation property of the platform are provided by the platform developer in application development guidance. The constraints apply to all application code loaded in the platform.

#### **OE.APPLET**

No applet loaded post-issuance shall contain native methods.

#### **OE.CODE-EVIDENCE**

For application code loaded pre-issuance, evaluated technical measures implemented by the TOE or audited organizational measures must ensure that loaded application has not been changed since the code verifications required in OE.VERIFICATION.

For application code loaded post-issuance and verified off-card according to the requirements of OE.VERIFICATION, the verification authority shall provide digital evidence to the TOE that the application code has not been modified after the code verification and that he is the actor who performed code verification. For application code loaded post-issuance and partially or entirely verified on-card, technical measures must ensure that the verification required in OE.VERIFICATION are performed. On-card bytecode verifier is out of the scope of this Protection Profile.

**Application Note:** 

For application code loaded post-issuance and verified off-card, the integrity and authenticity evidence can be achieved by electronic signature of the application code, after code verification, by the actor who performed verification.

### 6.2.2 Security Objectives for the Operational Environment from PACE Module

### OE.Prot\_Logical\_Data Protection of TOE and applicative data

The inspection system of the applicative entity (e.g. receiving State or Organisation) ensures the confidentiality and integrity of the data read from the TOE and applicative data (e.g. logical travel document). The inspection system will prevent eavesdropping to their communication with the TOE before secure messaging is successfully established.

## OE.Personalisation Personalisation of TOE and application data requiring PACE usage

The Issuer must ensure that the Personalisation Agents acting on his behalf (i) establish the correct identity of the applicative user (e.g. travel document holder) and create the accurate applicative data\* and write them in TOE.

Note: in the specific case of MRTD, accurate applicative data are biographical data for the travel document), (ii) biometric reference data of the travel document holder, the initial TSF data, (the Document Security Object defined in [PKI] (in the role of a DS).



# **OE.Terminal Terminal operating**

The terminal operators must operate their terminals as follows:

- 1.) The related terminals (basic inspection systems, cf. above) are used by terminal operators and by application users (e.g.travel document presenter for MRTD) as defined in [PKI].
- 2.) The related terminals implement the terminal parts of the PACE protocol [ICAO-TR-SAC]. The PACE terminal uses randomly and (almost) uniformly selected nonces, if required by the protocols (for generating ephemeral keys for Diffie-Hellmann).
- 3.) The related terminals need not to use any own credentials.
- 4.) The related terminals and their environment must ensure confidentiality and integrity of respective data handled by them (e.g. confidentiality of the PACE passwords, integrity of PKI certificates, etc.), where it is necessary for a secure operation of the TOE according to the current ST.

### **OE.User\_Obligations User Obligations**

The application user (e.g. travel document holder) may reveal, if necessary, his or her verification values of the PACE password to an authorized person or device who definitely act according to respective regulations and are trustworthy.

Other security objectives for Operational environment from [PP\_EAC2] are specific to travel document and are not copied here.

#### 6.3 **SECURITY OBJECTIVES RATIONALE**

Security objectives rationale is not provided in version LITE.



# 7 EXTENDED COMPONENTS DEFINITION

# 7.1 EXTENDED COMPONENTS DEFINITION FROM PP\_JCS

# 7.1.1 Definition of the Family FCS\_RND

To define the IT security functional requirements of the TOE a sensitive family (FCS\_RND) of the Class FCS (cryptographic support) is defined here. This family describes the functional requirements for random number generation used for cryptographic purposes. The component FCS\_RND is not limited to generation of cryptographic keys unlike the component FCS\_CKM.1. The similar component FIA\_SOS.2 is intended for non-cryptographic use.

The family "Generation of random numbers (FCS\_RND)" is specified as follows.

## FCS\_RND Generation of random numbers

#### Family behaviour

This family defines quality requirements for the generation of random numbers which are intended to be used for cryptographic purposes.

Component levelling:

ST



FCS RND.1 Generation of random numbers requires that random numbers meet a defined quality

metric.

Management: FCS\_RND.1

There are no management activities foreseen.

Audit: FCS RND.1

There are no actions defined to be auditable.

### FCS\_RND.1 Quality metric for random numbers

Hierarchical to: No other components
Dependencies: No dependencies

FCS RND.1.1 The TSF shall provide a mechanism to generate random numbers that meet [assignment: a

defined quality metric].

# 7.2 EXTENDED COMPONENTS DEFINITION FROM PACE MODULE

This security target uses components defined as extensions to CC part 2. Some of these components are defined in protection profile [PP-IC-0084], others are defined in the protection profile [PP-EAC2].

# 7.2.1 Definition of the Family FMT LIM

The family FMT\_LIM describes the functional requirements for the Test Features of the TOE. The new functional requirements were defined in the class FMT because this class addresses the management of functions of the TSF. The examples of the technical mechanism used in the TOE show that no other class is appropriate to address the specific issues of preventing the abuse of functions by limiting the capabilities of the functions and by limiting their availability.

The family "Limited capabilities and availability (FMT\_LIM)" is specified as follows.

Ref: D1368111\_EXT\_ST\_JCS\_wtih\_PACE\_MultiAppV4 Rev : 1.0p Page : 52 / 107



# FMT\_LIM Limited capabilities and availability

### Family behavior

This family defines requirements that limit the capabilities and availability of functions in a combined manner. Note that FDP\_ACF restricts the access to functions whereas the Limited capability of this family requires the functions themselves to be designed in a specific manner.

### Component leveling:



FMT\_LIM.1 Limited capabilities requires that the TSF is built to provide only the capabilities

(perform action, gather information) necessary for its genuine purpose.

FMT LIM.2 Limited availability requires that the TSF restrict the use of functions (refer to Limited

capabilities (FMT LIM.1)). This can be achieved, for instance, by removing or by

disabling functions in a specific phase of the TOE's life-cycle.

Management: FMT\_LIM.1, FMT\_LIM.2

There are no management activities foreseen.

Audit: FMT\_LIM.1, FMT\_LIM.2

There are no actions defined to be auditable.

The TOE Functional Requirement "Limited capabilities (FMT LIM.1)" is specified as follows.

### FMT\_LIM.1 Limited capabilities

Hierarchical to: No other components

Dependencies: FMT\_LIM.2 Limited availability.

FMT\_LIM.1.1 The TSF shall be designed in a manner that limits their capabilities so that in conjunction

with "Limited availability (FMT LIM.2)" the following policy is enforced [assignment: Limited

capability and availability policy].

The TOE Functional Requirement "Limited availability (FMT LIM.2)" is specified as follows.

#### FMT\_LIM.2 Limited availability

Hierarchical to: No other components

Dependencies: FMT\_LIM.1 Limited capabilities.

FMT\_LIM.2.1 The TSF shall be designed in a manner that limits their availability so that in conjunction

with "Limited capabilities (FMT LIM.1)" the following policy is enforced [assignment: Limited

capability and availability policy].



**Application note:** The functional requirements FMT\_LIM.1 and FMT\_LIM.2 assume that there are two types of mechanisms (limited capabilities and limited availability) which together shall provide protection in order to enforce the policy. This also allows that

(i) the TSF is provided without restrictions in the product in its user environment but its capabilities are so limited that the policy is enforced

or conversely

(ii) the TSF is designed with test and support functionality that is removed from, or disabled in, the product prior to the Operational Use Phase.

The combination of both requirements shall enforce the policy.

# 7.2.2 Definition of the Family FPT\_EMS

The sensitive family FPT\_EMS (TOE Emanation) of the Class FPT (Protection of the TSF) is defined here to describe the IT security functional requirements of the TOE. The TOE shall prevent attacks against the TOE and other secret data where the attack is based on external observable physical phenomena of the TOE. Examples of such attacks are evaluation of TOE's electromagnetic radiation, simple power analysis (SPA), differential power analysis (DPA), timing attacks, etc. This family describes the functional requirements for the limitation of intelligible emanations which are not directly addressed by any other component of CC part 2 [CC-2].

The family "TOE Emanation (FPT\_EMS)" is specified as follows.

Family behaviour

This family defines requirements to mitigate intelligible emanations.

Component levelling:

FPT\_EMSEC TOE emanation 1

FPT\_EMS.1 TOE emanation has two constituents:

FPT\_EMS.1.1 Limit of Emissions requires to not emit intelligible emissions enabling access to TSF data or user data.

FPT\_EMS.1.2 Interface Emanation requires to not emit interface emanation enabling access to TSF data or user data.

Management: FPT EMS.1

There are no management activities foreseen.

Audit: FPT\_EMS.1

There are no actions defined to be auditable.

#### **FPT EMS.1 TOE Emanation**

Hierarchical to: No other components Dependencies: No dependencies.

FPT EMS.1.1 The TOE shall not emit [assignment: types of emissions] in excess of [assignment: specified

limits] enabling access to [assignment: list of types of TSF data] and [assignment: list of

types of user data].



FPT\_EMS.1.2 The TSF shall ensure [assignment: *type of users*] are unable to use the following interface [assignment: *type of connection*] to gain access to [assignment: *list of types of TSF data*] and [assignment: *list of types of user data*].

Rev: 1.0p

Page: 55 / 107



# 8 SECURITY REQUIREMENTS

### 8.1 SECURITY FUNCTIONAL REQUIREMENTS

# 8.1.1 Security Functional Requirements from PP Java Card System - Open configuration

This section states the security functional requirements for the Java Card System – Open configuration.

| Group                                 | Description   |  |
|---------------------------------------|---|--|
| Core with Logical Channels (CoreG_LC) | The CoreG_LC contains the requirements concerning the runtime environment of the Java Card System implementing logical channels. This includes the firewall policy and the requirements related to the Java Card API. Logical channels are a Java Card specification version 2.2 feature. This group is the union of requirements from the Core (CoreG) and the Logical channels (LCG) groups defined in [PP/0305]. (cf Java Card System Protection Profile Collection [PP JCS]). |  |
| Installation (InstG)                  | The InstG contains the security requirements concerning the installation of post-issuance applications. It does not address card management issues in the broad sense, but only those security aspects of the installation procedure that are related to applet execution.  |  |
| Applet deletion (ADELG)               | The ADELG contains the security requirements for erasing installed applets from the card, a feature introduced in Java Card specification version 2.2.  |  |
| 2                                     |   |  |
| Object deletion (ODELG)               | The ODELG contains the security requirements for the object deletion capability. This provides a safe memory recovering mechanism. This is a Java Card specification version 2.2 feature.   |  |
| Secure carrier (CarG)                 | The CarG group contains minimal requirements for secure downloading of applications on the card. This group contains the security requirements for preventing, in those configurations that do not support on-card static or dynamic bytecodes verification, the installation of a package that has not been bytecode verified, or that has been modified after bytecode verification.  |  |
| Smart Card Platform (SCPG)            | The SCPG group contains the security requirements for the smart card platform, that is, operating system and chip that the Java Card System is implemented upon.  |  |
| Card Manager (CMGRG)                  | The CMGRG group contains the security requirements for the card manager.  |  |
| Additional SFR (ASFR)                 | The ASFR group contains security requirements related to specific API and to random generation  |  |

The SFRs refer to all potentially applicable subjects, objects, information, operations and security attributes.

Subjects are active components of the TOE that (essentially) act on the behalf of users. The users of the TOE include people or institutions (like the applet developer, the card issuer, the verification authority), hardware (like the CAD where the card is inserted or the PCD) and software components (like the application packages installed on the card). Some of the users may just be aliases for other users. For instance, the verification authority in charge of the bytecode verification of the applications may be just an alias for the card issuer. Subjects (prefixed with an "S") are described in the following table:

| Subject  | Description  |
|----------|--|
| S.ADEL   | The applet deletion manager which also acts on behalf of the card issuer. It may be an applet ([JCRE222], §11), but its role asks anyway for a specific treatment from the security viewpoint. This subject is unique and is involved in the ADEL security policy defined in §8.1.1.3. |
| S.APPLET | Any applet instance.   |



| Subject     | Description   |
|-------------|---|
| S.BCV       | The bytecode verifier (BCV), which acts on behalf of the verification authority who is in charge of the bytecode verification of the packages. This subject is involved in the PACKAGE LOADING security policy defined in §8.1.1.6. |
| S.CAD       | The CAD represents off-card entity that communicates with the S.INSTALLER.  |
| S.INSTALLER | The installer is the on-card entity which acts on behalf of the card issuer. This subject is involved in the loading of packages and installation of applets.   |
| S.JCRE      | The runtime environment in which Java programs in a smart card are executed.  |
| S.JCVM      | The bytecode interpreter that enforces the firewall at runtime.   |
| S.LOCAL     | Operand stack of a JCVM frame, or local variable of a JCVM frame containing an object or an array of references.  |
| S.MEMBER    | Any object's field, static field or array position.   |
| S.PACKAGE   | A package is a namespace within the Java programming language that may contain classes and interfaces, and in the context of Java Card technology, it defines either a user library, or one or several applets.                     |

Objects (prefixed with an "O") are described in the following table:

| Object       | Description   |
|--------------|---|
| O.APPLET     | Any installed applet, its code and data.  |
| O.CODE_PKG   | The code of a package, including all linking information. On the Java Card platform, a package is the installation unit.                              |
| O.JAVAOBJECT | Java class instance or array. It should be noticed that KEYS, PIN, arrays and applet instances are specific objects in the Java programming language. |

Information (prefixed with an "I") is described in the following table:

| Information | Description   |
|-------------|---|
| I.APDU      | Any APDU sent to or from the card through the communication channel.  |
| I.DATA      | JCVM Reference Data: objectref addresses of APDU buffer, JCRE-owned instances of APDU class and byte array for install method |

Security attributes linked to these subjects, objects and information are described in the following table with their values (used in enforcing the SFRs):

| Security attribute       | Description/Value  |  |  |
|--------------------------|--|--|--|
| Active Applets           | The set of the active applets' AIDs. An active applet is an applet that is selected on at least one of the logical channels. |  |  |
| Applet Selection Status  | "Selected" or "Deselected"   |  |  |
| Applet's version number  | The version number of an applet (package) indicated in the export file   |  |  |
| Class                    | Identifies the implementation class of the remote object.  |  |  |
| Context                  | Package AID, or "Java Card RE"   |  |  |
| Currently Active Context | Package AID, or "Java Card RE"   |  |  |
| Dependent package AID    | Allows the retrieval of the Package AID and Applet's version number ([JCVM222], §4.5.2).                                     |  |  |
| ExportedInfo             | Boolean (Indicates whether the remote object is exportable or not).  |  |  |
| Identifier               | The Identifier of a remote object or method is a number that uniquely identifies a remote object or method, respectively.    |  |  |
| LC Selection Status      | Multiselectable, Non-multiselectable or "None".  |  |  |
| LifeTime                 | CLEAR_ON_DESELECT or PERSISTENT (*).   |  |  |



| Security attribute      | Description/Value  |  |
|-------------------------|--|--|
| Owner                   | The Owner of an object is either the applet instance that created the object or the package (library) where it has been defined (these latter objects can only be arrays that initialize static fields of the package). The owner of a remote object is the applet instance that created the object. |  |
| Package AID             | The AID of each package indicated in the export file   |  |
| Registered applets      | The set of AID of the applet instance registered on the card   |  |
|                         |  |  |
| ResidentPackages        | The set of AIDs of the packages already loaded on the card   |  |
|                         |  |  |
| Selected Applet Context | Package AID, or "None"   |  |
| Sharing                 | Standards, SIO, Java Card RE entry point, or global array  |  |
| Static References       | Static fields of a package may contain references to objects. The Static References attribute records those references.  |  |

<sup>(\*)</sup> Transient objects of type CLEAR\_ON\_RESET behave like persistent objects in that they can be accessed only when the Currently Active Context is the object's context.

Operations (prefixed with "OP") are described in the following table. Each operation has a specific number of parameters given between brackets, among which there is the "accessed object", the first one, when applicable. Parameters may be seen as security attributes that are under the control of the subject performing the operation.

| Operation                                      | Description  |
|--|--|
| OP.ARRAY_ACCESS(O.JAVAOBJECT, field)           | Read/Write an array component.   |
| OP.CREATE(Sharing, LifeTime) (*)               | Creation of an object (new or makeTransient call).   |
| OP.DELETE_APPLET(O.APPLET,)                    | Delete an installed applet and its objects, either logically or physically.  |
| OP.DELETE_PCKG(O.CODE_PKG,)                    | Delete a package, either logically or physically.  |
| OP.DELETE_PCKG_APPLET(O.CODE_PKG,)             | Delete a package and its installed applets, either logically or physically.  |
| OP.INSTANCE_FIELD(O.JAVAOBJECT, field)         | Read/Write a field of an instance of a class in the Java programming language  |
| OP.INVK_VIRTUAL(O.JAVAOBJECT, method, arg1,)   | Invoke a virtual method (either on a class instance or an array object)  |
| OP.INVK_INTERFACE(O.JAVAOBJECT, method, arg1,) | Invoke an interface method.  |
| OP.JAVA()                                      | Any access in the sense of [JCRE222], §6.2.8. It stands for one of the operations OP.ARRAY_ACCESS, OP.INSTANCE_FIELD, OP.INVK_INTERFACE, |
|  | OP.INVK_INTERFACE, OP.THROW, OP.TYPE_ACCESS.   |
| OP.PUT(S1,S2,I)                                | Transfer a piece of information I from S1 to S2.   |
|  |  |
| OP.THROW(O.JAVAOBJECT)                         | Throwing of an object (athrow, see [JCRE222],§6.2.8.7)   |
| OP.TYPE_ACCESS(O.JAVAOBJECT, class)            | Invoke checkcast or instanceof on an object in order to access to classes (standard or shareable interfaces objects).                    |



(\*) For this operation, there is no accessed object. This rule enforces that shareable transient objects are not allowed. For instance, during the creation of an object, the JavaCardClass attribute's value is chosen by the creator.



# 8.1.1.1 CoreG\_LC Security Functional Requirements

This group is focused on the main security policy of the Java Card System, known as the firewall. This policy essentially concerns the security of installed applets. The policy focuses on the execution of bytecodes.

# 8.1.1.1.1 Firewall Policy

### FDP\_ACC.2/FIREWALL Complete access control

FDP\_ACC.2.1/FIREWALL The TSF shall enforce the FIREWALL access control SFP on S.PACKAGE, S.JCRE, S.JCVM, O.JAVAOBJECT and all operations among subjects and objects covered by the SFP.

#### Refinement:

The operations involved in the policy are:

- OP.CREATE,
- OP.INVK INTERFACE,
- OP.INVK VIRTUAL,
- OP.JAVA,
- OP.THROW,
- OP.TYPE ACCESS.

**FDP\_ACC.2.2/FIREWALL** The TSF shall ensure that all operations between any subject controlled by the TSF and any object controlled by the TSF are covered by an access control SFP. Application note:

Accessing array's components of a static array, and more generally fields and methods of static objects, is an access to the corresponding O.JAVAOBJECT.

### FDP\_ACF.1/FIREWALL Security attribute based access control

**FDP\_ACF.1.1/FIREWALL** The TSF shall enforce the **FIREWALL access control SFP** to objects based on the following:

| Subject/Object | Attributes                              |  |
|----------------|---|--|
| S.PACKAGE      | LC Applet Selection Status              |  |
| S.JCVM         | ActiveApplets, Currently Active Context |  |
| S.JCRE         | Selected Applet Context                 |  |
| O.JAVAOBJECT   | Sharing, Context, LifeTime              |  |

**FDP\_ACF.1.2/FIREWALL** The TSF shall enforce the following rules to determine if an operation among controlled subjects and controlled objects is allowed:

- R.JAVA.1 ([JCRE222]§6.2.8) An S.PACKAGE may freely perform any of OP.ARRAY\_ACCESS, OP.INSTANCE\_FIELD, OP.INVK\_VIRTUAL, OP.INVK\_INTERFACE, OP.THROW or OP.TYPE\_ACCESS upon any O.JAVAOBJECT whose Sharing attribute has value "JCRE entry point" or "global array".
- R.JAVA.2 ([JCRE222]§6.2.8) An S.PACKAGE may freely perform any of OP.ARRAY\_ACCESS, OP.INSTANCE\_FIELD, OP.INVK\_VIRTUAL, OP.INVK\_INTERFACE or OP.THROW upon any O.JAVAOBJECT whose Sharing attribute has value "Standard" and whose Lifetime attribute has value "PERSISTENT" only if O.JAVAOBJECT's Context attribute has the same value as the active context.
- R.JAVA.3 ([JCRE222]§6.2.8.10) An S.PACKAGE may perform OP.TYPE\_ACCESS upon an O.JAVAOBJECT whose Sharing attribute has value "SIO" only if O.JAVAOBJECT is being cast into



(checkcast) or is being verified as being an instance of (instanceof) an interface that extends the Shareable interface.

- R.JAVA.4 ([JCRE222], §6.2.8.6,) An S.PACKAGE may perform OP.INVK\_INTERFACE upon an O.JAVAOBJECT whose Sharing attribute has the value "SIO", and whose Context attribute has the value "Package AID", only if the invoked interface method extends the Shareable interface and one of the following applies:
  - (a) The value of the attribute Selection Status of the package whose AID is "Package AID" is "Multiselectable".
  - (b) The value of the attribute Selection Status of the package whose AID is "Package AID' is "Non-multiselectable", and either "Package AID" is the value of the currently selected applet or otherwise "Package AID" does not occur in the attribute ActiveApplets.
- R.JAVA.5 An S.PACKAGE may perform an OP.CREATE only if the value of the Sharing parameter(\*) is "Standard".

**FDP\_ACF.1.3/FIREWALL** The TSF shall explicitly authorize access of subjects to objects based on the following additional rules:

- 1) The subject S.JCRE can freely perform OP.JAVA(...) and OP.CREATE, with the exception given in FDP\_ACF.1.4/FIREWALL, provided it is the Currently Active Context.
- 2) The only means that the subject S.JCVM shall provide for an application to execute native code is the invocation of a Java Card API method (through OP.INVK\_INTERFACE or OP.INVK\_VIRTUAL).

**FDP\_ACF.1.4/FIREWALL** The TSF shall explicitly deny access of subjects to objects based on the following additional rules:

- 1) Any subject with OP.JAVA upon an O.JAVAOBJECT whose LifeTime attribute has value "CLEAR\_ON\_DESELECT" if O.JAVAOBJECT's Context attribute is not the same as the Selected Applet Context.
- 2) Any subject attempting to create an object by the means of OP.CREATE and a "CLEAR\_ON\_DESELECT" LifeTime parameter if the active context is not the same as the Selected Applet Context.

#### Application note:

In the case of an array type, fields are components of the array ([JVM], §2.14, §2.7.7), as well as the length; the only methods of an array object are those inherited from the Object class. The Sharing attribute defines four categories of objects:

- Standard ones, whose both fields and methods are under the firewall policy,
- Shareable interface Objects (SIO), which provide a secure mechanism for inter-applet communication.
- JCRE entry points (Temporary or Permanent), who have freely accessible methods but protected fields.
- Global arrays, having both unprotected fields (including components; refer to JavaCardClass discussion above) and methods.

When a new object is created, it is associated with the Currently Active Context. But the object is owned by the applet instance within the Currently Active Context when the object is instantiated ([JCRE222], §6.1.3). An object is owned by an applet instance, by the JCRE or by the package library where it has been defined (these latter objects can only be arrays that initialize static fields of packages).



([JCRE222], Glossary) Selected Applet Context. The Java Card RE keeps track of the currently selected Java Card applet. Upon receiving a SELECT command with this applet's AID, the Java Card RE makes this applet the Selected Applet Context. The Java Card RE sends all APDU commands to the Selected Applet Context. While the expression "Selected Applet Context" refers to a specific installed applet, the relevant aspect to the policy is the context (package AID) of the selected applet. In this policy, the "Selected Applet Context" is the AID of the selected package.

([JCRE222], §6.1.2.1) At any point in time, there is only one active context within the Java Card VM (this is called the Currently Active Context).

The invocation of static methods (or access to a static field) is not considered by this policy, as there are no firewall rules. They have no effect on the active context as well and the "acting package" is not the one to which the static method belongs to in this case.

The Java Card platform, version 2.2.x introduces the possibility for an applet instance to be selected on multiple logical channels at the same time, or accepting other applets belonging to the same package being selected simultaneously. These applets are referred to as multiselectable applets. Applets that belong to a same package are either all multiselectable or not ([JCVM222], §2.2.5). Therefore, the selection mode can be regarded as an attribute of packages. No selection mode is defined for a library package.

An applet instance will be considered an active applet instance if it is currently selected in at least one logical channel. An applet instance is the currently selected applet instance only if it is processing the current command. There can only be one currently selected applet instance at a given time. ([JCRE222], §4).

#### FDP IFC.1/JCVM Subset information flow control

FDP\_IFC.1.1/JCVM The TSF shall enforce the JCVM information flow control SFP on S.JCVM, S.LOCAL, S.MEMBER, I.DATA and OP.PUT (S1, S2, I).

### Application note:

References of temporary Java Card RE entry points, which cannot be stored in class variables, instance variables or array components, are transferred from the internal memory of the Java Card RE (TSF data) to some stack through specific APIs (Java Card RE owned exceptions) or Java Card RE invoked methods (such as the process (APDU apdu)); these are causes of OP.PUT (S1, S2, I) operations as well.

### FDP IFF.1/JCVM Simple security attributes

**FDP\_IFF.1.1/JCVM** The TSF shall enforce the **JCVM information flow control SFP** based on the following types of subject and information security attributes:

| Subject / Information | Description               |
|-----------------------|---------------------------|
| S.JCVM                | Currently active context. |

**FDP\_IFF.1.2/JCVM** The TSF shall permit an information flow between a controlled subject and controlled information via a controlled operation if the following rules hold:

- An operation OP.PUT (S1, S.MEMBER, I) is allowed if and only if the active context is "Java Card RE":
- Other OP.PUT operations are allowed regardless of the Currently Active Context's value.

FDP IFF.1.3/JCVM The TSF shall enforce no additional information flow control SFP rules.

FDP\_IFF.1.4/JCVM The TSF shall explicitly authorize an information flow based on the following rules: no additional information flow control SFP rules.



FDP\_IFF.1.5/JCVM The TSF shall explicitly deny an information flow based on the following rules: no additional information flow control SFP rules.

#### FDP RIP.1/OBJECTS Subset residual information protection

**FDP\_RIP.1.1/OBJECTS** The TSF shall ensure that any previous information content of a resource is made unavailable upon the **allocation of the resource to** the following objects: **class instances and arrays**.

### FMT\_MSA.1/JCRE Management of security attributes

FMT\_MSA.1.1/JCRE The TSF shall enforce the FIREWALL access control SFP to restrict the ability to modify the security attributes the selected applet Context security attribute to the Java Card RE (S.JCRE). Application note:

The modification of the Selected Applet Context is performed in accordance with the rules given in [JCRE222], §4 and [JCVM222], §3.4.

#### FMT\_MSA.1/JCVM Management of security attributes

FMT\_MSA.1.1/JCVM The TSF shall enforce the FIREWALL access control SFP and the JCVM information flow control SFP to restrict the ability to modify the security attributes the currently active context and the Active Applets security attributes to the Java Card VM (S.JCVM).

Application note:

The modification of the Selected Applet Context is performed in accordance with the rules given in [JCRE222], §4 and [JCVM222], §3.4.

#### FMT\_MSA.2/FIREWALL\_JCVM Secure security attributes

FMT\_MSA.2.1/FIREWALL\_JCVM The TSF shall ensure that only secure values are accepted for all the security attributes of subjects and objects defined in the FIREWALL access control SFP and the JCVM information flow control SFP.

### FMT\_MSA.3/FIREWALL Static attribute initialization

**FMT\_MSA.3.1/FIREWALL** The TSF shall enforce the **FIREWALL** access control **SFP** to provide **restrictive** default values for security attributes that are used to enforce the SFP.

**FMT\_MSA.3.2/FIREWALL** The TSF shall not allow **any role** to specify alternative initial values to override the default values when an object or information is created.

# FMT\_MSA.3/JCVM Static attribute initialization

**FMT\_MSA.3.1/JCVM** The TSF shall enforce the **JCVM information flow control SFP** to provide **restrictive** default values for security attributes that are used to enforce the SFP.

**FMT\_MSA.3.2/JCVM** The TSF shall not allow **any role** to specify alternative initial values to override the default values when an object or information is created.

#### FMT\_SMR.1/JCRE Security roles



FMT\_SMR.1.1/JCRE The TSF shall maintain the roles:

- the Java Card RE (JCRE).
- the Java Card VM (JCVM).

FMT\_SMR.1.2/JCRE The TSF shall be able to associate users with roles.

### FMT\_SMF.1/CORE\_LC Specification of Management Functions

FMT\_SMF.1.1/Core\_LC The TSF shall be capable of performing the following management functions:

Modify the Currently Active Context, the Selected Applet Context, and the Active Applets

## 8.1.1.1.2 Application Programming Interface

The following SFRs are related to the Java Card API.

The execution of the additional native code is not within the TSF. Nevertheless, access to API native methods from the Java Card System is controlled by TSF because there is no difference between native and interpreted methods in the interface or the invocation mechanism.

### FCS\_CKM.1 Cryptographic key generation

FCS\_CKM.1.1 The TSF shall generate cryptographic keys in accordance with a specified cryptographic key generation algorithm [assignment: cryptographic key generation algorithm] and specified cryptographic key sizes [assignment: cryptographic key sizes] that meet the following: [assignment: list of standards].

| Iteration | Algorithm                   | Key size                               | Standards                  |
|-----------|-----------------------------|--|----------------------------|
| /RSA Std  | RSA standard key generation | 1024, 1536, 2048,                      | ANSI X9.31                 |
| /RSA CRT  | RSA CRT key generation      | 1024, 1536, 2048,                      | ANSI X9.31                 |
| /GP       | GP session keys             | 112 (for SCP01, SCP02)                 | [GP221] (for SCP01, SCP02) |
|           |                             | 128,192, 256 (for SCP03)               | [GP221] (for SCP03)        |
| /ECFP     | ECC key generation          | 160, 192, 224, 256, 320, 384, 512, 521 | ANSI X9.62                 |
| /ECDH     | EC Diffie-Hellman           | 160, 192, 224, 256, 320, 384, 512, 521 | ANSI X9.63                 |
| /DHGen    | DH key generation           | 1024, 1280 ,1536,<br>2048              | ANSI X9.42                 |
| /DH       | DH key exchange             | 1024, 1280,1536,<br>2048               | ANSI X9.42                 |

### Application note:

• The keys are generated and diversified in accordance with [JCAPI304] specification in classes KeyBuilder and KeyPair (at least Session key generation).



# FCS\_CKM.2 Cryptographic key distribution

FCS\_CKM.2.1 The TSF shall distribute cryptographic keys in accordance with a specified cryptographic key distribution method [assignment: cryptographic key distribution method] that meets the following: [assignment: list of standards].

| iteration | Distribution method | standards |
|-----------|---------------------|-----------|
| /RSA      | JC API setkey()     | none      |
| /TDES     | JC API setkey()     | none      |
| /AES      | JC API setkey()     | none      |
| /ECFP     | JC API setkey()     | none      |
| /DH       | JC API setkey()     | none      |

## FCS\_CKM.3 Cryptographic key access

FCS\_CKM.3.1 The TSF shall perform [assignment: type of cryptographic key access] in accordance with a specified cryptographic key access method [assignment: cryptographic key access method] that meets the following: [assignment: list of standards].

| iteration | Key access method | standards |
|-----------|-------------------|-----------|
| /RSA      | JC API getkey()   | none      |
| /TDES     | JC API getkey()   | none      |
| /AES      | JC API getkey()   | none      |
| /ECFP     | JC API getkey()   | none      |
| /DH       | JC API getkey()   | none      |

### FCS\_CKM.4 Cryptographic key destruction

FCS\_CKM.4.1 The TSF shall destroy cryptographic keys in accordance with a specified cryptographic key destruction method physical irreversible destruction of the stored key value that meets the following: No standard.

Application note:

ST

• The keys are reset in accordance with [JCAPI304] in class Key with the method clearKey(). Any access to a cleared key attempting to use it for ciphering or signing shall throw an exception.

### FCS\_COP.1 Cryptographic operation

FCS\_COP.1.1 The TSF shall perform [assignment: list of cryptographic operations] in accordance with a specified cryptographic algorithm [assignment: cryptographic algorithm] and cryptographic key sizes [assignment: cryptographic key sizes] that meet the following: [assignment: list of standards].

| Iteration | operation                | algorithm          | Key size   | Standards   |
|-----------|--------------------------|--------------------|--|---|
| /RSA-SIGN | signature & verification | RSA (STD ) RSA CRT | 1024, 1152, 1280,<br>1536 and 2048<br>3072, 4096 | [ISO9796-2] RSA SHA<br>PKCS#1<br>RSA SHA PKCS#1 PSS |

Rev: 1.0p

Page: 65 / 107

Ref: D1368111\_EXT\_ST\_JCS\_wtih\_PACE\_MultiAppV4



| /RSA-<br>CIPHER          | Encryption & decryption               | RSA (STD ) RSA CRT | 1024, 1152, 1280,<br>1536 and 2048<br>3072, 4096 | [ISO9796-2] RSA SHA<br>PKCS#1   |
|--------------------------|---------------------------------------|--------------------|--|---|
| /ECC-SIGN                | signature & verification              | ECC                | 160, 192, 224,<br>256, 320, 384,<br>512, 521     | [TR-03111] ECDSA SHA  |
| /TDES-<br>CIPHER         | Encryption & decryption               | TDES               | 112<br>168                                       | [SP800-67] [ISO9797-1]<br>DES NOPAD<br>DES PKCS#5<br>DES 9797 M1 M2                                       |
| /AES-<br>CIPHER          | Encryption & decryption               | AES                | 128, 192, 256                                    | [FIPS197] AES 128<br>NOPAD  |
| /AES-<br>CIPHER<br>FAST  | Encryption & decryption               | AES                | 128, 192, 256                                    | [FIPS197] AES 128<br>NOPAD  |
| /TDES-<br>CIPHER<br>FAST | Encryption & decryption               | TDES               | 112<br>168                                       | [SP800-67] [ISO9797-1]<br>DES NOPAD<br>DES PKCS#5<br>DES 9797 M1 M2                                       |
| /TDES-MAC                | Signature,<br>Verification            | TDES               | 112 168  | [SP800-67] [ISO9797-1] DES MAC ISO9797-1 M1 M2 Alog3 DES MAC NOPAD DES MAC PKCS#5                         |
| /TDES-MAC<br>FAST        | Signature,<br>Verification            | TDES               | 112 168  | [SP800-67] [ISO9797-1] DES MAC ISO9797-1 M1 M2 Alog3 DES MAC NOPAD DES MAC PKCS#5                         |
| /AES-MAC                 | Signature,<br>Verification            | AES                | 128, 192, 256                                    | [FIPS197] AES 128<br>NOPAD; SP800-38B   |
| /AES-MAC<br>FAST         | Signature,<br>Verification            | AES                | 128, 192, 256                                    | [FIPS197] AES 128<br>NOPAD; SP800-38B   |
| /AES-CMAC<br>FAST        | Signature,<br>Verification            | AES                | 128, 192, 256                                    | SP800-38B   |
| /SHA                     | Hashing                               | Hashing            | SHA-1, SHA-224,<br>SHA-256, SHA-<br>384, SHA-512 | NA  |
| /DH-PACE                 | Integrited Mapping<br>Generic Mapping | DH                 | 1024, 2048                                       | ISO/IEC JTC1 SC17<br>WG3/TF5 'Supplemental<br>Access Control for<br>Machine Readable Travel<br>Documents' |
| /ECC-PACE                | Integrited Mapping<br>Generic Mapping | ECC                | 160, 192, 224,<br>256, 320, 384,<br>512, 521     | ISO/IEC JTC1 SC17<br>WG3/TF5 'Supplemental<br>Access Control for<br>Machine Readable Travel<br>Documents' |



### FDP\_RIP.1/ABORT Subset residual information protection

**FDP\_RIP.1.1/ABORT** The TSF shall ensure that any previous information content of a resource is made unavailable upon the **deallocation of the resource from** the following objects: **any reference to an object instance created during an aborted transaction**.

### FDP\_RIP.1/APDU Subset residual information protection

**FDP\_RIP.1.1/APDU** The TSF shall ensure that any previous information content of a resource is made unavailable upon the **allocation of the resource to** the following objects: **the APDU buffer**.

### FDP\_RIP.1/bArray Subset residual information protection

**FDP\_RIP.1.1/bArray** The TSF shall ensure that any previous information content of a resource is made unavailable upon the **deallocation of the resource from** the following objects: **the bArray object**.

### FDP\_RIP.1/KEYS Subset residual information protection

**FDP\_RIP.1.1/KEYS** The TSF shall ensure that any previous information content of a resource is made unavailable upon the **deallocation of the resource from** the following objects: **the cryptographic buffer (D.CRYPTO)**.

#### FDP RIP.1/TRANSIENT Subset residual information protection

**FDP\_RIP.1.1/TRANSIENT** The TSF shall ensure that any previous information content of a resource is made unavailable upon the **deallocation of the resource from** the following objects: **any transient object**.

### FDP\_ROL.1/FIREWALL Basic rollback

FDP\_ROL.1.1/FIREWALL The TSF shall enforce the FIREWALL access control SFP and the JCVM information flow control SFP to permit the rollback of the operations OP.JAVA and OP.CREATE on the O.JAVAOBJECTs.

FDP\_ROL.1.2/FIREWALL The TSF shall permit operations to be rolled back within the scope of a select(), deselect(), process(), install() or uninstall() call, notwithstanding the restrictions given in [JCRE222], §7.7, within the bounds of the Commit Capacity ([JCRE222], §7.8), and those described in [JCAPI222].

#### 8.1.1.1.3 Card Security Management

### FAU\_ARP.1 Security alarms

FAU\_ARP.1.1 The TSF shall take the following actions:

- throw an exception,
- or lock the card session
- or reinitialize the Java Card System and its data

upon detection of a potential security violation.



#### Refinement:

The TOE detects the following potential security violation:

- CAP file inconsistency
- Applet life cycle inconsistency
- Card Manager life cycle inconsistency
- Card tearing (unexpected removal of the Card out of the CAD) and power failure
- Abortion of a transaction in an unexpected context (see abortTransaction(), [JCAPI222] and ([JCRE222], §7.6.2)
- Violation of the Firewall or JCVM SFPs
- Unavailability of resources
- Array overflow
- Random trap detection

### FDP\_SDI.2 Stored data integrity monitoring and action

**FDP\_SDI.2.1** The TSF shall monitor user data stored in containers controlled by the TSF for **integrity errors** on all objects, based on the following attributes: **integrity-sensitive data**.

FDP\_SDI.2.2 Upon detection of a data integrity error, the TSF shall

Prevent the use of modified data

Raise an exception

#### Application note:

Cryptographic keys, PINs, applets, and softmasks have the **integrity-sensitive data** attribute when they are stored in EEPROM.

#### FPR UNO.1 Unobservability

FPR\_UNO.1.1 The TSF shall ensure that unauthorized users are unable to observe the operation cryptographic operations / comparisons operations on Key values / PIN values by S.JCRE, S.Applet.

# FPT\_FLS.1/JCS Failure with preservation of secure state

FPT\_FLS.1.1/JCS The TSF shall preserve a secure state when the following types of failures occur: those associated to the potential security violations described in FAU ARP.1.

#### Application note:

 The Java Card RE Context is the Current context when the Java Card VM begins running after a card reset ([JCRE222], §6.2.3) or after a proximity card (PICC) activation sequence ([JCRE222]). Behavior of the TOE on power loss and reset is described in [JCRE222], §3.6, and §7.1. Behavior of the TOE on RF signal loss is described in [JCRE222], §3.6.2.

### FPT\_TDC.1 Inter-TSF basic TSF data consistency

**FPT\_TDC.1.1** The TSF shall provide the capability to consistently interpret **the CAP files**, **the bytecode and its data argument**, when shared between the TSF and another trusted IT product.

#### FPT TDC.1.2 The TSF shall use

• The rules defined in [JCVM222] specification;

Ref: D1368111\_EXT\_ST\_JCS\_wtih\_PACE\_MultiAppV4 Rev : 1.0p Page : 68 / 107



- The API tokens defined in the export files of reference implementation
- The rules defined in ISO 7816-6
- The rules defined in [GP221] specification

when interpreting the TSF data from another trusted IT product.

#### 8.1.1.1.4 AID Management

#### FIA ATD.1/AID User attribute definition

#### FIA ATD.1/AID User attribute definition

FIA ATD.1.1/AID The TSF shall maintain the following list of security attributes belonging to individual users:

- package AID
- Applet's version number
- · registered applet's AID
- applet selection status ([JCVM222], §6.5).

### Application note:

• "Individual users" stands for applets.

### FIA\_UID.2/AID User identification before any action

**FIA\_UID.2.1/AID** The TSF shall require each user to be successfully identified before allowing any other TSF-mediated actions on behalf of that user.

#### Application notes:

- By users here it must be understood the ones associated to the packages (or applets) that act as subjects of policies. In the Java Card System, every action is always performed by an identified user interpreted here as the currently selected applet or the package that is the subject's owner. Means of identification are provided during the loading procedure of the package and the registration of applet instances.
- The role Java Card RE defined in FMT\_SMR.1/JCRE is attached to an IT security function rather than to a "user" of the CC terminology. The Java Card RE does not "identify" itself with respect to the TOE, but it is a part of it.

## FIA\_USB.1/AID User-subject binding

**FIA\_USB.1.1/AID** The TSF shall associate the following user security attributes with subjects acting on the behalf of that user: **Package AID**.

**FIA\_USB.1.2/AID** The TSF shall enforce the following rules on the initial association of user security attributes with subjects acting on the behalf of users:

- Initial applet selection is performed as described in [JCRE222]§4
- The default applet depends on personalization.

**FIA\_USB.1.3/AID** The TSF shall enforce the following rules governing changes to the user security attributes associated with subjects acting on the behalf of users:

 Applet selection is performed after a successful SELECT FILE command as described in [JCRE222]§4.



### Application note:

• The user is the applet and the subject is the S.PACKAGE. The subject security attribute "Context" shall hold the user security attribute "package AID".

# FMT\_MTD.1/JCRE Management of TSF data

FMT\_MTD.1.1/JCRE The TSF shall restrict the ability to modify the list of registered applets' AIDs to the JCRE.

# FMT\_MTD.3/JCRE Secure TSF data

**FMT\_MTD.3.1/JCRE** The TSF shall ensure that only secure values are accepted for **the AIDs of registered applets**.

Page: 70 / 107

Rev: 1.0p



# 8.1.1.2 INSTG Security Functional Requirements

This group combines the SFRs related to the installation of the applets, which addresses security aspects outside the runtime. The installation of applets is a critical phase, which lies partially out of the boundaries of the firewall, and therefore requires specific treatment. In this ST, loading a package or installing an applet modeled as an importation of user data (that is, user application's data) with its security attributes (such as the parameters of the applet used in the firewall rules).

### FDP\_ITC.2/Installer Import of user data with security attributes

**FDP\_ITC.2.1/Installer** The TSF shall enforce the **PACKAGE LOADING information flow control SFP** when importing user data, controlled under the SFP, from outside of the TOE. Application note:

 The most common importation of user data is package loading and applet installation on the behalf of the installer. Security attributes consist of the shareable flag of the class component, AID and version numbers of the package, maximal operand stack size and number of local variables for each method, and export and import components (accessibility).

FDP ITC.2.2/Installer The TSF shall use the security attributes associated with the imported user data.

**FDP\_ITC.2.3/Installer** The TSF shall ensure that the protocol used provides for the unambiguous association between the security attributes and the user data received. Application note:

• The format of the CAP file is precisely defined in Sun's specification ([JCVM222]); it contains the user data (like applet's code and data) and the security attribute altogether. Therefore there is no association to be carried out elsewhere.

**FDP\_ITC.2.4/Installer** The TSF shall ensure that interpretation of the security attributes of the imported user data is as intended by the source of the user data. Application note:

• Each package contains a package Version attribute, which is a pair of major and minor version numbers ([JCVM222], §4.5). With the AID, it describes the package defined in the CAP file. When an export file is used during preparation of a CAP file, the versions numbers and AIDs indicated in the export file are recorded in the CAP files ([JCVM222], §4.5.2): the dependent packages Versions and AIDs attributes allow the retrieval of these identifications.. Implementation-dependent checks may occur on a case-by-case basis to indicate that package files are binary compatibles. However, package files do have "package Version Numbers" ([JCVM222]) used to indicate binary compatibility or incompatibility between successive implementations of a package, which obviously directly concern this requirement.

**FDP\_ITC.2.5/Installer** The TSF shall enforce the following rules when importing user data controlled under the SFP from outside the TOE:

A package may depend on (import or use data from) other packages already installed. This dependency is explicitly stated in the loaded package in the form of a list of package AIDs. The loading is allowed only if, for each dependent package, its AID attribute is equal to a resident package AID attribute, the major (minor) Version attribute associated to the former is equal (less than or equal) to the major (minor) Version attribute associated to the latter ([JCVM222],§4.5.2).

# FMT\_SMR.1/Installer Security roles



FMT\_SMR.1.1/Installer The TSF shall maintain the roles: the installer.

FMT\_SMR.1.2/Installer The TSF shall be able to associate users with roles.

## FPT\_FLS.1/Installer Failure with preservation of secure state

FPT\_FLS.1.1/Installer The TSF shall preserve a secure state when the following types of failures occur: the installer fails to load/install a package/applet as described in [JCRE222] §11.1.4.

#### FPT\_RCV.3/Installer Automated recovery without undue loss

**FPT\_RCV.3.1/Installer** When automated recovery from **[none]** is not possible, the TSF shall enter a maintenance mode where the ability to return to a secure state is provided. Application note:

The TOE has no maintenance mode.

FPT\_RCV.3.2/Installer For [Failure during applet loading, installation and deletion; sensitive data loading], the TSF shall ensure the return of the TOE to a secure state using automated procedures.

**FPT\_RCV.3.3/Installer** The functions provided by the TSF to recover from failure or service discontinuity shall ensure that the secure initial state is restored without exceeding **[none]** for loss of TSF data or objects under the control of the TSF.

**FPT\_RCV.3.4/Installer** The TSF shall provide the capability to determine the objects that were or were not capable of being recovered.



## 8.1.1.3 ADELG Security Functional Requirements

This group consists of the SFRs related to the deletion of applets and/or packages, enforcing the applet deletion manager (ADEL) policy on security aspects outside the runtime. Deletion is a critical phase and therefore requires specific treatment.

#### FDP ACC.2/ADEL Complete access control

FDP\_ACC.2.1/ADEL The TSF shall enforce the ADEL access control SFP on S.ADEL, S.JCRE, S.JCVM, O.JAVAOBJECT, O.APPLET and O.CODE\_PKG and all operations among subjects and objects covered by the SFP.

#### Refinement:

The operations involved in the policy are:

- OP.DELETE\_APPLET,
- o OP.DELETE\_PCKG,
- o OP.DELETE\_PCKG\_APPLET.

**FDP\_ACC.2.2/ADEL** The TSF shall ensure that all operations between any subject controlled by the TSF and any object controlled by the TSF are covered by an access control SFP.

#### FDP\_ACF.1/ADEL Security attribute based access control

FDP ACF.1.1/ADEL The TSF shall enforce the ADEL access control SFP to objects based on the following:

| Subject/Object | Attributes   |
|----------------|--|
| S.JCVM         | Active Applets   |
| S.JCRE         | Selected Applet Context, Registered Applets, Resident Packages |
| O.CODE_PKG     | Package AID, Dependent Package AID, Static References          |
| O.APPLET       | Applet Selection Status  |
| O.JAVAOBJECT   | Owner, Remote  |

**FDP\_ACF.1.2/ADEL** The TSF shall enforce the following rules to determine if an operation among controlled subjects and controlled objects is allowed:

In the context of this policy, an object O is reachable if and only if one of the following conditions holds:

- (1) the owner of O is a registered applet instance A (O is reachable from A),
- (2) a static field of a resident package P contains a reference to O (O is reachable from P),
- (3) there exists a valid remote reference to O (O is remote reachable), and
- (4) there exists an object O' that is reachable according to either (1) or (2) or (3) above and O' contains a reference to O (the reachability status of O is that of O').

The following access control rules determine when an operation among controlled subjects and objects is allowed by the policy:

**R.JAVA.14** ([JCRE222], §11.3.4.1, Applet Instance Deletion). The S.ADEL may perform OP.DELETE\_APPLET upon an O.APPLET only if,

- (1) S.ADEL is currently selected,
- (2) There is no instance in the context of O.APPLET that is active in any logical channel and
- (3) there is no O.JAVAOBJECT owned by O.APPLET such that either O.JAVAOBJECT is reachable from an applet instance distinct from O.APPLET, or O.JAVAOBJECT is reachable from a package P, or ([JCRE222], §8.5) O.JAVAOBJECT is remote reachable.

**R.JAVA.15** ([JCRE222], §11.3.4.1, Multiple Applet Instance Deletion). S.ADEL may perform OP.DELETE\_APPLET upon several O.APPLET only if,

Ref: D1368111\_EXT\_ST\_JCS\_wtih\_PACE\_MultiAppV4 Rev: 1.0p Page: 73 / 107



- (1) S.ADEL is currently selected,
- (2) There is no instance in the context of O.APPLET that is active in any logical channel and
- (3) there is no O.JAVAOBJECT owned by any of the O.APPLET being deleted such that either O.JAVAOBJECT is reachable from an applet instance distinct from any of those O.APPLET, or O.JAVAOBJECT is reachable from a package P, or ([JCRE222], §8.5) O.JAVAOBJECT is remote reachable.

**R.JAVA.16** ([JCRE222], §11.3.4.2, Applet/Library Package Deletion). The S.ADEL may perform OP.DELETE PCKG upon an O.CODE PCKG only if,

- (1) S.ADEL is currently selected,
- (2) no reachable O.JAVAOBJECT, from a package distinct from O.CODE\_PCKG that is an instance of a class that belongs to O.CODE\_PCKG exists on the card and
- (3) there is no resident package on the card that depends on O.CODE\_PCKG.

**R.JAVA.17** ([JCRE222], §11.3.4.3, Applet Package and Contained Instances Deletion). S.ADEL may perform OP.DELETE\_PCKG\_APPLET upon an O.CODE\_PCKG only if,

- (1) S.ADEL is currently selected,
- (2) no reachable O.JAVAOBJECT, from a package distinct from O.CODE\_PCKG, which is an instance of a class that belongs to O.CODE\_PCKG exists on the card,
- (3) there is no package loaded on the card that depends on O.CODE\_PCKG and
- (4) for every O.APPLET of those being deleted it holds that:
  - (i) There is no instance in the context of O.APPLET that is active in any logical channel and
  - (ii) there is no O.JAVAOBJECT owned by O.APPLET such that either O.JAVAOBJECT is reachable from an applet instance not being deleted, or O.JAVAOBJECT is reachable from a package not being deleted, or ([JCRE222],§8.5) O.JAVAOBJECT is remote reachable.

#### Application notes:

- This policy introduces the notion of reachability, which provides a general means to describe objects that are referenced from a certain applet instance or package.
- S.ADEL calls the "uninstall" method of the applet instance to be deleted, if implemented by the applet, to inform it of the deletion request. The order in which these calls and the dependencies checks are performed are out of the scope of this security target.

**FDP\_ACF.1.3/ADEL** The TSF shall explicitly authorize access of subjects to objects based on the following additional rules: **none**.

FDP\_ACF.1.4/ADEL] The TSF shall explicitly deny access of any subject but the S.ADEL to O.CODE\_PKG or O.APPLET for the purpose of deleting it from the card.

## FDP\_RIP.1/ADEL Subset residual information protection

**FDP\_RIP.1.1/ADEL** The TSF shall ensure that any previous information content of a resource is made unavailable upon the **deallocation of the resource from** the following objects: **applet instances and/or packages when one of the deletion operations in FDP\_ACC.2.1/ADEL is performed on them**. Application note:

• Requirements on de-allocation during applet/package deletion are described in [JCRE222], §11.3.4.1, §11.3.4.2 and §11.3.4.3.



#### FMT\_MSA.1/ADEL Management of security attributes

FMT\_MSA.1.1/ADEL The TSF shall enforce the ADEL access control SFP to restrict the ability to modify the security attributes: Registered Applets and Resident Packages to the Java Card RE (S.JCRE). Application note:

The modification of the ActiveApplets security attribute should be performed in accordance with the rules given in [JCRE222], §4.

#### FMT\_MSA.3/ADEL Static attribute initialization

**FMT\_MSA.3.1/ADEL** The TSF shall enforce the **ADEL access control SFP** to provide restrictive default values for security attributes that are used to enforce the SFP.

**FMT\_MSA.3.2/ADEL** The TSF shall allow the following role(s): **none**, to specify alternative initial values to override the default values when an object or information is created.

#### FMT\_SMF.1/ADEL Specification of Management Functions

FMT\_SMF.1.1/ADEL The TSF shall be capable of performing the following management functions: Modify the list of registered applets' AIDs and the Resident Packages.

#### FMT\_SMR.1/ADEL Security roles

FMT\_SMR.1.1/ADEL The TSF shall maintain the roles: the applet deletion manager.

FMT\_SMR.1.2/ADEL The TSF shall be able to associate users with roles.

#### FPT\_FLS.1/ADEL Failure with preservation of secure state

**FPT\_FLS.1.1/ADEL** The TSF shall preserve a secure state when the following types of failures occur: **the applet deletion manager fails to delete a package/applet as described in [JCRE222], §11.3.4**. Application note:

• The applet instance deletion must be atomic. The "secure state" referred to in the requirement must comply with the Java Card specifications. That is, if a reset or power fail occurs during the deletion process, then before any applet is selected in card, either the applet instance deletion is completed or the applet shall be selectable and all objects owned by the applet remain unchanged (that is, the functionality of all applet instances on the card remains the same as prior to the unsuccessful deletion attempt) [JCRE222], §11.3.4.



## 8.1.1.4 ODELG Security Functional Requirements

The following requirements concern the object deletion mechanism. This mechanism is triggered by the applet that owns the deleted objects by invoking a specific API method.

#### FDP\_RIP.1/ODEL Subset residual information protection

FDP\_RIP.1.1/ODEL The TSF shall ensure that any previous information content of a resource is made unavailable upon the deallocation of the resource from the following objects: the objects owned by the context of an applet instance which triggered the execution of the method javacard.framework.JCSystem.requestObjectDeletion().

#### FPT FLS.1/ODEL Failure with preservation of secure state

FPT\_FLS.1.1/ODEL The TSF shall preserve a secure state when the following types of failures occur: the object deletion functions fail to delete all the unreferenced objects owned by the applet that requested the execution of the method.



#### 8.1.1.5 CarG Security Functional Requirements

This group includes requirements for preventing the installation of packages that have not been bytecode verified, or that has been modified after bytecode verification.

#### FCO\_NRO.2/CM Enforced proof of origin

**FCO\_NRO.2.1/CM** The TSF shall enforce the generation of evidence of origin for transmitted **application packages** at all times.

Application note:

Upon reception of a new application package for installation, the card manager shall first check that it actually comes from the verification authority. The verification authority is the entity responsible for bytecode verification.

FCO\_NRO.2.2/CM The TSF shall be able to relate the **identity** of the originator of the information, and the **application package contained in** the information to which the evidence applies.

**FCO\_NRO.2.3/CM** The TSF shall provide a capability to verify the evidence of origin of information to **recipient** given **no limitation**.

## FDP\_IFC.2/CM Complete information flow control

**FDP\_IFC.2.1/CM** The TSF shall enforce the **PACKAGE LOADING information flow control SFP** on **S.INSTALLER, S.BCV, S.CAD, and I.APDU** and all operations that cause that information to flow to and from subjects covered by the SFP.

**FDP\_IFC.2.2/CM** The TSF shall ensure that all operations that cause any information in the TOE to flow to and from any subject in the TOE are covered by an information flow control SFP.

Application note:

The subjects covered by this policy are those involved in the loading of an application package by the card through a potentially unsafe communication channel:

The operations that make information to flow between the subjects are those enabling to send a message through and to receive a message from the communication channel linking the card to the outside world. It is assumed that any message sent through the channel as clear text can be read by the attacker. Moreover, the attacker may capture any message sent through the communication channel and send its own messages to the other subjects.

The information controlled by the policy is the APDUs exchanged by the subjects through the communication channel linking the card and the CAD. Each of those messages contain part of an application package that is required to be loaded on the card, as well as any control information used by the subjects in the communication protocol.

#### FDP\_IFF.1/CM Simple security attributes

**FDP\_IFF.1.1/CM** The TSF shall enforce the **PACKAGE LOADING information flow control SFP** based on the following types of subject and information security attributes:



| Subject / Information | Attribute | value               |
|-----------------------|-----------|---------------------|
| User                  | role      | Owner, Issuer, None |
| Applet                | checked   | Boolean             |
| DAP Key               | ОК        | Boolean             |

**FDP\_IFF.1.2/CM** The TSF shall permit an information flow between a controlled subject and controlled information via a controlled operation if the following rules hold:

The user with the security attribute role set to Operator or Issuer can load an applet. Only applets with the security attribute Checked set to YES can be transferred.

FDP\_IFF.1.3/CM The TSF shall enforce the None.

FDP\_IFF.1.4/CM The TSF shall explicitly authorize an information flow based on the following rules:

The Issuer, behaving as the BCV, can load it through a secure channel, after having verified the applet.

The Issuer can load an applet with a DAP specifying that it has been verified by the BCV.

The Operator, having checked the applet can load it through a secure channel.

FDP\_IFF.1.5/CM The TSF shall explicitly deny an information flow based on the following rules:

The TOE fails to verify the integrity and authenticity evidences of the application package An applet, not verified by a BCV cannot be loaded.

#### FDP\_UIT.1/CM Data exchange integrity

**FDP\_UIT.1.1/CM** The TSF shall enforce the **PACKAGE LOADING information flow control SFP** to be able to **receive** user data in a manner protected from **modification**, **deletion**, **insertion**, **and replay** errors.

**FDP\_UIT.1.2/CM** The TSF shall be able to determine on receipt of user data, whether **modification**, **deletion**, **insertion**, **replay of some of the pieces of the application sent by the CAD** has occurred.

Application note:

Modification errors should be understood as modification, substitution, unrecoverable ordering change of data and any other integrity error that may cause the application package to be installed on the card to be different from the one sent by the CAD.

#### FIA UAU.1/CM Timing of authentication

FIA\_UAI.1.1/CM The TSF shall allow JCAPI with already installed applets APDUs for Applets

on behalf of the user to be performed before the user is authenticated.

Application note:

This authentication of the card manager is a strong authentication as soon as the TOE leaves the protected environment of audited facilities. For this purpose, keys are diversified.

**FIA\_UAU.1.2/CM** The TSF shall require each user to be successfully authenticated before allowing any other TSF-mediated actions on behalf of that user.

#### FIA\_UID.1/CM Timing of identification

FIA\_UID.1.1/CM The TSF shall allow

Ref: D1368111\_EXT\_ST\_JCS\_wtih\_PACE\_MultiAppV4 Rev: 1.0p Page: 78 / 107



JCAPI with already installed applets APDUs for Applets

on behalf of the user to be performed before the user is identified.

**FIA\_UID.1.2/CM** The TSF shall require each user to be successfully identified before allowing any other TSF-mediated actions on behalf of that user.

#### FMT MSA.1/CM Management of security attributes

**FMT\_MSA.1.1/CM** The TSF shall enforce the **PACKAGE LOADING information flow control SFP** to restrict the ability to **modify** the security attributes **AID** to **None**.

#### FMT\_MSA.3/CM Static attribute initialization

**FMT\_MSA.3.1/CM** The TSF shall enforce the **PACKAGE LOADING information flow control SFP** to provide **restrictive** default values for security attributes that are used to enforce the SFP.

**FMT\_MSA.3.2/CM** The TSF shall allow **None** to specify alternative initial values to override the default values when an object or information is created.

| Subject / Information | Attribute | value       | default |
|-----------------------|-----------|-------------|---------|
| User                  | role      | Owner, None | None    |
| Applet                | checked   | Boolean     | No      |
| DAP Key               | OK        | Boolean     | No      |

### FMT\_SMF.1/CM Specification of Management Functions

FMT SMF.1.1/CM The TSF shall be capable of performing the following management functions:

• The loading of the applets, with their AID by the Card Manager.

#### FMT SMR.1/CM Security roles

FMT\_SMR.1.1/CM The TSF shall maintain the roles Card Manager.

**FMT\_SMR.1.2/CM** The TSF shall be able to associate users with roles.

#### FTP\_ITC.1/CM Inter-TSF trusted channel

**FTP\_ITC.1.1/CM** The TSF shall provide a communication channel between itself and another trusted IT product that is logically distinct from other communication channels and provides assured identification of its end points and protection of the channel data from modification or disclosure.

FTP\_ITC.1.2/CM The TSF shall permit the CAD placed in the card issuer secured environment to initiate communication via the trusted channel.

FTP\_ITC.1.3/CM The TSF shall initiate communication via the trusted channel for loading and installing a new application package on the card.

Application note:

• There is no dynamic package loading on the Java Card platform. New packages can be loaded and installed on the card only on demand of the card issuer.



## 8.1.1.6 SCPG Security Functional Requirements

This group contains the security requirements for the smart card platform, that is, operating system and chip that the Java Card System is implemented upon. The requirements are expressed in terms of security functional requirements from [CC2].

#### FPT\_TST.1/SCP TSF Testing

FPT\_TST.1.1/SCP The TSF shall run a suite of self-tests periodically during normal operation to demonstrate the correct operation of security mechanisms of the IC.

FPT TST.1.2/SCP The TSF shall provide authorized users with the capability to verify the integrity of Keys.

**FPT\_TST.1.3/SCP** The TSF shall provide authorized users with the capability to verify the integrity of **Applets**, **user PIN**, **user Keys**.

#### FPT\_PHP.3/SCP Resistance to physical attacks

**FPT\_PHP.3.1/SCP** The TSF shall resist **physical attacks** to the **TOE** by responding automatically such that the TSP is not violated.

#### FPT\_RCV.4/SCP Function recovery

**FPT\_RCV.4.1/SCP** The TSF shall ensure that **reading from and writing to static and objects' fields interrupted by power loss** have the property that the SF either completes successfully, or for the indicated failure scenarios, recovers to a consistent and secure state.



## 8.1.1.7 CMGR Group Security Functional Requirements

This group includes requirements for Card Manager.

#### FDP ACC.1/CMGR Subset access control

**FDP\_ACC.1.1/CMGR** The TSF shall enforce the **CARD CONTENT MANAGEMENT access control SFP** on **loading of code and keys** by the **Operator**.

#### FDP\_ACF.1/CMGR Security attribute based access control

FDP\_ACF.1.1/CMGR The TSF shall enforce the CARD CONTENT MANAGEMENT access control SFP to objects based on the following:

Subjects: Byte Code Verifier, Operator, Issuer, Card Manager

Objects: applets and keys

Security Attributes: DAP for applets; type and KEK for keys.

**FDP\_ACF.1.2/CMGR** The TSF shall enforce the following rules to determine if an operation among controlled subjects and controlled objects is allowed:

The Card Manager loads applets into the card on behalf of the Byte Code Verifier.

The Card Manager extradites applets in the card on behalf of the Operator.

The Card Manager locks the loading of applets on the card on behalf of the Issuer.

The Card Manager loads GP keys into the cards on behalf of the Operator.

**FDP\_ACF.1.3/CMGR** The TSF shall explicitly authorize access of subjects to objects based on the following additional rules: **none**.

FDP\_ACF.1.4/CMGR The TSF shall explicitly deny access of subjects to objects based on the No code but Java packages can be loaded or deleted.

## FMT\_MSA.1/CMGR Management of security attributes

FMT\_MSA.1.1/CMGR The TSF shall enforce the CARD CONTENT MANAGEMENT access control SFP to restrict the ability to modify the security attributes code category to none.

#### FMT\_MSA.3/CMGR Static attribute initialization

**FMT\_MSA.3.1/CMGR** The TSF shall enforce the **CARD CONTENT MANAGEMENT access control SFP** to provide **restrictive** default values for security attributes that are used to enforce the SFP.

**FMT\_MSA.3.2/CMGR** The TSF shall allow the **none** to specify alternative initial values to override the default values when an object or information is created.



## 8.1.1.8 ASFR Group Security Functional Requirements

This group includes specific requirements for the TOE.

#### FPT FLS.1/SpecificAPI Failure with preservation of secure state

FPT\_FLS.1.1/SpecificAPI The TSF shall preserve a secure state when the following types of failures occur: the application fails to perform a specific execution flow control protected by the Specific API.

#### FPT\_ITT.1/SpecificAPI Basic internal TSF data transfer protection

**FPT\_ITT.1.1/SpecificAPI** The TSF shall protect TSF data from **disclosure and modification** when it is transmitted between separate parts of the TOE.

#### FPR\_UNO.1/SpecificAPI Unobservability

FPR\_UNO.1.1/SpecificAPI The TSF shall ensure that external attacker are unable to observe the operation as sensitive comparison or copy on sensitive objects defined by the application using the Specific API.

#### FCS\_RND.1 Quality metric for random numbers

FCS\_RND.1.1 The TSF shall provide a mechanism to generate random numbers that meet RGS [RGS-B1]



### 8.1.2 Security Functional Requirements from PACE Module

This section on security functional requirements for the TOE PACE module is divided into sub-section following the main security functionalities.

Operations in this section are in underline font when the SFR's operation is already present in [PP-EAC2], and in bold font when the operation is done in this ST. When the SFR is refined or assigned in the [PP-EAC2] and additionally refined or assigned in this ST then the font is bold and underline.

Note: actor identifier in the section corresponds to names described in [PP\_BAC].

## Class FCS Cryptographic Support

The TOE shall meet the requirement "Cryptographic key generation (FCS\_CKM.1)" as specified below (Common Criteria Part 2). The iterations are caused by different cryptographic key generation algorithms to be implemented and key to be generated by the TOE.

#### FCS\_CKM.1/DH\_PACE Cryptographic key generation - Diffie-Hellman for PACE session keys

Hierarchical to: No other components.

Dependencies: [FCS\_CKM.2 Cryptographic key distribution or

FCS\_COP.1 Cryptographic operation]: fulfilled by FCS\_COP.1/PACE\_ENC and

FCS\_COP.1/PACE\_MAC

FCS\_CKM.4 Cryptographic key destruction: fulfilled by FCS\_CKM.4/PACE.

FCS\_CKM.1.1 /DH\_PACE The TSF shall generate cryptographic keys in accordance with a specified cryptographic key generation algorithm [selection: Diffie- Hellman-Protocol compliant to ECDH compliant to [TR-03111]] and specified cryptographic key sizes Table 7 column Key size bit that meet the following: [ICAO-TR-SAC].

| iteration             | algorithm  | Key size  |
|-----------------------|--|---|
| /SKPICC               | ECDH Key Agreement Algorithm - [IEEE-P1363]                                    | 160, 192,<br>224, 256,<br>320, 384,<br>512, and<br>521 bits |
| /TDESsession-<br>ECDH | ECDH Key Agreement Algorithm – 160, 192, 224, 256, 320, 384, 512, and 521 bits | 112 bits  |
| /AESsession-ECDH      | ECDH Key Agreement Algorithm – 160, 192, 224, 256, 320, 384, 512, and 521 bits | 128, 192,<br>256  |

Table 7: FCS\_CKM.1/DH\_PACE refinements



#### FCS\_CKM.1/PERSO Cryptographic key generation for Session keys

Hierarchical to: No other components

Dependencies: [FCS\_CKM.2 Cryptographic key distribution or

FCS\_COP.1 Cryptographic operation]: fulfilled by FCS\_COP.1/PERSO FCS\_CKM.4 Cryptographic key destruction]: fulfilled by FCS\_CKM.4/PACE

FCS CKM.1.1 /PERSO

The TSF shall generate cryptographic keys in accordance with a specified cryptographic key generation algorithm [assignment: cryptographic key generation algorithm] and specified cryptographic key sizes [assignment: cryptographic key sizes] that meet the following:

[assignment: list of standards].

| iteration | algorithm               | Key size   | standard                         |
|-----------|-------------------------|--|----------------------------------|
| /TDES     | TDES ISK key derivation | 112 bits   | [ICAO-9303] normative appendix 5 |
| /GP       | GP session keys         | 112, 128 bits<br>(and 192 & 256<br>bits for SCP03) | [GP211] SCP01, SCP02, or SCP03   |

Table 8: FCS\_CKM.1/PERSO refinement

The TOE shall meet the requirement "Cryptographic key destruction (FCS\_CKM.4)" as specified below (Common Criteria Part 2).

#### FCS\_CKM.4/PACE Cryptographic key destruction

Hierarchical to: No other components

Dependencies: [FDP ITC.1 Import of user data without security attributes, or

FDP ITC.2 Import of user data with security attributes, or

FCS\_CKM.1 Cryptographic key generation]: fulfilled by FCS\_CKM.1/DH\_PACE and

FCS\_CKM.1/PERSO.

FCS CKM.4.1

PACE

The TSF shall destroy cryptographic keys in accordance with a specified cryptographic key destruction method Secure erasing of the value by overwriting the data with random

numbers that meets the following: None.

#### FCS\_COP.1/PACE\_ENC Cryptographic operation – Encryption / Decryption AES / 3DES

Hierarchical to: No other components.

Dependencies: [FDP ITC.1 Import of user data without security attributes, or

FDP ITC.2 Import of user data with security attributes, or

FCS\_CKM.1 Cryptographic key generation]: fulfilled by FCS\_CKM.1/DH\_PACE FCS CKM.4 Cryptographic key destruction: fulfilled by FCS CKM.4/PACE.

FCS COP.1.1

The TSF shall perform secure messaging - encryption and decryption in /PACE\_ENC accordance with a specified cryptographic algorithm Table 9 algorithm and

cryptographic key sizes Table 9 Key size that meet the following: Table 9 list of

Rev: 1.0p

Page: 84 / 107

standards.

| iteration | algorithm        | Key size      | List of standards |
|-----------|------------------|---------------|-------------------|
| /ENC_TDES | TDES in CBC mode | 112 bits      | ISO 10116         |
| /ENC_AES  | AES in CBC mode  | 128, 192, 256 | <u>ISO 10116</u>  |

Table 9: FCS COP.1/PACE ENC Refinements



#### FCS\_COP.1/PACE\_MAC Cryptographic operation - MAC

Hierarchical to: No other components.

Dependencies: [FDP\_ITC.1 Import of user data without security attributes, or

FDP\_ITC.2 Import of user data with security attributes, or

FCS\_CKM.1 Cryptographic key generation]: fulfilled by FCS\_CKM.1/DH\_PACE FCS\_CKM.4 Cryptographic key destruction: fulfilled by FCS\_CKM.4/PACE.

FCS\_COP.1.1 /PACE\_MAC The TSF shall perform <u>secure messaging – message authentication code</u> in accordance with a specified cryptographic algorithm **Table 10 algorithm** and

cryptographic key sizes Table 10 Key size that meet the following: compliant to

[ICAO-TR-SAC].

| iteration | algorithm       | Key size      | List of standards |
|-----------|-----------------|---------------|-------------------|
| /MAC_TDES | TDES Retail MAC | 112 bits      | ISO 9797-1        |
| /MAC_AES  | AES CMAC        | 128, 192, 256 | [NIST-800-38B]    |

Table 10: FCS\_COP.1/PACE\_MAC refinements

# FCS\_COP.1/PERSO Cryptographic operation – Symmetric encryption, decryption, and MAC during manufacturing

Hierarchical to: No other components.

Dependencies: [FDP\_ITC.1 Import of user data without security attributes, or

FDP\_ITC.2 Import of user data with security attributes, or FCS\_CKM.1 Cryptographic key generation]: fulfilled by

FCS\_CKM.1/PERSO.

FCS\_CKM.4 Cryptographic key destruction: fulfilled by FCS\_CKM.4/PACE.

FCS\_COP.1.1

/PERSO

ST

The TSF shall perform **symmetric encryption and decryption** in accordance with a specified cryptographic algorithm **Triple-DES**, **AES** and cryptographic key

sizes 112 bits that meet the following: FIPS 46-3.

| iteration | algorithm                      | Key size      | List of standards |
|-----------|--------------------------------|---------------|-------------------|
| /ENC_TDES | TDES encryption and decryption | 112 bits      | [SP 800-67]       |
| /ENC_AES  | AES encryption and decryption  | 128, 192, 256 | [FIPS 197]        |
| /MAC_TDES | TDES Retail MAC                | 112 bits      | ISO 9797-1        |
| /MAC AES  | AES CMAC                       | 128, 192, 256 | [NIST-800-38B]    |

Table 11: FCS COP.1/PERSO refinements

#### FCS\_RND.1/PACE Quality metric for random numbers

Hierarchical to: No other components
Dependencies: No dependencies

FCS\_RND.1.1 The TSF shall provide a mechanism to generate random numbers that meet RGS [RGS-

/PACE B1], and X931 with seed entropy at least 128 bits.

**Application note:** This SFR requires the TOE to generate random numbers used for the authentication protocols as required by FIA\_UAU.4.

Ref: D1368111\_EXT\_ST\_JCS\_wtih\_PACE\_MultiAppV4 Rev: 1.0p Page: 85 / 107



#### Class FIA Identification and Authentication

Table 12 provides an overview on the authentication mechanisms used.

| Name                                 |                 | SFR for the TOE |
|--------------------------------------|-----------------|-----------------|
| Authentication Mechanism for         | Pre-            | FIA_UAU.1/PERSO |
| personalisation Agents               |                 | FIA_AFL.1/PERSO |
| Authentication Mechanism             | for             | FIA_UAU.4/PACE  |
| Personalisation Agents               |                 |                 |
| Chip Authentication Protocol v.1     |                 |                 |
|                                      | FIA_UAU.5/PACE, |                 |
| Terminal Authentication Protocol v.1 |                 | FIA_UAU.5/PACE  |
| PACE protocol                        | FIA_UAU.1/PACE  |                 |
|                                      | FIA_UAU.5/PACE  |                 |
|                                      |                 | FIA_AFL.1/PACE  |
| Passive Authentication               | •               | FIA_UAU.5/PACE  |

Table 12: Overview on authentication SFR

# FIA\_AFL.1/PERSO Authentication failure handling during pre-personalization and personalization phases

Hierarchical to: No other components.

Dependencies: FIA\_UAU.1 Timing of authentication: fulfilled by FIA\_UAU.1/PERSO

FIA\_AFL.1.1 The TSF shall detect when [Number in Table 13] unsuccessful authentication /Perso attempts occurs related to authentication attempts [defined in Table 13].

FIA\_AFL.1.2 When the defined number of unsuccessful authentication attempts has been met,

/Perso the TSF shall [Actions in Table 13].

| Auth type | Number | Actions                  | Authentication attempts from |
|-----------|--------|--------------------------|------------------------------|
| GP        | 3      | Block GP authentication. | GP Authentication key        |

Table 13: FIA AFL.1/PERSO refinements

# FIA\_AFL.1/PACE Authentication failure handling – PACE authentication using non-blocking authorisation data

Hierarchical to: No other components.

Dependencies: FIA\_UAU.1 Timing of authentication: fulfilled by FIA\_UAU.1/PACE

FIA\_AFL.1.1 The TSF shall detect when [**Number in Table 14**] unsuccessful authentication attempt occurs related to authentication attempts using the PACE password as

shared password.

FIA AFL.1.2 When the defined number of unsuccessful authentication attempts has been met,

/PACE the TSF shall [Actions in Table 14].



| Password | Number | Actions  |
|----------|--------|--|
| MRZ, CAN | 1      | Exponentially increase time delay before new authentication attempt is possible. |
| PIN      | 3      | Block PIN.   |

Table 14: FIA AFL.1/PACE refinements

## FIA\_UID.1/PERSO Timing of identification

Hierarchical to: No other components. Dependencies: No dependencies.

FIA\_UID.1.1 The TSF shall allow

/PERSO 1. to establish a communication channel,

2. to carry out the mutual authentication Protocol according to [GP]

on behalf of the user to be performed before the user is identified.

FIA\_UID.1.2 The TSF shall require each user to be successfully identified before allowing any

/PERSO other TSF-mediated actions on behalf of that user.

#### FIA\_UAU.1/PERSO Timing of authentication

Hierarchical to: No other components.

Dependencies: FIA\_UID.1 Timing of identification: fulfilled by FIA\_UID.1/PERSO

FIA\_UAU.1.1 The TSF shall allow

/PERSO 1. to establish a communication channel,

**2.** to carry out the mutual authentication Protocol according to [GP] on behalf of the user to be performed before the user is authenticated.

FIA\_UAU.1.2 The TSF shall require each user to be successfully authenticated before allowing

/PERSO any other TSF-mediated actions on behalf of that user.

#### Application note:

• FIA\_AFL.1/PERSO, FIA\_UID.1/PERSO, and FIA\_UID.1/PERSO are extensions to [PP-EAC2], in order to deal with identification and authentication in pre-personalisation and personalisation phases.

#### FIA\_UID.1/PACE Timing of identification

Hierarchical to: No other components Dependencies: No dependencies

FIA\_UID.1.1

The TSF shall allow

/PACE

- 1. to establish the communication channel,
- 2. carrying out the PACE Protocol according to [ICAO-TR-SAC],
- 3. to read the Initialization Data if it is not disabled by TSF according to

FMT\_MTD.1/INI\_DIS

4. to identify themselves by selection of the authentication key.

on behalf of the user to be performed before the user is authenticated.



FIA\_UID.1.2

The TSF shall require each user to be successfully identified before allowing any other TSF-

/PACE

mediated actions on behalf of that user.

#### FIA\_UAU.1/PACE Timing of authentication

Hierarchical to: No other components

Dependencies: FIA\_UID.1 Timing of identification: fulfilled by

FIA UID.1/PACE.

FIA\_UAU.1.1

/PACE

The TSF shall allow

1. to establish the communication channel,

carrying out the PACE Protocol according to [ICAO-TR-SAC].
 to read the Initialization Data if it is not disabled by TSF according to

FMT\_MTD.1/INI\_DIS

4. to identify themselves by selection of the authentication key.

on behalf of the user to be performed before the user is authenticated.

FIA\_UAU.1.2 /PACE The TSF shall require each user to be successfully authenticated before allowing any other

TSF-mediated actions on behalf of that user.

# FIA\_UAU.4/PACE Single-use authentication mechanisms - Single-use authentication of the Terminal by the TOE

Hierarchical to: No other components
Dependencies: No dependencies

FIA\_UAU.4.1

The TSF shall prevent reuse of authentication data related to

/PACE

- 1. PACE Protocol according to [ICAO-TR-SAC],
- 2. Authentication Mechanism based on Triple-DES, AES
- 3. Terminal Authentication Protocol v.1 according to [TR-EAC]

**Application note:** The authentication mechanisms use a challenge freshly and randomly generated by the TOE to prevent reuse of a response generated by a terminal in a successful authentication attempt.

#### FIA UAU.5/PACE Multiple authentication mechanisms

Hierarchical to: No other components
Dependencies: No dependencies

FIA UAU.5.1

The TSF shall provide

/PACE

- 1. PACE Protocol according to [ICAO-TR-SAC],
- 2. Secure messaging in MAC-ENC according to [ICAO-TR-SAC],
- 3. Symmetric Authentication Mechanism based on Triple-DES, AES

to support user authentication.

FIA\_UAU.5.2 /PACE

ST

The TSF shall authenticate any user's claimed identity according to the following rules:

- 1. TOE accepts the authentication attempt as Pre-personalization Agent by the Symmetric Authentication Mechanism with the Pre-personalization Agent Key.
- 2. Having successfully run the PACE protocol the TOE accepts only received commands with correct message authentication code sent by means of secure messaging with the key agreed with the terminal by means of the PACE protocol.
- 3. The TOE accepts the authentication attempt as Personalization Agent by the Symmetric Authentication Mechanism with Personalization Agent Key.

## FIA\_UAU.6/PACE Re-authenticating – Re-authenticating of Terminal by the TOE

Ref: D1368111\_EXT\_ST\_JCS\_wtih\_PACE\_MultiAppV4 Rev: 1.0p Page: 88 / 107



Hierarchical to: No other components Dependencies: No dependencies

FIA UAU.6.1 /PACE

The TSF shall re-authenticate the user under the conditions each command sent to the TOE after successful run of the PACE Protocol shall be verified as being sent by the PACE

terminal.

#### **Class FDP User Data Protection**

The TOE shall meet the requirement "Subset access control (FDP ACC.1)" as specified below (Common Criteria Part 2).

#### FDP RIP.1/PACE Subset residual information protection

Hierarchical to: No other components. Dependencies: No dependencies.

FDP\_RIP.1.1 /PACE

The TSF shall ensure that any previous information content of a resource is made unavailable upon the **deallocation of the resource from** the following objects:

- Session Keys (immediately after closing related communication session).
- ephemeral private key ephem SKPICC- PACE (by having generated a DH shared secret K as defined in [ICAO TR]).

#### Class FTP Trusted Path/Channels

#### FTP ITC.1/PACE Inter-TSF trusted channel after PACE

Hierarchical to: No other components. No dependencies. Dependencies:

FTP ITC.1.1

/PACE

The TSF shall provide a communication channel between itself and another trusted IT product that is logically distinct from other communication channels and provides assured identification of its end points and protection of the channel data from modification or

disclosure.

FTP\_ITC.1.2

The TSF shall permit another trusted IT product to initiate communication via the trusted

/PACE

channel.

FTP ITC.1.3 /PACE

ST

The TSF shall initiate enforce communication via the trusted channel for any data

Rev: 1.0p

Page: 89 / 107

exchange between the TOE and the Terminal.

#### Class FMT Security Management

Application note: The SFR FMT\_SMF.1 and FMT\_SMR.1 provide basic requirements to the management of the TSF data.

The TOE shall meet the requirement "Specification of Management Functions (FMT SMF.1)" as specified below (Common Criteria Part 2).



#### FMT\_SMF.1/PACE Specification of Management Functions

Hierarchical to: No other components
Dependencies: No dependencies

FMT SMF.1.1 The TSF shall be capable of performing the following management functions:

/PACE 1. Configuration.

#### FMT SMF.1/PERSO Specification of Management Functions

Hierarchical to: No other components
Dependencies: No dependencies

FMT SMF.1.1 The TSF shall be capable of performing the following management functions:

/PERSO 2. Initialization .

Pre-personalization,
 Personalization.

The TOE shall meet the requirement "Security roles (FMT\_SMR.1)" as specified below (Common Criteria Part 2).

#### FMT\_SMR.1/PACE Security roles

Hierarchical to: No other components

Dependencies: FIA\_UID.1 Timing of identification fulfilled by

FIA\_UID.1/PACE.

FMT SMR.1.1 The TSF shall maintain the roles

/PACE 1. Terminal,

2. PACE authenticated BIS-PACE

FMT\_SMR.1.2 The TSF shall be able to associate users with roles.

/PACE

#### FMT\_SMR.1/PERSO Security roles

Hierarchical to: No other components

Dependencies: FIA\_UID.1 Timing of identification fulfilled by

FIA\_UID.1/PERSO.

FMT\_SMR.1.1 The TSF shall maintain the roles

/PERSO 3. Manufacturer,

4. Personalization Agent,

FMT\_SMR.1.2 The TSF shall be able to associate users with roles.

/PERSO

The TOE shall meet the requirement "Limited capabilities (FMT\_LIM.1)" as specified below (Common Criteria Part 2 extended).

#### FMT\_LIM.1/PERSO Limited capabilities

Hierarchical to: No other components

Dependencies: FMT\_LIM.2 Limited capabilities: fulfilled by

FMT\_LIM.2/PERSO.

FMT\_LIM.1.1 The TSF shall be designed in a manner that limits their capabilities so that in conjunction

/PERSO with "Limited availability (FMT\_LIM.2)" the following policy is enforced:

ST Ref: D1368111\_EXT\_ST\_JCS\_wtih\_PACE\_MultiAppV4 Rev: 1.0p Page: 90 / 107



Deploying test features after TOE delivery do not allow

- 1. User Data to be manipulated and disclosed,
- 2. TSF data to be manipulated or disclosed,
- 3.software to be reconstructed,
- 4. <u>substantial information about construction of TSF to be gathered which may enable other</u> attacks.

The TOE shall meet the requirement "Limited availability (FMT\_LIM.2)" as specified below (Common Criteria Part 2 extended).

#### FMT\_LIM.2/PERSO Limited availability

Hierarchical to: No other components

Dependencies: FMT\_LIM.1 Limited capabilities: fulfilled by

FMT\_LIM.1/PERSO.

FMT\_LIM.2.1 /PERSO The TSF shall be designed in a manner that limits their availability so that in conjunction

with "Limited capabilities (FMT\_LIM.1)" the following policy is enforced:

Deploying Test Features after TOE Delivery does not allow

- 1. <u>User Data to be manipulated and disclosed</u>, 2. TSF data to be manipulated or disclosed,
- 3.software to be reconstructed,

4. substantial information about construction of TSF to be gathered which may enable other

attacks

**Application note:** The term "software" in item 4 of FMT\_LIM.1.1 and FMT\_LIM.2.1 refers to both IC Dedicated and IC Embedded Software.

The TOE shall meet the requirement "Management of TSF data (FMT\_MTD.1)" as specified below (Common Criteria Part 2). The iterations address different management functions and different TSF data.

# FMT\_MTD.1/INI\_ENA Management of TSF data – Writing of Initialization Data and Pre-personalization Data

Hierarchical to: No other components

Dependencies: FMT\_SMF.1 Specification of management functions: fulfilled by FMT\_SMF.1/PERSO

FMT\_SMR.1 Security roles: fulfilled by FMT\_SMR.1/PERSO.

FMT\_MTD.1.1/ The TSF shall restrict the ability to write the Initialization Data and Pre-personalization Data

INI\_ENA to the Manufacturer.

**Application note:** The pre-personalization Data includes but is not limited to the authentication reference data for the Personalization Agent which is the symmetric cryptographic Personalization Agent Key.

# FMT\_MTD.1/INI\_DIS Management of TSF data – Disabling of Read Access to Initialization Data and Pre-personalization Data

Hierarchical to: No other components

ST

Dependencies: FMT\_SMF.1 Specification of management functions: fulfilled by FMT\_SMF.1/PERSO

FMT\_SMR.1 Security roles: fulfilled by FMT\_SMR.1/PERSO.

FMT\_MTD.1.1/ The TSF shall restrict the ability to read out the Initialisation Data and the Pre-personalisation

INI\_DIS <u>Data</u> to the Personalisation Agent



## FMT\_MTD.1/KEY\_READ Management of TSF data - Key Read

Hierarchical to: No other components

Dependencies: FMT\_SMF.1 Specification of management functions: fulfilled by FMT\_SMF.1/PERSO

FMT\_SMR.1 Security roles: fulfilled by FMT\_SMR.1/PERSO.

FMT\_MTD.1.1/ The TSF shall restrict the ability to <u>read</u> the <u>PACE passwords</u> to <u>none</u>.

KEY\_READ

Rev: 1.0p

Page: 92 / 107



## Class FPT Protection of the Security Functions

The TOE shall prevent inherent and forced illicit information leakage for User Data and TSF Data. The security functional requirement FPT\_EMS.1 addresses the inherent leakage. With respect to the forced leakage they have to be considered in combination with the security functional requirements "Failure with preservation of secure state (FPT\_FLS.1)" and "TSF testing (FPT\_TST.1)" on the one hand and "Resistance to physical attack (FPT\_PHP.3)" on the other. The SFRs "Limited capabilities (FMT\_LIM.1)", "Limited availability (FMT\_LIM.2)" and "Resistance to physical attack (FPT\_PHP.3)" together with the SAR "Security architecture description" (ADV\_ARC.1) prevent bypassing, deactivation and manipulation of the security features or misuse of TOE functions.

The TOE shall meet the requirement "TOE Emanation (FPT\_EMS.1)" as specified below (Common Criteria Part 2 extended):

#### **FPT\_EMS.1 TOE Emanation**

Hierarchical to: No other components Dependencies: No dependencies.

FPT\_EMS.1.1 The TOE shall not emit electromagnetic and current emissions in excess of intelligible

threshold enabling access to Personalization Agent Key(s) and Applicative keys and

sensitive data\*.

FPT\_EMS.1.2 The TSF shall ensure <u>any users</u> are unable to use the following interface <u>TOE external</u>

interfaces available according to form factor to gain access to Personalization Agent Key(s)

and Applicative keys and sensitive data\*.

Application note: When application is MTRD; <u>Applicative keys</u> are **Chip Authentication Private Key** and **Active Authentication Key**, and <u>sensitive data</u> **are EF.DG3 and EF.DG4**.

The following security functional requirements address the protection against forced illicit information leakage including physical manipulation.

The TOE shall meet the requirement "Failure with preservation of secure state (FPT\_FLS.1)" as specified below (Common Criteria Part 2).

#### FPT FLS.1 Failure with preservation of secure state

Hierarchical to: No other components Dependencies: No dependencies.

FPT FLS.1.1 The TSF shall preserve a secure state when the following types of failures occur:

- 1. Exposure to operating conditions causing a TOE malfunction,
- 2. <u>failure detected by TSF according to FPT\_TST.1.</u>

The TOE shall meet the requirement "TSF testing (FPT\_TST.1)" as specified below (Common Criteria Part 2).

## FPT\_TST.1 TSF testing

ST

Hierarchical to: No other components Dependencies: No dependencies.

FPT TST.1.1 The TSF shall run a suite of self-tests Conditions under which self-test should occur to

demonstrate the correct operation of the TSF.

FPT TST.1.2 The TSF shall provide authorised users with the capability to verify the integrity of <u>TSF data</u>.

Ref: D1368111\_EXT\_ST\_JCS\_wtih\_PACE\_MultiAppV4 Rev: 1.0p Page: 93 / 107



FPT\_TST.1.3 The TSF shall provide authorised users with the capability to verify the integrity of <u>stored</u> <u>TSF executable code</u>.

| Conditions under which self-test should occur | Description of the self-test  |
|---|---|
| During initial start-up                       | RNG live test, sensor test, FA detection, Integrity Check of NVM ES |
| Periodically                                  | RNG monitoring, FA detection  |
| After cryptographic computation               | FA detection  |
| Before any use or update of TSF data          | FA detection, Integrity Check of related TSF data                   |

Table 15: FPT\_TST refinements

The TOE shall meet the requirement "Resistance to physical attack (FPT\_PHP.3)" as specified below (Common Criteria Part 2).

#### FPT\_PHP.3 Resistance to physical attack

Hierarchical to: No other components Dependencies: No dependencies.

FPT\_PHP.3.1 The TSF shall resist physical manipulation and physical probing to the TSF by responding

automatically such that the SFRs are always enforced.

Rev: 1.0p

Page: 94 / 107



## 8.2 SECURITY ASSURANCE REQUIREMENTS

The security assurance requirement level is EAL5 augmented with AVA\_VAN.5 and ALC\_DVS.2.

#### 8.3 SECURITY REQUIREMENTS RATIONALE

The Security Requirements rationale is not provided in version LITE.



## 9 TOE SUMMARY SPECIFICATION

#### 9.1 TOE SECURITY FUNCTIONS

TOE Security Functions are provided by the TOE embedded software (including the optional NVM ES) and by the chip.

## 9.1.1 SF provided by MultiApp v4 platform

## 9.1.1.1 SF.FW: Firewall

The JCRE firewall enforces applet isolation. The *JCRE* shall allocate and manage a context for each *applet* or *package* installed respectively loaded on the card and its own JCRE context. *Applet* cannot access each other's objects unless they are defined in the same package (they share the same context) or they use the object sharing mechanism supported by *JCRE*.

| An operation OP.PUT (S1, S.MEMBER, I) is allowed if and only if the active context is "JCRE"; other OP.PUT operations are allowed regardless of the active context's value.   | FDP_IFC.1/JCVM<br>FDP_IFF.1/JCVM         |
|---|--|
| Upon allocation of a resource to class instances and arrays, any previous information content of the resource is made unavailable   | FDP_RIP.1/OBJECTS                        |
| Only the S.JCRE can modify the security attributes the active context, the selected applet context security attributes.   | FMT_MSA.1/JCRE                           |
| Only the S.JCVM can modify the security attributes the active context, the currently active Context and the Active Applets security attributes.   | FMT_MSA.1/JCVM                           |
| only secure values are accepted for all the security attributes of subjects and objects defined in the FIREWALL access control SFP and the JCVM information flow control SFP.   | FMT_MSA.2/FIREWALL_<br>JCVM              |
| provide restrictive default values for security attributes that are used to enforce the SFP.  | FMT_MSA.3/FIREWALL                       |
| The TSF shall maintain the roles: the Java Card RE, the Java Card VM. The TSF shall be able to associate users with roles.  | FMT_SMR.1/JCRE                           |
| <ul> <li>The TSF shall be capable of performing the following management functions:</li> <li>Modify the active context and the SELECTed applet Context.</li> <li>Modify the list of registered applets' AID</li> </ul>  | FMT_SMF.1/CORE_LC                        |
| ([JCRE222]§6.2.8) An S.PACKAGE may freely perform any of OP.ARRAY_ACCESS, OP.INSTANCE_FIELD, OP.INVK_VIRTUAL, OP.INVK_INTERFACE, OP.THROW or OP.TYPE_ACCESS upon any O.JAVAOBJECT whose Sharing attribute has value "JCRE entry point" or "global array".   | FDP_ACC.2/FIREWALL<br>FDP_ACF.1/FIREWALL |
| ([JCRE222]§6.2.8) An S.PACKAGE may freely perform any of OP.ARRAY_ACCESS, OP.INSTANCE_FIELD, OP.INVK_VIRTUAL, OP.INVK_INTERFACE or OP.THROW upon any O.JAVAOBJECT whose Sharing attribute has value "Standard" and whose Lifetime attribute has value "PERSISTENT" only if O.JAVAOBJECT's Context attribute has the same value as the active context. | FDP_ACC.2/FIREWALL<br>FDP_ACF.1/FIREWALL |
| ([JCRE222]§6.2.8.10) An S.PACKAGE may perform OP.TYPE_ACCESS upon an O.JAVAOBJECT whose Sharing attribute has value "SIO" only if O.JAVAOBJECT is being cast into (checkcast) or is being verified as being an instance of (instanceof) an interface that extends the Shareable interface.  | FDP_ACC.2/FIREWALL<br>FDP_ACF.1/FIREWALL |



| ([JCRE222], §6.2.8.6,) An S.PACKAGE may perform OP.INVK_INTERFACE upon an O.JAVAOBJECT whose Sharing attribute has the value "SIO", and whose Context attribute has the value "Package AID", only if one of the following applies:     (c) The value of the attribute Selection Status of the package whose AID is "Package AID" is "Multiselectable",     (d) The value of the attribute Selection Status of the package whose AID is "Package AID' is "Non-multiselectable", and either "Package AID" is the value of the currently selected applet or otherwise "Package AID" does not occur in the attribute ActiveApplets,     and in either of the cases above the invoked interface method extends the Shareable interface | FDP_ACC.2/FIREWALL<br>FDP_ACF.1/FIREWALL |
|---|--|
| An S.PACKAGE may perform an OP.CREATE only if the value of the Sharing parameter (*) is "Standard".   | FDP_ACC.2/FIREWALL<br>FDP_ACF.1/FIREWALL |
| <ul> <li>The subject S.JCRE can freely perform OP.JAVA() and OP.CREATE, with the following two exceptions:</li> <li>1. Any subject with OP.JAVA upon an O.JAVAOBJECT whose LifeTime attribute has value "CLEAR_ON_DESELECT" if O.JAVAOBJECT's Context attribute is not the same as the SELECTed applet Context.</li> <li>2. Any subject with OP.CREATE and a "CLEAR_ON_DESELECT" LifeTime parameter if the active context is not the same as the SELECTed applet Context.</li> </ul>  | FDP_ACC.2/FIREWALL<br>FDP_ACF.1/FIREWALL |
| Upon deallocation of the resource from any transient object, any previous information content of the resource is made unavailable.  | FDP_RIP.1/TRANSIENT                      |
| The TSF shall permit the rollback of the operations OP.JAVA and OP.CREATE on the O.JAVAOBJECTs.   | FDP_ROL.1/FIREWALL                       |
| The TSF shall permit operations to be rolled back within the scope of a select(), deselect(), process() or install() call, notwithstanding the restrictions given in [JCRE222], §7.7, within the bounds of the Commit Capacity ([JCRE222], §7.8), and those described in [JCAPI222].  | FDP_ROL.1/FIREWALL                       |
| Only updates to persistent objects participate in the transaction. Updates to transient objects and global arrays are never undone, regardless of whether or not they were "inside a transaction." [JCRE222], §7.7  | FDP_ROL.1/FIREWALL                       |
| A TransactionException is thrown if the commit capacity is exceeded during a transaction. [JCRE222], §7.8   | FDP_ROL.1/FIREWALL                       |
| Transaction & PIN: When comparing a PIN, even if a transaction is in progress, update of internal state - the try counter, the validated flag, and the blocking state, do not participate in the transaction. [JCAPI222]  | FDP_ROL.1/FIREWALL                       |

## 9.1.1.2 SF.API: Application Programming Interface

This security function provides the cryptographic algorithm and functions used by the TSF:

- TDES algorithm support 112-bit key and 168-bit key
- RSA algorithm supports up to 2048 bit keys (Std method or CRT method).
- AES algorithm with 128, 192 and 256 bit keys.
- Random generator uses the certified Hardware Random Generator that fulfils the requirements of AIS31 (see [ST IC]).
- SHA-1, SHA224, SHA-256, SHA-384, and SHA-512 algorithms
- Diffie-Hellman based on exponentiation and on EC algorithm.
- PACE based on DH algorithm (integrated mapping and generic mapping)
- PACE based on ECDH algorithm (integrated mapping and generic mapping)



This security function controls all the operations relative to the card keys management.

- Key generation: The TOE provides the following:
  - RSA key generation manages 1024 to 2048-bits long keys. The RSA key generation is SW and does not use the IC cryptographic library.
  - o The TDES key generation (for session keys) uses the random generator.
  - AES key generation
  - o DH key generation
  - ECDH key generation
- <u>Key destruction</u>: the TOE provides a specified cryptographic key destruction method that makes Key unavailable.

This security function ensures the confidentiality of keys during manipulation and ensures the de-allocation of memory after use.

This security function is supported by the IC security function SF.CS (Cryptographic support) for Random Number Generator (see [ST\_IC]).

| RSA standard Key generation Algorithm - 1024, 1536, 2048   | FCS_CKM.1 |
|--|-----------|
| RSA CRT Key generation Algorithm - 1024, 1536, 2048  | FCS_CKM.1 |
| TDES Key generation Algorithm - 112  | FCS_CKM.1 |
| AES Key generation Algorithm - 128, 192, 256   | FCS_CKM.1 |
| ECC Key generation Algorithm - 160, 192, 224, 256, 320, 384, 512, 521  | FCS_CKM.1 |
| EC Diffie-Hellman Key agreement Algorithm 160, 192, 224, 256, 320, 384, 512, 521                               | FCS_CKM.1 |
| DH Key agreement Algorithm 1024, 1280,1536, 2048   | FCS_CKM.1 |
| Key distribution with JC API setkey()  | FCS_CKM.2 |
| Key access with JC API getkey()  | FCS_CKM.3 |
| Key deletion with JC API clearkey()  | FCS_CKM.4 |
| RSA standard Signature & Verification – RSA SHA PKCS#1, RSA SHA PKCS#1 PSS – 1024, 1152, 1280, 1536, 2048      | FCS_COP.1 |
| RSA CRT Signature & Verification – RSA SHA PKCS#1, RSA SHA PKCS#1 PSS 1024, 1152, 1280, 1536, 2048, 3072, 4096 | FCS_COP.1 |
| RSA standard Encryption & Decryption – 1536, 1792, 2048  | FCS_COP.1 |
| RSA CRT Encryption & Decryption – 1024, 1152, 1280, 1536, 2048, 3072, 4096                                     | FCS_COP.1 |
| TDES Encryption & Decryption – DES NOPAD, DES PKCS#5, DES 9797 M1 M2 – 112, 168                                | FCS_COP.1 |
| TDES Signature & Verification – DES MAC ISO9797-1 M1 M2, DES MAC NOPAD, DES MAC PKCS#5- 112, 168               | FCS_COP.1 |
| AES Encryption & Decryption – AES 128 NOPAD – 128, 192, 256  | FCS_COP.1 |
| AES Signature & Verification – AES MAC 128 NOPAD – 128, 192, 256   | FCS_COP.1 |
| ECDSA Signature & Verification – ECDSA SHA – 160, 192, 224, 256, 320, 384, 512, 521                            | FCS_COP.1 |
| SHA-1, SHA-224, SHA-256, SHA-384, SHA-512 Message digest   | FCS_COP.1 |
| ECC for PACE Integrited Mapping & Generic Mapping 160, 192, 224, 256, 320, 384, 512, 521                       | FCS_COP.1 |
| DH for PACE Integrited Mapping & Generic Mapping 1024, 2048  | FCS_COP.1 |
| ECC for Pseudonym signature 160, 192, 224, 256, 320, 384, 512, 521   | FCS_COP.1 |
|  |           |



## 9.1.1.3 SF.CSM: Card Security Management

| Upon allocation of a resource to the APDU buffer, any previous information content of the resource is made unavailable.   | FDP_RIP.1/APDU   |
|---|------------------|
| Upon deallocation of a resource from the bArray object, any previous information content of the resource is made unavailable.   | FDP_RIP.1/bArray |
| Upon deallocation of a resource from any reference to an object instance created during an aborted transaction, any previous information content of the resource is made unavailable.   | FDP_RIP.1/ABORT  |
| Upon deallocation of a resource from the cryptographic buffer (D.CRYPTO), any previous information content of the resource is made unavailable.   | FDP_RIP.1/KEYS   |
| The TSF shall take the following actions:   | FAU_ARP.1        |
| throw an exception,   |                  |
| or lock the card session  |                  |
| or reinitialize the Java Card System and its data upon detection of a potential security violation.   |                  |
| The TOE detects the following potential security violation:   | FAU_ARP.1        |
| CAP file inconsistency  |                  |
| Applet life cycle inconsistency   |                  |
| Card Manager life cycle inconsistency   |                  |
| Card tearing (unexpected removal of the Card out of the CAD) and power failure  |                  |
| Abortion of a transaction in an unexpected context (see abortTransaction(), [JCAPI222] and ([JCRE222], §7.6.2)  |                  |
| Violation of the Firewall or JCVM SFPs  |                  |
| Unavailability of resources   |                  |
| Array overflow  |                  |
| Random trap detection   |                  |
| The TSF shall monitor user data stored in containers controlled by the TSF for <b>integrity errors</b> on all the following objects: Cryptographic keys, PINs, applets, and softmasks when they are stored in EEPROM. Upon detection of a data integrity error, the TSF shall:  | FDP_SDI.2        |
| Prevent the use of modified data  |                  |
| Raise an exception  |                  |
| In order to consistently interpret the CAP files, the bytecode and its data argument, when shared between the TSF and another trusted IT product, the TSF shall use:  | FPT_TDC.1        |
| The rules defined in [JCVM222] specification;   |                  |
| The API tokens defined in the export files of reference implementation  |                  |
| The rules defined in ISO 7816-6   |                  |
| The rules defined in [GP221] specification  |                  |
| The TSF shall preserve a secure state when the following types of failures occur: those associated to the potential security violations described in FAU_ARP.1.   | FPT_FLS.1/JCS    |
| The Java Card RE Context is the Current context when the Java Card VM begins running after a card reset ([JCRE222], §6.2.3) or after a proximity card (PICC) activation sequence ([JCRE222] §4.1.2). Behavior of the TOE on power loss and reset is described in [JCRE222], §3.6, and §7.1. Behavior of the TOE on RF signal loss is described in [JCRE222], §3.6.2 |                  |
| No one can observe the operation cryptographic operations / comparisons operations on Key values / PIN values by S.JCRE, S.Applet.  | FPR_UNO.1        |
|   |                  |

Rev: 1.0p

Page: 99 / 107



## 9.1.1.4 SF.AID: AID Management

| Only the JCRE can modify the list of registered applets' AIDs.   | FMT_MTD.1/JCRE |
|--|----------------|
| Only secure values are accepted for the AIDs of registered applets.  | FMT_MTD.3/JCRE |
| The TSF shall maintain the following list of security attributes belonging to individual users:                                      | FIA_ATD.1/AID  |
| package AID  |                |
| Applet's version number  |                |
| registered applet's AID  |                |
| applet selection status ([JCVM222], §6.5)  |                |
| The TSF shall require each user to be successfully identified before allowing any other TSF-mediated actions on behalf of that user. | FIA_UID.2/AID  |
| Initial applet selection is performed as described in [JCRE222]§4  | FIA_USB.1/AID  |
| Applet selection is performed after a successful SELECT FILE command as described in [JCRE222] §4.                                   |                |

## 9.1.1.5 SF.INST: Installer

| the protocol used provides for the unambiguous association between the security attributes and the user data received:  The format of the CAP file is precisely defined in Sun's specification ([JCVM222]); it contains the user data (like applet's code and data) and the security attribute altogether.   | FDP_ITC.2/Installer |
|--|---------------------|
| Each package contains a package Version attribute, which is a pair of major and minor version numbers ([JCVM222], §4.5). With the AID, it describes the package defined in the CAP file. When an export file is used during preparation of a CAP file, the versions numbers and AIDs indicated in the export file are recorded in the CAP files ([JCVM222], §4.5.2): the dependent packages Versions and AIDs attributes allow the retrieval of these identifications Implementation-dependent checks may occur on a case-by-case basis to indicate that package files are binary compatibles. However, package files do have "package Version Numbers" ([JCVM222]) used to indicate binary compatibility or incompatibility between successive implementations of a package, which obviously directly concern this requirement. | FDP_ITC.2/Installer |
| A package may depend on (import or use data from) other packages already installed. This dependency is explicitly stated in the loaded package in the form of a list of package AIDs. The loading is allowed only if, for each dependent package, its AID attribute is equal to a resident package AID attribute, the major (minor) Version attribute associated to the former is equal (less than or equal) to the major (minor) Version attribute associated to the latter ([JCVM222],§4.5.2).   | FDP_ITC.2/Installer |
| The TSF shall maintain the roles: the installer  | FMT_SMR.1/Installer |
| The TSF shall preserve a secure state when the following types of failures occur: the installer fails to load/install a package/applet as described in [JCRE222] §11.1.4   | FPT_FLS.1/Installer |
| After Failure during applet loading, installation and deletion; sensitive data loading, the TSF ensures the return of the TOE to a secure state using automated procedures.  The TSF provides the capability to determine the objects that were or were not capable of being recovered.  | FPT_RCV.3/Installer |

Rev: 1.0p Page: 100 / 107



## 9.1.1.6 SF.ADEL: Applet Deletion

| Only the Java Card RE (S.JCRE) can modify the security attributes: F ActiveApplets.   | FMT_MSA.1/ADEL   |
|---|------------------|
| The modification of the ActiveApplets security attribute should be performed in accordance with the rules given in [JCRE222], §4. |                  |
| Provide restrictive default values for security attributes that are used to enforce the SFP.                                      | FMT_MSA.3/ADEL   |
| The TSF shall maintain the roles: <b>the applet deletion manager</b> .  | FMT_SMR.1/ADEL   |
|   | FMT_SMF.1/ADEL   |
|   |                  |
|   | FDP_ACF.1/ADEL   |
| (1) S.ADEL is currently selected,   | _                |
| (2) O.APPLET is deselected and  |                  |
| (3) there is no O.JAVAOBJECT owned by O.APPLET such that either   |                  |
| O.JAVAOBJECT is reachable from an applet instance distinct from   |                  |
| O.APPLET, or O.JAVAOBJECT is reachable from a package P, or   |                  |
| ([JCRE222], §8.5) O.JAVAOBJECT is remote reachable.   |                  |
|   | FDP_ACC.2/ADEL   |
|   | FDP_ACF.1/ADEL   |
| (1) S.ADEL is currently selected, (2) every O.APPLET being deleted is deselected and  |                  |
| (3) there is no O.JAVAOBJECT owned by any of the O.APPLET being   |                  |
| deleted such that either O.JAVAOBJECT is reachable from an applet   |                  |
| instance distinct from any of those O.APPLET, or O.JAVAOBJECT is  |                  |
| reachable from a package P, or ([JCRE222], §8.5) O.JAVAOBJECT is  |                  |
| remote reachable.   |                  |
|   | FDP_ACC.2/ADEL   |
|   | FDP_ACF.1/ADEL   |
| (1) S.ADEL is currently selected,   | DI _NOI : I/NDEE |
| (2) no reachable O.JAVAOBJECT, from a package distinct from   |                  |
| O.CODE_PCKG that is an instance of a class that belongs to  |                  |
| O.CODE_PCKG exists on the card and  |                  |
| (3) there is no package loaded on the card that depends on  |                  |
| O.CODE_PCKG.  |                  |
|   | FDP_ACC.2/ADEL   |
| S.ADEL may perform OP.DELETE_PCKG_APPLET upon an O.CODE_PCKG only   F   | FDP_ACF.1/ADEL   |
| if,   |                  |
| (1) S.ADEL is currently selected,   |                  |
| (2) no reachable O.JAVAOBJECT, from a package distinct from   |                  |
| O.CODE_PCKG, which is an instance of a class that belongs to  |                  |
| O.CODE_PCKG exists on the card, (3) there is no package loaded on the card that depends on O.CODE_PCKG                            |                  |
| and   |                  |
| (4) for every O.APPLET of those being deleted it holds that:  |                  |
| (i) O.APPLET is deselected and  |                  |
| (ii) there is no O.JAVAOBJECT owned by O.APPLET such that   |                  |
| either O.JAVAOBJECT is reachable from an applet instance not  |                  |
|   |                  |
| being deleted, or O.JAVAOBJECT is reachable from a package not  |                  |
| being deleted, or O.JAVAOBJECT is reachable from a package not being deleted, or ([JCRE222],§8.5) O.JAVAOBJECT is remote          |                  |
|   |                  |
| being deleted, or ([JCRE222],§8.5) O.JAVAOBJECT is remote reachable.  | FDP_ACF.1/ADEL   |

Rev: 1.0p Page: 101 / 107



| selectable; this has implications on the management of the associated TSF data (see application note of FMT_MTD.1.1/JCRE).   |                |
|--|----------------|
| Only the S.ADEL can delete O.CODE_PKG or O.APPLET from the card.   | FDP_ACF.1/ADEL |
| Upon deallocation of a resource from the applet instances and/or packages when one of the deletion operations in FDP_ACC.2.1/ADEL is performed on them,                            | FDP_RIP.1/ADEL |
| any previous information content of the resource is made unavailable.  |                |
| Requirements on de-allocation during applet/package deletion are described in [JCRE222], §11.3.4.1, §11.3.4.2 and §11.3.4.3.   | FDP_RIP.1/ADEL |
| The TSF shall preserve a secure state when the following types of failures occur: the applet deletion manager fails to delete a package/applet as described in [JCRE222], §11.3.4. | FPT_FLS.1/ADEL |

## 9.1.1.7 SF.ODEL: Object Deletion

| Upon deallocation of the resource from the objects owned by the context of an applet instance which triggered the execution of the method javacard.framework.JCSystem.requestObjectDeletion(), any previous information content of the resource is made unavailable. | FDP_RIP.1/ODEL |
|--|----------------|
| The TSF shall preserve a secure state when the following types of failures occur: the object deletion functions fail to delete all the unreferenced objects owned by the applet that requested the execution of the method.  | FPT_FLS.1/ODEL |

## 9.1.1.8 SF.CAR: Secure Carrier

| No one can <b>modify</b> the security attributes <b>AID</b>  | FMT_MSA.1/CM                 |
|--|------------------------------|
| Default values for security attributes are:  | FMT_MSA.3/CM                 |
| User role: none  |                              |
| Applet checked: No   |                              |
| DAP Key OK: No   |                              |
| The TSF shall maintain the roles: Card Manager   | FMT_SMR.1/CM                 |
| The Card Manager loads applets with their AID.   | FMT_SMF.1/CM                 |
| The TOE enforces the generation of evidence of origin for transmitted <b>application packages</b> at all times.  | FCO_NRO.2/CM                 |
| The TOE allows:  | FIA_UAU.1/CM                 |
| JCAPI with already installed applets   |                              |
| APDUs for Applets  |                              |
| on behalf of the user to be performed before the user is authenticated.  |                              |
| The TOE allows:  | FIA_UID.1/CM                 |
| JCAPI with already installed applets   |                              |
| APDUs for Applets  |                              |
| on behalf of the user to be performed before the user is identified.   |                              |
| Only the user with the security attribute role set to Operator can load an applet. Only applets with the security attribute Checked set to YES can be transferred. The DAP key OK security attribute must be set to TRUE to check the integrity and the origin of the applet | FDP_IFC.2/CM<br>FDP_IFF.1/CM |
| Package loading is protected against <b>modification</b> , <b>deletion</b> , <b>insertion</b> , <b>and replay</b> errors. If such an error occurs, it is detected at reception.  | FDP_UIT.1/CM                 |

Rev: 1.0p Page: 102 / 107



|   | ETD 170 4/014 |
|---|---------------|
| New packages can be loaded and installed on the card only on demand of the card | FTP_HC.1/CM   |
| issuer. This is done through a GP Secure Channel.                               |               |

## 9.1.1.9 SF.SCP: Smart Card Platform

| The TSF periodically tests the security mechanisms of the IC. It also checks the integrity of sensitive assets: Applets, PIN and Keys. | FPT_TST.1/SCP |
|--|---------------|
| The TSF resists physical attacks   | FPT_PHP.3/SCP |
| The TSF offers transaction mechanisms  | FPT_RCV.4/SCP |

## 9.1.1.10 SF.CMG: Card Manager

| 11  | FDP_ACC.1/CMGR<br>FDP_ACF.1/CMGR |
|---|----------------------------------|
| No one can modify the security attribute code category            | FMT_MSA.1/CMGR                   |
| Only restrictive default values can be used for the code category | FMT_MSA.3/CMGR                   |

## 9.1.1.11 SF.API: Specific API

| Provides means to application to control execution flow, to detect any failure and to react if required   | FPT_FLS.1/SpecificAPI |
|---|-----------------------|
| Provides means to application to execute securely data transfer and comparison, to detect any failure during operation and to react if required | FPT_ITT.1/SpecificAPI |
| Provides means to introduce dummy operations leading to unobservability of sensitive operation  | FPR_UNO.1/SpecificAPI |

## 9.1.1.12 <u>SF.RND: RNG</u>

| Provide a random value | FCS_RND.1 |
|------------------------|-----------|
|------------------------|-----------|

Rev: 1.0p Page: 103 / 107



## 9.1.2 SF provided by MultiApp v4 PACE Module

| SF          | Description  |
|-------------|--|
| SF.REL      | Protection of data   |
| SF.AC       | Access control   |
| SF.SYM_AUTH | Symmetric authentication                                     |
| SF.SM       | Secure messaging   |
| SF.PERSO    | Provides service for Personalization of data in used in PACE |

Table 16: Security Functions provided by the MultiApp V4 with PACE

The SF.REL function provides the protection of data on the TOE as detailed in next table.

| The of the end of provides the proteotion of data on the For as detailed in hext table. |                      |
|---|----------------------|
| Provides physical protection of the TOE and preservation of TOE secure state as         | FPT_PHP.3; FPT_FLS.1 |
| defined in  |                      |
| Addresses the inherent leakage to TOE cryptographic operation                           | FPT_EMS.1            |
| Provides the TOE test mechanisms as defined in  | FPT_TST.1            |
| Provides protection against misuse of TOE test features as defined in                   | FMT_LIM.1/PERSO and  |
|   | FMT_LIM.2/PERSO      |

The SF.AC function provides the access control of the TOE as listed in next table.

| Provides TOE access control to specific data as defined in                  | FMT_MTD.1/INI_ENA, |
|---|--------------------|
|   | FMT_MTD.1/INI_DIS  |
| Provides no access to specific data as defined in                           | FMT_MTD.1/KEY_READ |
| Provides the role management as defined in                                  | FMT_SMR.1/PACE     |
|   | FMT_SMR.1/PERSO    |
| Provides management functions linked to the states of the TOE as defined in | FMT_SMF.1/PERSO    |
|   | FMT_SMF.1/PACE     |

The SF.SYM AUTH function provides the symmetric authentication functions to the TOE as listed in next table.

| The SF.STM_AOTH function provides the symmetric authentication functions to the | TOE as listed in flext table. |
|---|-------------------------------|
| It encompasses the PACE identification and authentication as defined in         | FIA_UID.1/PACE                |
|   | FIA_UAU.1/PACE                |
|   | FIA_UAU.4/PACE                |
|   | FIA_UAU.5/PACE                |
|   | FIA_UAU.6/PACE                |
| It manages error in SM establishment as defined in                              | FIA_AFL.1/PACE                |
| The role authentication as requested by   | FMT_SMR.1/PACE                |

The SF.SM function provides the secure messaging of the TOE as listed in next table.

| It provides the establishment of SM as defined in                        | FCS_CKM.1/DH_PACE,<br>FTP_ITC.1/PACE<br>FCS_RND.1/PACE |
|--|--|
| It provides the secure transfer of data through SM as defined in         | FCS_COP.1/PACE_ENC, FCS_COP.1/PACE_MAC                 |
| It performs the erasure of session keys and sensitive data as defined in | FCS_CKM.4/PACE and FDP_RIP.1/PACE.                     |

The SF.PERSO function provides the service to personalize the TOE as listed in next table.

| The of it between provides the service to personalize the role as listed in the | in table.       |
|---|-----------------|
| It provides the nonce and session key for SM for personalization operation as   | FCS_RND.1/PACE, |
| defined in  | FCS_CKM.1/PERSO |
| It provides the establishment of SM and manage error as defined in              | FIA_AFL.1/PERSO |

Ref: D1368111\_EXT\_ST\_JCS\_wtih\_PACE\_MultiAppV4 Rev: 1.0p Page: 104 / 107

ST



| It provides the identification and authentication in personalisation phase as defined | FIA_UID.1/PERSO    |
|---|--------------------|
| in  | FIA_UAU.1/PERSO    |
|   | FMT_SMR.1/PERSO    |
| It provides secure import of sensitive data using crypto mechanisms                   | FMT_SMF.1/PERSO    |
|   | FCS_COP.1/PERSO    |
| It performs the erasure of session keys and sensitive data as defined in              | FCS_CKM.4/PACE and |
|   | FDP_RIP.1/PACE     |

Rev: 1.0p Page: 105 / 107



## **9.1.3 TSFs provided by the SLE78 (M7892)**

The evaluation is a composite evaluation and uses the results of the CC evaluation provided by [CR-IC]. The IC and its primary embedded software have been evaluated at level EAL 6+. These SF are the same for the IC considered in this ST;

| SF     | Description                             |
|--------|---|
| SF_DPM | Device Phase Management                 |
| SF_PS  | Protection against Snooping             |
| SF_PMA | Protection against Modification Attacks |
| SF_PLA | Protection against Logical Attacks      |
| SF_CS  | Cryptographic Support                   |

Table 17: Security Functions provided by the Infineon M7892 chip

These SF are described in [ST-IC].

Rev: 1.0p Page: 106 / 107



#### 9.2 Assurance Measures

| Assurance Measure | Document title                          |
|-------------------|---|
| AM_ASE            | MultiApp V4 JCS Security Target         |
| AM_ADV_Spec       | Functional Specifications - MultiApp V4 |
| AM_ADV_Design     | Design – MultiApp V4                    |
| AM_ADV_Int        | Internals – MultiApp V4                 |
| AM_ALC            | Class ALC – MultiApp V4                 |
| AM_AGD            | Guidance – MultiApp V4                  |
| AM_ATE            | Class ATE – MultiApp V4                 |
| AM_CODE           | Source Code – MultiApp V4               |
| AM_Samples        | Samples – MultiApp V4                   |

Table 18: Assurance Measures.

The development team uses a configuration management system that supports the generation of the TOE. The configuration management system is well documented and identifies all different configuration items. The configuration management tracks the implementation representation, design documentation, test documentation, guidance documentation. The security of the configuration management is described in detail in a separate document.

The delivery process of the TOE is well defined and follows strict procedures. Several measures prevent the modification of the TOE based on the developer's master copy and the user's version. The Administrator and the User are provided with necessary documentation for initialization and start-up of the TOE.

The implementation is based on an informal design of the components of the TOE. The description is sufficient to generate the TOE without other design requirements.

The correspondence of the Security Functional Requirements (SFR) with less abstract representations will be demonstrated in a separate document. This addresses ADV\_ARC, ADV\_FSP, ADV\_IMP, and ADV\_TDS.

The tools used in the development environment are appropriate to protect the confidentiality and integrity of the TOE design and implementation. The development is controlled by a life cycle model of the TOE. The development tools are well defined and documented.

The Gemalto R&E organization is equipped with organizational and personnel means that are necessary to develop the TOE.

As the evaluation is identified as a composite evaluation based on the CC evaluation of the hardware, the assurance measures related to the hardware (IC) will be provided by documents of the IC manufacturer.

## 10 RATIONALES

The Security Requirements rationale is not provided in version LITE.

## **END OF DOCUMENT**

区 Gemalto Public ☐ Gemalto Private ☐ Gemalto Restricted ☐ Gemalto Confidential ☐ Gemalto Secret

No disclosure to a third party without prior written consent of Gemalto