

# **TPG0210B**

**General Business Use** 

Security Target Lite AT90SC28880RCFV



# **Table of Contents**

1	Introduction	4
1.1	Security target reference	2
1.2	Purpose	5
1.3	References	
1.4	TOE Overview	6
	1.4.1 TOE Identification	6
	1.4.2 TOE Definition	7
	1.4.3 TOE life cycle	14
2	Conformance Claims	20
2.1	CC Conformance Claim	20
2.2	Package Claim	20
2.3	PP Claim	20
2.4	PP Refinements	20
2.5	PP Additions	20
2.6	PP Claims Rationale	20
3	Security Problem Definition	22
3.1	Description of Assets	22
3.2	Threats	23
3.3	Organisational Security Policies	24
3.4	Assumptions	25
4	Security Objectives	28
4.1	Security Objectives for the TOE	28
4.2	Security Objectives for the Security IC Embedded Software development Environment	30
4.3	Security Objectives for the operational Environment	32
4.4	Security Objectives Rationale	33
5	Extended Components Definition	34
6	IT Security Requirements	35
6.1	Security Functional Requirements for the TOE	36
6.2	Security Assurance Requirements for the TOE	48
	6.2.1 Refinements of the TOE Assurance Requirements	49
6.3	Security Requirements Rationale	49



	6.3.1	Rationale for the security functional requirements	49
	6.3.2	Dependencies of security functional requirements	50
7	TOE S	Summary Specification	52
7.1	Descr	ription of TSF Features of the TOE	52
	7.1.1	TSF_TEST Test Interface	52
	7.1.2	TSF_ENV_PROTECT Environmental Protection	53
	7.1.3	TSF_LEAK_PROTECT Leakage Protection	54
	7.1.4	TSF_DATA_PROTECT Data Protection	55
	7.1.5	TSF_AUDIT_ACTION Event Audit and Action	56
	7.1.6	TSF_RNG Random Number Generator	57
	7.1.7	TSF_CRYPTO_HW Hardware Cryptography	58
	7.1.8	TSF_CRYPTO_SW Toolbox Cryptography	59
7.2	Ration	nale for TSF	60
	7.2.1	Summary of TSF to SFR	61
	7.2.2	Note on ADV_ARC.1	63
8	Anne	x	64
8.1	Gloss	ary of Vocabulary	64
8.2	Litera	ture	66
8.3	List of	f Abbreviations	67



# 1 Introduction

# 1.1 Security target reference

Title: AT90SC28880RCFV Security Target Lite

Version: B

Sponsor: <u>INSIDE SECURE</u>

Evaluation Scheme: France (ANSSI)

Evaluator: <u>LETI CEA France</u>

Version	Date	Changes	Author
A	22 Sep 11	Initial release Rev G	John Boggie
В	22 Sep 11	Updated silicon Revision to rev I	John Boggie

# 1.2 Purpose

This document defines the Security Target of the Helium project, and is provided to satisfy the Assurance Class ASE Security Target Evaluation as defined in Part 3 [CC\_PART3] of the Common Criteria version 3.1 revision 3.

# 1.3 References

The table below lists only the documents that are referenced in this Security Target to give the Hardware platform ITSEF further information. Section 1.4 the TOE overview lists the User Guidance documents applicable to the Security IC Embedded Software Developer. Section 8.2 lists the Standards used to perform the certification of the TOE

[COF]	Customer Option Form	

# 1.4 TOE Overview

#### 1.4.1 TOE Identification

The Target of Evaluation is a Secure Microcontroller with Cryptographic Software library. The TOE is identified as shown below:

		Identifier (FAU_SAS.1 where applicable)
Part Number	AT90SC28880RCFV	SN_0 = 0x3E [TD]
Product Identification Number	59U05	
Hardware Revision	I	SN_1 = 0x08 [TD]
Applicable INSIDEToolbox(s)	00.03.1x.xx Family <sup>a</sup>	
	00.03.12.00	0x00031200 b
	00.03.11.08	0x00031108
	00.03.10.02	0x00031002
	00.03.14.03	0x00031403

The TOE is a Secure Microcontroller (Security IC) that may be used in a variety of security applications, including, Banking, Identification, PayTV and embedded systems.

- The increase in the number and complexity of applications in the market of a Secure Microcontroller is reflected in the increase of the level of data security required. The security needs for the TOE can be summarised as being able to counter those who want to defraud, gain unauthorised access to data and control a system utilising the TOE. Therefore it is mandatory to:
  - maintain the integrity and the confidentiality of the content of the TOE memories as required by the end application(s)
  - maintain the correct execution of the software residing on the TOE
- This requires that the TOE especially maintains the integrity and the confidentiality of its security functionality.

The toolbox identification is output by the TOE when the self test function of the toolbox is called



TPG0210B-VIC-22Sep11

The Customer has the option to choose any member of the 00.03.1x.xx family of toolboxes, each toolbox is a subset of the 00.03.12.xx toolbox. This ST clearly states the functions applicable to each toolbox. Further information is given in section 1.4.2.2

- Protected information is in general secret or integrity sensitive data such as Personal Identification Numbers, Balance Value (Stored Value Cards), and Personal Data Files. Other protected information data representing the access rights; these include any cryptographic algorithms and keys needed for accessing and using the services provided by the system through use of the Security IC.
- The TOE can be used in smartcard application, a USB token or other devices. The intended environment is very large; and generally once issued the TOE may be stored and used anywhere, generally there is no control applied to the TOE and its operational environment.

#### 1.4.2 TOE Definition

# 1.4.2.1 TOE Definition Summary

#### **General Features**

- High-performance, Low-power 8-/16-bit RISC CPU <sup>®</sup> Core Enhanced RISC Architecture
  - 135 Powerful Instructions (Most Executed in a Single Clock Cycle)
- Operating Ranges: from 2.70v to 5.50v
- Compliant with EMV 2000 Specification
- Compliant with ICAO e-Passport Specification

#### Memory

- 288K Bytes of ROM Program
- 80K Bytes of EEPROM, including 128 OTP Bytes and 384 Bit-addressable Bytes
  - o 1 to 128-byte Program/Erase
  - o 1.25ms Program, 1.25ms Erase
- 8K Bytes of RAM Memory (6K bytes of 8-/16-bit RISC CPU RAM, 2K bytes of Ad-X<sup>TM</sup> RAM, shared with the 8-/16-bit RISC CPU core)

#### **Peripherals**

- One I/O port
- One ISO 7816 Controller
  - Up to 625 kbps at 5 MHz
  - Compliant with T = 0 and T = 1 Protocols
- Programmable Internal Oscillator (Up to 30 MHz for Ad-X and internal CPU clock)



- Three 16-bit Timers (One in contact, one in contactless, and one shared for contact/contactless modes)
- Random Number Generator
- 2-level Interrupt Controller
- Hardware DES and Triple DES with DPA Resistance
- Hardware AES
- Checksum Accelerator
- Code Signature Module
- CRC16 and 32 Engine (compliant with ISO/IEC 3309)
- 32-bit Cryptographic Accelerator (Ad-X for public key Operations)

#### Contacless

- Contactless Interface Controller (CIC) with full support for ISO/IEC 14443 Type B
   Protocol
- Supply Voltage Clamping and Regulation
- On-chip Tuning Capacitance: 68 pF 0r 90 pF
- 13.56 MHz Clock Extraction 6.78 MHz Internal Bus Frequency
- Baud Rates: 106 Kbps, 212 Kbps, 424 Kbps, and 848 Kbps
- DMA Capability

# **Security**

- Dedicated Hardware Protection Against SPA/DPA/DEMA/SEMA attacks
- Advanced Protection Against Physical Attack
- Environmental Protection Systems
- Voltage Monitor
- Frequency Monitor
- Temperature Monitor
- Glitch Detectors
- Light Protection
- Secure Memory Management / Access Protection



# **Security IC Embedded Software Developer Guidance Documents**

REF	Title	INSIDE Identifier	Version	Note
[TD]	AT90SC28880RCFV Technical Datasheet	TPR0397	F	Hardware Datasheet details the FSP
[AGD_AD-X]	AD-X Technical Datasheet	TPR0116	F	AD-X Hardware Datasheet
[APP_SEC]	Security Recommendations for 0.13 µm Products -2	TPR0456	С	General Security recommendations for the TOE
[APP_DES]	Secured Hardware DES/TDES for 0.13 µm Products	TPR0400	F	Hardware TDES Recommendations
[APP_AES]	Secured Hardware AES for 0.13 µm Products	TPR0428	D	Hardware AES Recommendations
[APP_CSM]	The Code Signature Module	TPR0409	С	Datasheet for the Code Signature Module
[APP_RNG]	Generating Random numbers to known standards for 0.13 µm Products	TPR0468	С	Details how to write a AIS31 driver using the hardware RNG and the AIS31 test routines from the INSIDE toolbox
[APP_TBX]	Toolbox 00.03.1x.xx on AT90SCXXXXC	TPR0454	С	Toolbox 00.03.1x.xx Datasheet details the FSP for the Toolbox functions
[APP_TBX_SEC]	Secure use of Tbx 00.03.1x.xx on AT90SC	TPR0455	С	Toolbox 00.03.1x.xx family Security recommendations
[ACT]	SmartACT User's Manual	TPR0134	D	Security IC developer Code entry user manual
[WSR]	Wafer Saw Recommendations	TPG0079	В	Wafer saw guidelines

**TOE Life Cycle Addresses** 

iuziqe

Function	Company	Location	
IC Design	INSIDE	INSIDE Rousset	
Dataprep		Zone Industrielle	
<ul> <li>Cryptographic Support</li> </ul>		13106 Rousset Cedex	
Software Development		France	
IC Design	INSIDE	INSIDE	
		Scottish Enterprise Technology Park	
		East Kilbride	
		G75 0QR	
		Scotland	
Wafer Fab	Lfoundry	Lfoundry Rousset	
		Zone Industrielle	
		13106 Rousset Cedex	
		France	
Mask Shop	Toppan Europe	Toppan Photomasks Europe	
		01109 Dresden Germany	
		91105 Corbeil Essonnes Cedex France	
Mask Shop	Compugraphics	Compugraphics International Limited	
		Newark Road North	
		Eastfield Industrial Estate	
		KY7 4NT	
		Scotland	
Mask Shop	TCE	Toppan Chengwha Electronics	
		1127-3 Hopin Road	
		Padeh City	
		Taoyuan	
		Taiwan 30080	
Test Centre	Atmel	Atmel Test Centre (ACP)	
		102 Accuracy Drive Corner Excellence Avenue	
		Carmetray Industrial Park 1	
		Canlubang City	
		4028 Laguna	
		Philippines	



# 1.4.2.2 TOE Detailed Description

8 Figure 1 gives an overview of the AT90SC28880RCFV device (Helium)

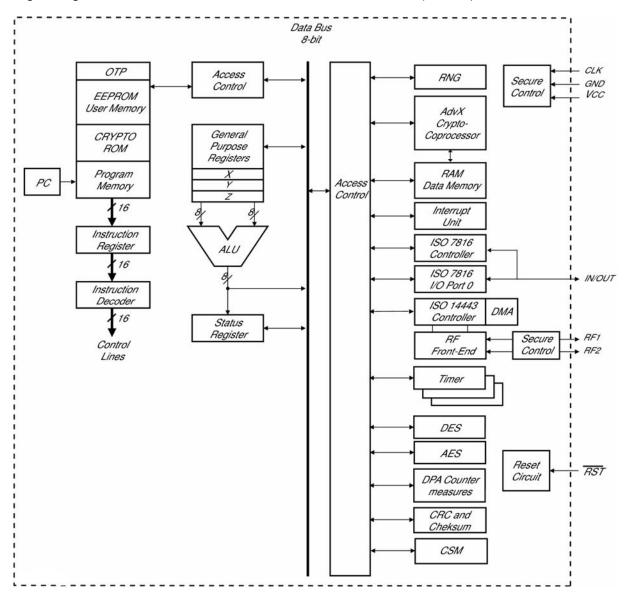


Figure 1: Block Diagram of the AT90SC28880RCFV TOE

- 9 The Target of Evaluation (TOE) is Secure Microcontroller (Security IC) it is composed of a processing unit, security components, I/O ports (both Contact and Contactless) ROM, EEPROM, and RAM memories.
- The TOE will contain software elements during its life cycle. This software falls into 3 distinct categories:
- Test Software
- Cryptographic Support Software



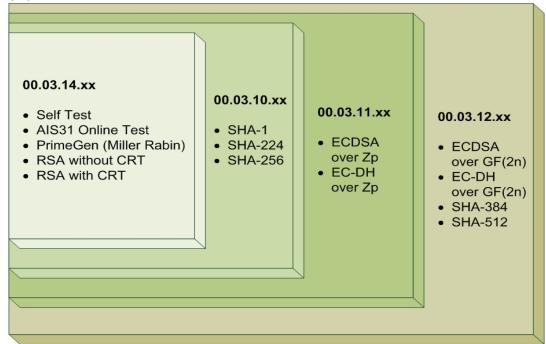
- Security IC Embedded Software
- Test Software: Test software includes the test programs that are produced as evidence to support the ATE class for the evaluation of the TOE. INSIDE Engineering ROM is provided to facilitate testing of the device, this Engineering ROM is applicable to Phases 2 and 3 of the TOE life Cycle. To further aid testing of the TOE, additional test programs may be loaded into the EEPROM. It must be noted that this Engineering ROM and associated test software is not part of the TOE. The entry and abuse of test modes (hardware) must be verified after TOE Delivery: this is evaluated according to the Common Criteria assurance family AVA\_VAN. Refer to TOE Summary Specification for further information.
- Cryptographic Support Software (Toolbox): The TOE where applicable also consists of a Cryptographic Toolbox provided by INSIDE. This Toolbox is part of the ROM embedded on the TOE within the Secure Core. The user of this document should refer to the TOE Summary specification of this document for the full details. The INSIDE Toolbox is considered part of the TOE.
- Security IC Embedded Software: The final version of the AT90SC28880RCFV device also includes embedded software, this final version of the product is referred to as a Composite Product. The Security IC Embedded Software can be stored in non-volatile non-programmable memories (ROM). But some parts of it (called supplements for the Security IC Embedded Software, refer to [PP]) may also be stored in non-volatile programmable memories (for instance EEPROM). All data managed by the Security IC Embedded Software is called User Data. In addition, Prepersonalisation Data [PP] belongs to the User Data.
- 14 The Composite Product comprises
  - the TOE
  - the Security IC Embedded Software comprising
    - Hard-coded Security IC Embedded Software (normally stored in ROM)
    - Soft-coded Security IC Embedded Software (normally stored in EEPROM) and
  - User Data (especially personalisation data and other data generated and used by the Security IC Embedded Software)
- The **Security IC Embedded Software** and the User Data are developed separately to the hardware TOE by the INSIDE Customers. Therefore **the Security IC Embedded Software is not part of the TOE**.

**Note:** even though the Security IC Embedded Software is not part of the TOE, the documentations delivered as evidence for the AGD Class (**Guidance Documentation**) aid the developer to ensure the correct operation of the device and more importantly the security functionality of the device and **is therefore part of the TOE**.



# 1.4.2.3 Cryptographic Toolbox Software

The TOE contains a member of the 00.03.1x.xx INSIDE Toolbox family. The 00.03.1x.xx family consists of 4 variants. The 4 variants are related to each other as shown.



- Toolbox 00.03.12.xx contains the full set of cryptographic functions, 00.03.11.xx is a subset of 00.03.12.xx. 00.03.10.xx is a subset 00.03.11.xx. 00.03.14.xx is a subset of 00.03.10.xx. Therefore all the functions available in the 00.03.14.xx are available in 00.03.10.xx, 00.03.11.xx and 00.03.12.xx and so on.
- 18 Therefore, the TOE comprises
  - the circuitry of the IC (hardware including the physical memories)
  - configuration data, initialisation data related to the IC Dedicated Software and the behaviour of the security functionality <sup>c</sup>
  - the associated guidance documentation
  - Cryptographic Support Software

The TOE is designed, and generated by the TOE Manufacturer

The TOE is intended to be used for a Secure Microcontroller product (Security IC), independent of the physical interface and the way it is packaged. Generally, a Security IC product may include other optional elements (such as specific hardware components, batteries, capacitors, antennae) but these are not in the scope of this Security Target.

which may also be coded in specific circuitry of the IC; for a definition refer to [PP]



TPG0210B-VIC-22Sep11

Note that the Security IC is usually packaged. However the way it is packaged is not specified here.

# 1.4.3 TOE life cycle

This security Target is fully conformant to the claimed PP, the full details of the Security IC life cycle is shown in the PP. This Security Target gives a short summary of the information given in the PP. Information is also given within this Security Target to expand on the applicable phases of the life cycle of the TOE.

# 1.4.3.1 Overview of the Composite Product Life Cycle

- The complex development and manufacturing processes of a Composite Product can be separated into seven distinct phases. The phases 2 and 3 of the Composite Product life cycle cover the TOE (IC) development and production:
  - The IC Development (Phase 2):
    - IC design
    - IC Dedicated Software development
  - The IC Manufacturing (Phase 3):
    - integration and photomask fabrication
    - IC production
    - IC testing
    - preparation
    - Pre-personalisation if necessary
- In addition, five important stages have to be considered in the Composite Product life cycle:
  - Security IC Embedded Software Development (Phase 1)
  - the IC Packaging (Phase 4)
  - the Composite Product finishing process, preparation and shipping to the personalisation line for the Composite Product (Composite Product Integration Phase 5)
  - the Composite Product personalisation and testing stage where the User Data is loaded into the Security IC's memory (Personalisation Phase 6)
  - the Composite Product usage by its issuers and consumers (Operational Usage Phase 7) which may include loading and other management of applications in the field



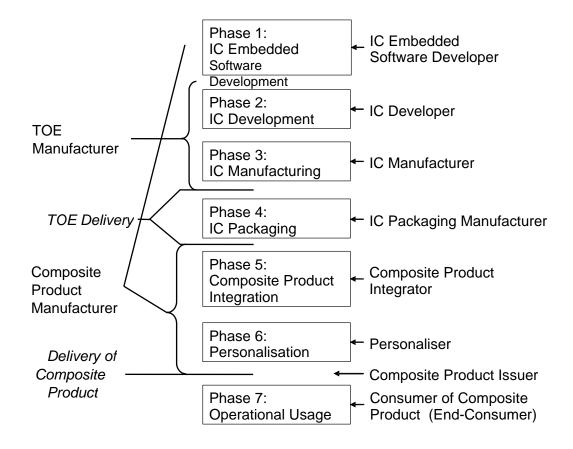


Figure 2: Definition of "TOE Delivery" and responsible Parties

- The Security IC Embedded Software is developed outside the TOE development in Phase 1. The TOE is developed in Phase 2 and produced in Phase 3. Then the TOE can be delivered in form of wafers or sawn wafers (dice).
- In the following the term "TOE Delivery" (refer to Figure 2) is uniquely used to indicate
  - after Phase 3 (or before Phase 4) if the TOE is delivered in form of wafers or sawn wafers (dice).
  - -The Protection Profile uniquely uses the term "TOE Manufacturer" (refer to Figure 2) which includes the following roles:
  - the IC Developer (Phase 2) and the IC Manufacturer (Phase 3)

The TOE is delivered after Phase 3 in form of wafers or sawn wafers (dice).

- Hence the "TOE Manufacturer" comprises all roles beginning with Phase 2 and before "TOE Delivery". Starting with "TOE Delivery" another party takes over the control of the TOE.
- 27 The Protection Profile uniquely uses the term "Composite Product Manufacturer" which includes all roles (outside TOE development and manufacturing) except the



End-consumer as user of the Composite Product (refer to Figure 2) which are the following:

- Security IC Embedded Software development (Phase 1)
- the IC Packaging Manufacturer (Phase 4)
   if the TOE is delivered after Phase 3 in form of wafers or sawn wafers (dice)
- the Composite Product Manufacturer (Phase 5) and the Personaliser (Phase 6).

# 1.4.3.2 Phases 2 and 3 of the TOE Life Cycle

# 1.4.3.3 Phase 2 IC Development

- The development of the TOE is applicable to phase 2 of the life cycle and can be split into two sections:
  - IC design
  - Cryptographic Support Software Development
- 29 **IC design:** IC design takes place across two locations, the INSIDE Design Centre in East Kilbride Scotland (EKB), and the design centre in Rousset France (RFO). The main project design team is located in EKB but some modules or libraries may originate in RFO.
- 30 **Cryptographic Support Software Development:** The Toolbox development takes place within the INSIDE Design Centre in France.
- To ensure security of both EKB and RFO, IC design takes place within a secure environment, access is controlled with full traceability. A dedicated security person is on site at all times. The IC and Toolbox development is achieved using appropriate development tools running on a secure network, all access to tools and data are controlled using appropriate restrictions and passwords, the full details are shown within the evidence provided for the ALC class. On completion of the design database, the data is transferred from EKB Design to RFO Dataprep to allow for generation of the Photomasks used to manufacture the TOE.



# 1.4.3.4 Phase 3 IC Manufacturing

- 32 The IC manufacturing falls into three sections
  - Dataprep and Mask Shop
  - Wafer Fab
  - Testing
- Dataprep and Mask Shop: The design database is delivered from the design centre to the Dataprep team within INSIDE Rousset France (RFO). This delivery and acceptance process and associated outputs are delivered as part of the evidence provided for the ALC class. The Photomasks used to manufacture the TOE are created by the Mask Shop. Once created the Photomasks are transferred to the Wafer Fab by a secure approved carrier. This transfer includes tamper evidence and full traceability.
- Wafer Fab: The TOE is manufactured within the Lfoundry Wafer Fabrication facility in France. The fabrication process occurs within the secure facility, as with the protection mechanisms in place in Phase 2 access to the fabrication facility is restricted. The batches are controlled using a tracking database to ensure that there is traceability of wafers at all times (including rejected wafers/dies). On completion of the fabrication process the wafers are transferred to the Atmel test facility for test and pre-personalisation. Transfer is by a secure carrier, includes tamper evidence, and has full traceability.
- Testing: The Atmel Test Centre is located in Laguna Philippines (ACP). This stage of the process includes production testing, pre-personalisation, configuration of the security functionality, wafer thinning and saw. The ACP facility has a controlled environment, access is restricted with full traceability, and dedicated security personnel are on site at all times.



# 1.4.3.5 Modes of Operation and life Cycle Phases

The TOE has three distinct modes of operation

Test Mode This mode is designed to allow authenticated test

**engineers** access to Test features of the TOE. This mode of operation is applicable up to the end of Phase 3 of the life cycle. This mode of operation is disabled by wafer

saw.

Package Mode This mode is designed to allow authenticated test

**engineers** access to a **subset** of the Test features of the TOE. This mode of operation is applicable to the full life

cycle of the TOE.

User Mode This is the Mode of operation that the end Security IC

(composite product) is intended to be used in. This mode of operation is dependant on the ROM and NVM code loaded. This mode of operation is available throughout the

life cycle of the TOE.

# 1.4.3.6 Composite Product Manufacturer Phases of the Life Cycle

- Although the pertinent phases of the Life cycle associated with the TOE and this Security Target are Phases 2 and 3; It should be noted that parts of the TOE and this Security Target relate to Phase 1 of the TOE life Cycle. The user of this document should note the following:
  - Tools and Emulator
  - Guidance Documents
  - Code Entry (Security IC Embedded Software Delivery)
- Tools and Emulator: To aid with the development of the Security IC Embedded Software, specific tools and an emulator configured to simulate the AT90SC28880RCFV and Toolbox can be delivered by INSIDE. The emulator and tools are treated with the same level of protection by INSIDE as the final IC.
- 39 **Guidance Documents:** To ensure that the end Composite Product is fully protected and that the SFR enforcing mechanisms can not be tampered with or bypassed, user guidance is delivered in Phase 1 to the Security IC Embedded Software Developer. Delivery procedures are in place to ensure the confidentiality of the sensitive information contained in this documentation set, including secure courier delivery with traceability is followed. Also all parties are covered with NDA before any information is delivered (this also is applicable to Tools and Emulator).
- 40 **Code Entry:** Guidance documents and a delivery tool (smartACT) are delivered to the Security IC Embedded Software Developer. The guidance document [ACT] describes how to use the smartACT tool and also how to securely transmit the final code to INSIDE for embedding on the final device. As part of the code delivery a Customer Option Form [COF] is also delivered to the Code entry team in EKB, this



- gives details of the options that the customer may choose for the AT90SC28880RCFV device.
- Guidance Documents and Code Entry documents are also delivered as evidence for the AGD class, to allow the ITSEF to use these as part of the search for vulnerabilities during the Vulnerability Assessment part of the evaluation.

# 2 Conformance Claims

This chapter contains details the conformance claims for the TOE.

### 2.1 CC Conformance Claim

- This Security Target claims to be conformant to the Common Criteria Version 3.1, Revision 3, July 2009.
- 44 Furthermore it claims to be CC Part 2 extended and CC Part 3 conformant. The extended Security Functional Requirements are defined in the Protection Profile.

# 2.2 Package Claim

The TOE is evaluated to EAL5 level augmented with AVA\_VAN.5 and ALC\_DVS.2.

## 2.3 PP Claim

This Security Target is strictly conformant to the Protection Profile BSI-PP-0035 "Security IC Platform Protection Profile"

## 2.4 PP Refinements

- The refinements to the PP within this security target relate to the Cryptographic Operations. The refinements and additions are taken from "Smartcard Integrated Circuit Augmentations" Version 1.0, March 2002, registered under the German Certification Scheme BSI-AUG-2002 [AUG].
- 48 Refinements are made to the following Security objectives for the environment:
- OE.Plat-Appl
- OE.Resp-Appl

# 2.5 PP Additions

- The following organisational security policies, security objectives, and security functional requirements have been added.
- P.Add-Functions
- A.Key-Function
- O.Add-Functions
- FCS\_COP.1

## 2.6 PP Claims Rationale

The differences between this Security Target and the BSI-PP-0035, that is the addition of:



- Organisational Security Policy
- Assumptions
- Security Objectives for the TOE
- Security Functional Requirements for the TOE
- Do not affect the conformance claim of this Security Target. The Rationale for the additions is given in section 6 and section 7 of the full Security Target.
- For each addition the appropriate section clearly shows the addition, that is, section 3, Section 4 and section 6.
- Although the PP recommends a EAL4 certification level with augmentations, the TOE claims an EAL5 plus certification level. This ST maintains the conformance to BSI-PP-0035, the rationale for this is given in section 6.2.1.
- All the Protection Profile requirements have been shown to be satisfied.



# 3 Security Problem Definition

This chapter describes the security aspects of the environment in which the TOE is intended to be used. As this security target is conformant to BSI-PP-0035, this section contains only the relevant details and a summary where applicable. For complete details refer to the Protection Profile.

# 3.1 Description of Assets

#### **Assets regarding the Threats**

- The assets (related to standard functionality) to be protected are
  - the User Data
  - the Security IC Embedded Software, stored and in operation
  - the security services provided by the TOE for the Security IC Embedded Software
- 57 The user (consumer) of the TOE places value upon the assets related to high-level security concerns:
  - SC1 integrity of User Data and of the Security IC Embedded Software (while being executed/processed and while being stored in the TOE's memories)
  - SC2 confidentiality of User Data and of the Security IC Embedded Software (while being processed and while being stored in the TOE's memories)
  - SC3 correct operation of the security services provided by the TOE for the Security IC Embedded Software
- According to this Protection Profile there is the following high-level security concern related to security service:
  - SC4 deficiency of random numbers.
- To be able to protect these assets the TOE shall protect its security functionality. Therefore critical information about the TOE shall be protected. Critical information includes:
  - logical design data, physical design data, IC Dedicated Software, and configuration data
  - Initialisation Data and Pre-personalisation Data, specific development aids, test and characterisation related data, material for software development support, and photomasks

Such information and the ability to perform manipulations assist in threatening the above assets.



# 3.2 Threats

- The threats are listed in PP-BSI-0035, only a summary is provided in this Security target.
- The standard threats to the TOE are shown in Figure 3.

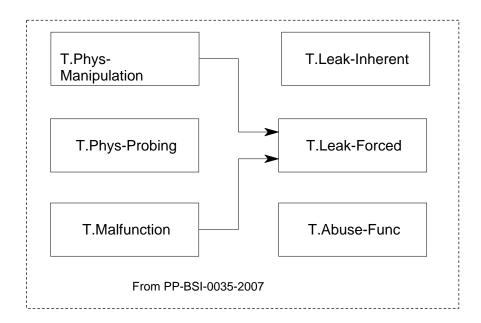


Figure 3: Standard Threats

The threats relating to specific security services are shown in Figure 4.




Figure 4: Threats related to security service

- The Security IC Embedded Software may be required to contribute to preventing the threats. At least it must not undermine the security provided by the TOE. For detail refer to the assumptions regarding the Security IC Embedded Software specified in Section 3.4
- The above security concerns are derived from considering the operational usage by the end-consumer (Phase 7) since
  - Phase 1 and the Phases from TOE Delivery up to the end of Phase 6 are covered by assumptions and
  - the development and production environment starting with Phase 2 up to TOE Delivery are covered by an organisational security policy.



# 3.3 Organisational Security Policies

The following Figure 5 shows the policies applied in this Security Target.

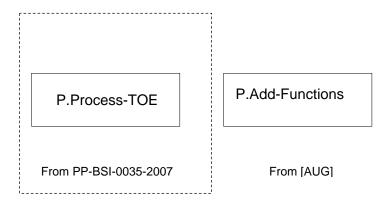


Figure 5: Policies

The IC Developer / Manufacturer must apply the policy "Protection during TOE Development and Production (P.Process-TOE)" as specified below.

P.Process-TOE Protection during TOE Development and Production

An accurate identification must be established for the TOE. This requires that each instantiation of the TOE carries this unique identification.

- The accurate identification is introduced at the end of the production test in phase 3. Therefore the production environment must support this unique identification.
- The IC Developer / Manufacturer must apply the policy "Additional Specific Security Functionality (P.Add-Functions)" as specified below.

P.Add-Functions Additional Specific Security Functionality

The TOE shall provide the following specific security functionality to the Security IC Embedded Software:

- TDES d
- AES
- RSA without CRT e \*
- RSA with CRT \*

The functions marked \* are applicable to toolbox versions 00.03.14.xx, 00.03.10.xx, 00.03.11.xx, 00.03.12.xx



The function TDES and AES are based on hardware dedicated parts of the TOE and are applicable to all versions of the TOE

- Miller Rabin algorithm \*
- Secure Hash (SHA) + f
- ECDSA over Zp <sup>‡ g</sup>
- EC-DH over Zp <sup>‡</sup>
- ECDSA over GF(2n) ^ h
- EC-DH over GF(2n) ^

# 3.4 Assumptions

- Full details of the assumptions are listed in PP-BSI-0035, only a summary is provided in this Security Target. Full details are given for the additional assumption taken from [AUG].
- 70 The following Figure 6 shows the assumptions applied in this Security Target.

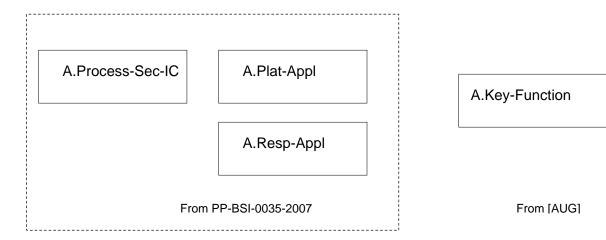


Figure 6: Assumptions



The functions marked <sup>+</sup> are applicable to toolbox versions 00.03.10.xx, 00.03.11.xx, 00.03.12.xx

The functions marked <sup>‡</sup> are applicable to toolbox versions 00.03.11.xx, 00.03.12.xx

h The functions marked ^ are applicable to toolbox version 00.03.12.xx

71 Appropriate "Protection during Packaging, Finishing and Personalisation (A.Process-Sec-IC)" must be ensured after TOE Delivery up to the end of Phase 6, as well as during the delivery to Phase 7 as specified below.

A.Process-Sec-IC Protection during Packaging, Finishing and Personalisation

It is assumed that security procedures are used after delivery of the TOE by the TOE Manufacturer up to delivery to the endconsumer to maintain confidentiality and integrity of the TOE and of its manufacturing and test data (to prevent any possible copy, modification, retention, theft or unauthorised use).

This means that the Phases after TOE Delivery (refer to Section 1.4.3) are assumed to be protected appropriately. For a list of assets to be protected see below.

- 72 The information and material produced and/or processed by the Security IC Embedded Software Developer in Phase 1 and by the Composite Product Manufacturer can be grouped as follows:
  - the Security IC Embedded Software including specifications, implementation and related documentation
  - pre-personalisation and personalisation data including specifications of formats and memory areas, test related data
  - the User Data and related documentation
  - material for software development support
- 73 The developer of the Security IC Embedded Software must ensure the appropriate "Usage of Hardware Platform (A.Plat-Appl)" while developing this software in Phase 1 as specified below.

A.Plat-Appl Usage of Hardware Platform

The Security IC Embedded Software is designed so that the requirements from the following documents are met: (i) TOE guidance documents (refer to the Common Criteria assurance class AGD) such as the hardware data sheet, and the hardware application notes, and (ii) findings of the TOE evaluation reports relevant for the Security IC Embedded Software as documented in the certification report.

The developer of the Security IC Embedded Software must ensure the appropriate "Treatment of User Data (A.Resp-Appl)" while developing this software in Phase 1 as specified below.

A.Resp-Appl Treatment of User Data

All User Data is owned by the Security IC Embedded Software. Therefore, it must be assumed that security relevant User Data (especially cryptographic keys) are treated by the Security IC



Embedded Software as defined for its specific application context.

75 The developer of the Security IC Embedded Software must ensure the appropriate "Usage of key-dependent Functions (A.Key-Function)" while developing this software in Phase 1 as specified below.

A.Key-Function Usage of Key-dependent Functions

Key-dependent functions (if any) shall be implemented in the Security IC Embedded Software in a way that they are not susceptible to leakage attacks (as described under T.Leak-Inherent and T.Leak-Forced).

Note that here the routines which may compromise keys when being executed are part of the Security IC Embedded Software. In contrast to this the threats T.Leak-Inherent and T.Leak-Forced address (i) the cryptographic routines which are part of the TOE and (ii) the processing of User Data including cryptographic keys.



# 4 Security Objectives

The full details of the Security Objectives are listed in PP-BSI-0035, only a summary is provided in this Security target.

# 4.1 Security Objectives for the TOE

- 77 The user has the following standard high-level security goals related to the assets:
  - SG1 maintain the integrity of User Data and of the Security IC Embedded Software (when being executed/processed and when being stored in the TOE's memories) as well as
  - SG2 maintain the confidentiality of User Data and of the Security IC Embedded Software (when being processed and when being stored in the TOE's memories).

The Security IC may not distinguish between User Data which are public known or kept confidential. Therefore the security IC shall protect the confidentiality and integrity of the User Data, unless the Security IC Embedded Software chooses to disclose or modify it.

In particular, integrity of the Security IC Embedded Software means that it is correctly being executed which includes the correct operation of the TOE's functionality. Though the Security IC Embedded Software (normally stored in the ROM) will in many cases not contain secret data or algorithms, it must be protected from being disclosed, since for instance knowledge of specific implementation details may assist an attacker.

- SG3 maintain the correct operation of the security services provided by the TOE for the Security IC Embedded Software.
- These standard high-level security goals in the context of the security problem definition build the starting point for the definition of security objectives as required by the Common Criteria (refer to Figure 7). Note that the integrity of the TOE is a means to reach these objectives.



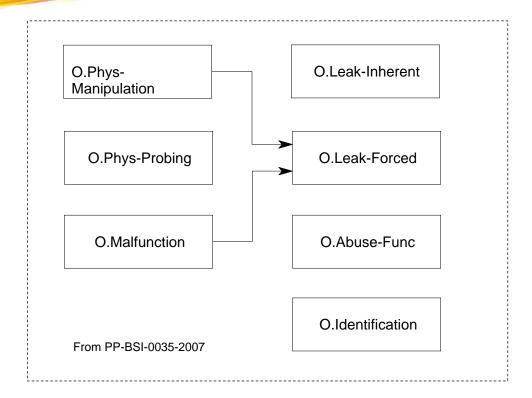


Figure 7: Standard Security Objectives

- According to this Security Target there is the following high-level security goal related to specific functionality:
  - SG4 provide true random numbers.
- The additional high-level security considerations are refined below by defining security objectives as required by the Common Criteria (refer to Figure 8).

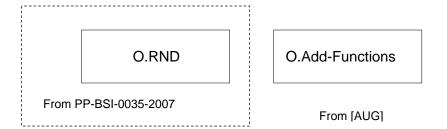


Figure 8: Security Objectives related to Specific Functionality



# Security Objectives related to Specific Functionality (referring to SG4)

The TOE shall provide "Additional Specific Security Functionality (O.Add-Functions)" [AUG] as specified below.

O.Add-Functions Additional Specific Security Functionality

The TOE shall provide the following specific security functionality to the Security IC Embedded Software:

- TDES i
- AES
- RSA without CRT j \*
- RSA with CRT \*
- Miller Rabin algorithm \*
- Secure Hash (SHA) + k
- ECDSA over Zp <sup>‡ |</sup>
- EC-DH over Zp <sup>‡</sup>
- ECDSA over GF(2n) ^ m
- EC-DH over GF(2n) ^

# 4.2 Security Objectives for the Security IC Embedded Software development Environment

The development of the Security IC Embedded Software is outside the development and manufacturing of the TOE (cf. section 1.4.3). The Security IC Embedded Software defines the operational use of the TOE. This section describes the security objectives for the operational environment enforced by the Security IC Embedded Software.



The function TDES and AES are based on hardware dedicated parts of the TOE and are applicable to all versions of the TOE

The functions marked \* are applicable to toolbox versions 00.03.14.xx, 00.03.10.xx, 00.03.11.xx, 00.03.12.xx

The functions marked <sup>+</sup> are applicable to toolbox versions 00.03.10.xx, 00.03.11.xx, 00.03.12.xx

The functions marked <sup>‡</sup> are applicable to toolbox versions 00.03.11.xx, 00.03.12.xx

The functions marked ^ are applicable to toolbox version 00.03.12.xx

#### Phase 1

The Security IC Embedded Software shall provide "Usage of Hardware Platform (OE.Plat-Appl)" as specified below.

OE.Plat-Appl Usage of Hardware Platform

To ensure that the TOE is used in a secure manner the Security IC Embedded Software shall be designed so that the requirements from the following documents are met: (i) hardware data sheet for the TOE, (ii) data sheet of the IC Dedicated Software of the TOE, (iii) TOE application notes, other guidance documents, and (iv) findings of the TOE evaluation reports relevant for the Security IC Embedded Software as referenced in the certification report.

The TOE supports cipher schemes as additional specific security functionality. If required the Security IC Embedded Software shall use the cryptographic services of the TOE and their interface as specified. When key-dependent functions implemented in the Security IC Embedded Software are just being executed, the Security IC Embedded Software must provide protection against disclosure of confidential data (User Data) stored and/or processed in the TOE by using the methods described under "Inherent Information Leakage (T.Leak-Inherent)" and "Forced Information Leakage (T.Leak-Forced)" [AUG].

The Security IC Embedded Software shall provide "Treatment of User Data (OE.Resp-Appl)" as specified below.

OE.Resp-Appl Treatment of User Data

Security relevant User Data (especially cryptographic keys) are treated by the Security IC Embedded Software as required by the security needs of the specific application context.

For example the Security IC Embedded Software will not disclose security relevant User Data to unauthorised users or processes when communicating with a terminal.

By definition, cipher or plain text data and cryptographic keys are User Data. The Security IC Embedded Software shall treat this data appropriately, use only proper secret keys (chosen from a large key space) as input for the cryptographic function of the TOE and use keys and functions appropriately in order to ensure the strength of the cryptographic operation.

This means that keys are treated as confidential as soon as they are generated. The keys must be unique with a very high probability, as well as cryptographically strong. For example, it must be ensured that it is not practical to derive the private key from a public key if asymmetric algorithms are used. If keys are imported into the TOE and/or derived from other keys, quality and confidentiality must be maintained. This implies that appropriate key management has to be realised in the environment [AUG].



# 4.3 Security Objectives for the operational Environment

# **TOE Delivery up to the end of Phase 6**

Appropriate "Protection during Packaging, Finishing and Personalisation (OE.Process-Sec-IC)" must be ensured after TOE Delivery up to the end of Phases 6, as well as during the delivery to Phase 7 as specified below.

OE.Process-Sec-IC Protection during composite product manufacturing

Security procedures shall be used after TOE Delivery up to delivery to the end-consumer to maintain confidentiality and integrity of the TOE and of its manufacturing and test data (to prevent any possible copy, modification, retention, theft or unauthorised use).

This means that Phases after TOE Delivery up to the end of Phase 6 (refer to Section 1.4.3) must be protected appropriately. For a preliminary list of assets to be protected refer to (Section 3.4, A.Process-Sec-IC).



# 4.4 Security Objectives Rationale

Table 1 below shows how the assumptions, threats, and organisational security policies are addressed by the objectives.

Assumption, Threat or Organisational Security Policy	Security Objective	Notes
A.Plat-Appl	OE.Plat-Appl	Phase 1
A.Resp-Appl	OE.Resp-Appl	Phase 1
A.Key-Function	OE.Resp-Appl OE.Plat-Appl	Phase 1
P.Process-TOE	O.Identification	Phase 2 – 3 optional Phase 4
A.Process-Sec-IC	OE.Process-Sec-IC	Phase 5 – 6 optional Phase 4
T.Leak-Inherent	O.Leak-Inherent	
T.Phys-Probing	O.Phys-Probing	
T.Malfunction	O.Malfunction	
T.Phys-Manipulation	O.Phys-Manipulation	
T.Leak-Forced	O.Leak-Forced	
T.Abuse-Func	O.Abuse-Func	
T.RND	O.RND	
P.Add-Functions	O.Add-Functions	

Table 1: Security Objectives versus Assumptions, Threats or Policies

# 5 Extended Components Definition

- The extended components:
  - FCS\_RNG.1
  - FMT\_LIM.1
  - FMT\_LIM.2
  - FAU\_SAS.1
- Are defined within the Protection Profile [PP] that this Security Target is strictly conformant to.



# 6 IT Security Requirements

89 The standard Security Requirements are shown in Figure 9. These security components are listed and explained below.

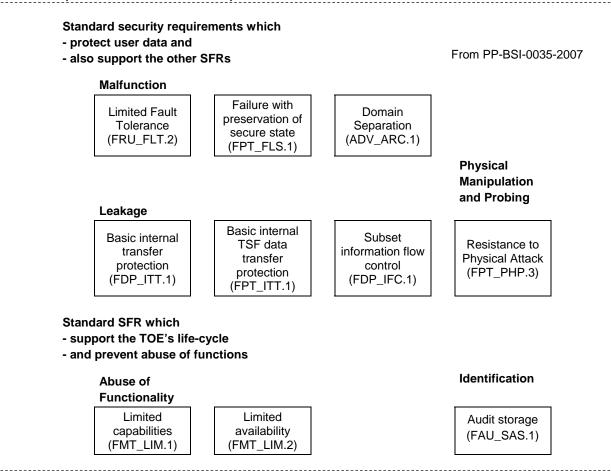


Figure 9: Standard Security Requirements

The Security Functional Requirements related to Specific Functionality are shown in Figure 10. These security functional components are listed and explained below.

# Standard SFR related to Specific Functionality Random From PP-BSI-0035-2007 From [AUG] Random Numbers Random Number Generation (FCS\_RNG.1) Cryptography Cryptography Cryptography

Figure 10: Security Functional Requirements related to Specific Functionality



# 6.1 Security Functional Requirements for the TOE

In order to define the Security Functional Requirements Part 2 of the Common Criteria was used. However, some Security Functional Requirements have been refined (please refer to the Protection Profile [PP]).

#### **Malfunctions**

92 The TOE shall meet the requirement "Limited fault tolerance (FRU\_FLT.2)" as specified below.

FRU FLT.2 Limited fault tolerance

Hierarchical to: FRU\_FLT.1 Degraded fault tolerance

FRU\_FLT.2.1 The TSF shall ensure the operation of all the TOE's capabilities

when the following failures occur: exposure to operating conditions which are not detected according to the requirement Failure with preservation of secure state

(FPT FLS.1) n.

Dependencies: FPT\_FLS.1 Failure with preservation of secure state.

Refinement: The term "failure" above also covers "circumstances". The

TOE prevents failures for the "circumstances" defined

above.

The TOE shall meet the requirement "Failure with preservation of secure state (FPT FLS.1)" as specified below.

**FPT FLS.1** Failure with preservation of secure state

Hierarchical to: No other components.

FPT\_FLS.1.1 The TSF shall preserve a secure state when the following types

of failures occur: exposure to operating conditions which may not be tolerated according to the requirement Limited fault tolerance (FRU\_FLT.2) and where therefore a

malfunction could occur°.

Dependencies: No dependencies.

Refinement: The term "failure" above also covers "circumstances". The

TOE prevents failures for the "circumstances" defined

above.

TSF\_AUDIT\_ACTION details the operating conditions that are not tolerated by the TOE. The TOE takes action through TSF\_AUDIT\_ACTION to ensure the TOE fails in a secure state.



TPG0210B-VIC-22Sep11

The TOE operates in a stable way within this operating window, this is verified during the development and manufacturing phase of the life cycle. This is also verified by the ITSEF during the ATE Assurance Class analysis.

#### Refinement Note

Environmental conditions include but are not limited to power supply, clock, and other external signals (e.g. reset signal) necessary for the TOE operation.

#### **Abuse of Functionality**

The TOE shall meet the requirement "Limited capabilities (FMT\_LIM.1)" as specified below (Common Criteria Part 2 extended).

FMT\_LIM.1 Limited capabilities

Hierarchical to: No other components.

FMT\_LIM.1.1 The TSF shall be designed and implemented in a manner that

limits their capabilities so that in conjunction with "Limited availability (FMT\_LIM.2)" the following policy is enforced: Deploying Test Features after TOE Delivery does not allow User Data to be disclosed or manipulated, TSF data to be disclosed or manipulated, software to be reconstructed and no substantial information about construction of TSF

to be gathered which may enable other attacks<sup>p</sup>.

Dependencies: FMT\_LIM.2 Limited availability.

The TOE shall meet the requirement "Limited availability (FMT\_LIM.2)" as specified below (Common Criteria Part 2 extended).

FMT\_LIM.2 Limited availability

Hierarchical to: No other components.

FMT\_LIM.2.1 The TSF shall be designed and implemented in a manner that

limits their availability so that in conjunction with "Limited capabilities (FMT\_LIM.1)" the following policy is enforced:

Deploying Test Features after TOE Delivery does not allow User Data to be disclosed or manipulated, TSF data to be disclosed or manipulated, software to be reconstructed and no substantial information about construction of TSF

to be gathered which may enable other attacks<sup>q</sup>.

Dependencies: FMT\_LIM.1 Limited capabilities.



TSF\_TEST details the Limited capability and availability policy.

<sup>&</sup>lt;sup>q</sup> TSF\_TEST details the Limited capability and availability policy.

The TOE shall meet the requirement "Audit storage (FAU\_SAS.1)" as specified below (Common Criteria Part 2 extended).

FAU\_SAS.1 Audit storage

Hierarchical to: No other components.

Dependencies: No dependencies.

FAU\_SAS.1.1 The TSF shall provide *the test process before TOE Delivery*<sup>r</sup>

with the capability to store the Initialisation Data and/or Prepersonalisation Data and/or supplements of the Security IC

Embedded Software<sup>s</sup> in the Non-Volatile Memory.

## **Physical Manipulation and Probing**

97 The TOE shall meet the requirement "Resistance to physical attack (FPT\_PHP.3)" as specified below.

**FPT\_PHP.3** Resistance to physical attack

Hierarchical to: No other components.

Dependencies: No dependencies.

FPT\_PHP.3.1 The TSF shall resist *physical manipulation and physical* 

**probing** to the **TSF**<sup>u</sup> by responding automatically such that

the SFRs are always enforced.

Refinement: The TSF will implement appropriate mechanisms to

continuously counter physical manipulation and physical probing. Due to the nature of these attacks (especially manipulation) the TSF can by no means detect attacks on all of its elements. Therefore, permanent protection against these attacks is required ensuring that security functional requirements are enforced. Hence, "automatic response" means here (i) assuming that there might be an attack at any time and (ii) countermeasures are provided at any time.



The code entry process allows the Security IC Embedded Software developer to deliver pre-personalisation data, details are given in the smartACT manual [ACT]. Some configuration of the TOE is allowed using the [COF].

The Security IC Embedded Software Developer may deliver data during the code entry process [ACT].

Direct Probing, manipulation by operating the TOE, out with the specified operating conditions [TD].

<sup>&</sup>lt;sup>u</sup> The TSF are detailed in TOE Summary Specification Section.

## Leakage

The TOE shall meet the requirement "Basic internal transfer protection (FDP\_ITT.1)" as specified below.

FDP\_ITT.1 Basic internal transfer protection

Hierarchical to: No other components.

FDP\_ITT.1.1 The TSF shall enforce the **Data Processing Policy** at to prevent

the **disclosure or modification** of user data when it is transmitted between physically-separated parts of the TOE.

Dependencies: [FDP\_ACC.1 Subset access control, or FDP\_IFC.1 Subset

information flow control]

Refinement: The different memories, the CPU and other functional units

of the TOE (e.g. a cryptographic co-processor) are seen as

physically-separated parts of the TOE.

The TOE shall meet the requirement "Basic internal TSF data transfer protection (FPT\_ITT.1)" as specified below.

**FPT\_ITT.1** Basic internal TSF data transfer protection

Hierarchical to: No other components.

FPT\_ITT.1.1 The TSF shall protect TSF data from disclosure or

modification when it is transmitted between separate parts of

the TOE.

Dependencies: No dependencies.

Refinement: The different memories, the CPU and other functional units

of the TOE (e.g. a cryptographic co-processor) are seen as

separated parts of the TOE.

This requirement is equivalent to FDP\_ITT.1 above but refers to TSF data instead of User Data. Therefore, it should be understood as to refer to the same **Data Processing Policy** defined under FDP\_IFC.1 below.

The TOE shall meet the requirement "Subset information flow control (FDP\_IFC.1)" as specified below:

FDP\_IFC.1 Subset information flow control

Hierarchical to: No other components.

FDP\_IFC.1.1 The TSF shall enforce the **Data Processing Policy** on **all** 

confidential data when they are processed or transferred by the TOE or by the Security IC Embedded Software b.

The user of this document should refer to TSF\_LEAK\_PROTECT for the SFP: Data Processing Policy



Dependencies: FDP\_IFF.1 Simple security attributes

The following Security Function Policy (SFP) **Data Processing Policy** is defined for the requirement "Subset information flow control (FDP\_IFC.1)":

User Data and TSF data shall not be accessible from the TOE except when the Security IC Embedded Software decides to communicate the User Data via an external interface. The protection shall be applied to confidential data only but without the distinction of attributes controlled by the Security IC Embedded Software.

#### **Random Numbers**

The TOE shall meet the requirement "Quality metric for random numbers (FCS\_RNG.1)" as specified below (Common Criteria Part 2 extended).

FCS\_RNG.1 Random number generation

Hierarchical to: No other components.

FCS\_RNG.1.1 The TSF shall provide a *physical* random number generator

that implements total failure test of the random source, and

online test capability.

FCS\_RNG.1.2 The TSF shall provide random numbers that meet **AIS31 Class** 

P2 quality metric.

Dependencies: No dependencies.

### Cryptography

The TOE shall meet the requirement "Cryptographic Operation (FCS\_COP.1)" as specified below.

FCS\_COP.1/TDES Cryptographic operation

Hierarchical to: No other components.

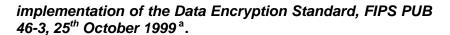
FCS\_COP.1.1 The TSF shall perform *hardware TDES encryption and* 

decryption in accordance with a specified cryptographic algorithm: triple Data Encryption Standard (TDES) and cryptographic key sizes: 112-bit cryptographic key sizes that meet the following: E-D-E two-key triple-encryption



The user of this document should refer to TSF\_LEAK\_PROTECT for the SFP: Data Processing Policy

The sensitive information that must be protected includes information when transferred from one memory location to another by the user or Security IC Embedded Software or being operated on by the hardware processors. This information must be protected as it would allow an attacker to gain knowledge of the functions of the TOE TSF, or gain access to cryptographic key information.



Dependencies: (FDP\_ITC.1 Import of user data without security attributes or

FDP\_ITC.2 Import of user data with security attributes or

FCS\_CKM.1 Cryptographic key generation) FCS\_CKM.4 Cryptographic key destruction

dedicated part of the TOE and is applicable to all

versions of the TOE



E-D-E =The simplest variant of TDES operates as follows: DES(k3;DES(k2;DES(k1;M))), where M is the message block to be encrypted and k1, k2, and k3 are DES keys. This variant is commonly known as EEE because all three DES operations are encryptions. In order to simplify interoperability between DES and TDES the middle step is usually replaced with decryption (EDE mode): DES(k3;DES - 1(k2;DES(k1;M))) and so a single DES encryption with key k can be represented as TDES-EDE with k1 = k2 = k3 = k. The choice of decryption for the middle step does not affect the security of the algorithm.

FCS\_COP.1/AES Cryptographic operation

Hierarchical to: No other components.

FCS\_COP.1.1 The TSF shall perform hardware AES encryption and

decryption in accordance with a specified cryptographic algorithm: Advanced Encryption Standard (AES) and cryptographic key sizes: 128-bit, 192-bit and 256-bit cryptographic key sizes that meet the following FIPS 197

November 26, 2001.

Dependencies: (FDP\_ITC.1 Import of user data without security attributes or

FDP ITC.2 Import of user data with security attributes or

FCS\_CKM.1 Cryptographic key generation) FCS\_CKM.4 Cryptographic key destruction

dedicated part of the TOE and is applicable to all

versions of the TOE

FCS\_COP.1/SHA-1 Cryptographic operation

Hierarchical to: No other components.

FCS COP.1.1 The TSF shall perform data signing in accordance with a

specified cryptographic algorithm: **SHA-1** and cryptographic key sizes: **no cryptographic key size** that meet the following:

Secure Hash Standard, FIPS 180-2, 2002 August 1.

Dependencies: (FDP\_ITC.1 Import of user data without security attributes or

FDP ITC.2 Import of user data with security attributes or

FCS\_CKM.1 Cryptographic key generation) FCS\_CKM.4 Cryptographic key destruction

Note on SHA-1 SHA-1 Crytographic operation is only applicable to

versions of the TOE including the following INSIDE

Toolboxes: 00.03.10.xx, 00.03.11.xx, 00.03.12.xx

FCS\_COP.1/SHA-224 Cryptographic operation

Hierarchical to: No other components.

FCS\_COP.1.1 The TSF shall perform data signing in accordance with a

specified cryptographic algorithm: **SHA-224** and cryptographic key sizes: **no** cryptographic key size that meet the following:

Secure Hash Standard, FIPS 180-2, 2002 August 1.

Dependencies: (FDP\_ITC.1 Import of user data without security attributes or

FDP\_ITC.2 Import of user data with security attributes or

FCS\_CKM.1 Cryptographic key generation) FCS\_CKM.4 Cryptographic key destruction

Note on SHA-224 SHA-224 Crytographic operation is only applicable to

versions of the TOE including the following INSIDE

Toolboxes: 00.03.10.xx, 00.03.11.xx, 00.03.12.xx

FCS\_COP.1/SHA-256 Cryptographic operation

Hierarchical to: No other components.

FCS\_COP.1.1 The TSF shall perform data signing in accordance with a

specified cryptographic algorithm: **SHA-256** and cryptographic key sizes: **no cryptographic key size** that meet the following:

Secure Hash Standard, FIPS 180-2, 2002 August 1.

Dependencies: (FDP\_ITC.1 Import of user data without security attributes or

FDP\_ITC.2 Import of user data with security attributes or

FCS\_CKM.1 Cryptographic key generation) FCS\_CKM.4 Cryptographic key destruction

Note on SHA-256 SHA-256 Crytographic operation is only applicable to

versions of the TOE including the following INSIDE

Toolboxes: 00.03.10.xx, 00.03.11.xx, 00.03.12.xx

FCS\_COP.1/SHA-384 Cryptographic operation

Hierarchical to: No other components.

FCS\_COP.1.1 The TSF shall perform data signing in accordance with a

specified cryptographic algorithm: **SHA-384** and cryptographic key sizes: **no** cryptographic key size that meet the following:

Secure Hash Standard, FIPS 180-2, 2002 August 1.

Dependencies: (FDP\_ITC.1 Import of user data without security attributes or

FDP\_ITC.2 Import of user data with security attributes or

FCS\_CKM.1 Cryptographic key generation) FCS\_CKM.4 Cryptographic key destruction

Note on SHA-384 SHA-384 Crytographic operation is only applicable to

versions of the TOE including the following INSIDE

Toolbox: 00.03.12.xx

FCS\_COP.1/SHA-512 Cryptographic operation

Hierarchical to: No other components.

FCS\_COP.1.1 The TSF shall perform data signing in accordance with a

specified cryptographic algorithm: **SHA-512** and cryptographic key sizes: **no cryptographic key size** that meet the following:

Secure Hash Standard, FIPS 180-2, 2002 August 1.

Dependencies: (FDP\_ITC.1 Import of user data without security attributes or

FDP\_ITC.2 Import of user data with security attributes or

FCS\_CKM.1 Cryptographic key generation) FCS\_CKM.4 Cryptographic key destruction

Note on SHA-512 SHA-512 Crytographic operation is only applicable to

versions of the TOE including the following INSIDE

Toolbox: 00.03.12.xx

FCS\_COP.1/RSA without CRT Cryptographic operation

Hierarchical to: No other components.

FCS\_COP.1.1 The TSF shall perform data encryption and decryption in

accordance with a specified cryptographic algorithm: RSA without CRT and cryptographic key sizes: between 96 bits and 2624 bits that meet the following: PKCS#1 V2.0, 1st

October, 1998.

Dependencies: (FDP ITC.1 Import of user data without security attributes or

FDP\_ITC.2 Import of user data with security attributes or

FCS\_CKM.1 Cryptographic key generation) FCS\_CKM.4 Cryptographic key destruction

Note on RSA without CRT RSA without CRT Crytographic operation is only

applicable to versions of the TOE including the following INSIDE Toolboxes: 00.03.14.xx, 00.03.10.xx,

00.03.11.xx, 00.03.12.xx

FCS\_COP.1/RSA with CRT Cryptographic operation

Hierarchical to: No other components.

FCS\_COP.1.1 The TSF shall perform *data encryption and decryption* in

accordance with a specified cryptographic algorithm: **RSA with CRT data** and cryptographic key sizes: **between 192 bits and 3520 bits** that meet the following: **PKCS#1 V2.0, 1**<sup>st</sup> **October,** 

1998.

Dependencies: (FDP\_ITC.1 Import of user data without security attributes or

FDP\_ITC.2 Import of user data with security attributes or

FCS\_CKM.1 Cryptographic key generation) FCS\_CKM.4 Cryptographic key destruction

Note on RSA with CRT RSA with CRT Crytographic operation is only applicable

to versions of the TOE including the following INSIDE Toolboxes: 00.03.14.xx, 00.03.10.xx, 00.03.11.xx,

00.03.12.xx

FCS\_COP.1/EC-DSA over Zp Cryptographic operation

Hierarchical to: No other components.

FCS\_COP.1.1 The TSF shall perform *signature generation and verification* 

in accordance with a specified cryptographic algorithm: **EC-DSA over Zp** and cryptographic key sizes: **between 192 bits** 

and 521 bits that meet the following: FIPS 186-3

Dependencies: (FDP\_ITC.1 Import of user data without security attributes or

FDP\_ITC.2 Import of user data with security attributes or

FCS\_CKM.1 Cryptographic key generation) FCS\_CKM.4 Cryptographic key destruction

applicable to versions of the TOE including the following INSIDE Toolboxes: 00.03.11.xx, 00.03.12.xx

FCS\_COP.1/EC-DH over ZpCryptographic operation

Hierarchical to: No other components.

FCS\_COP.1.1 The TSF shall perform *signature generation and verification* 

in accordance with a specified cryptographic algorithm: *EC-DH* over *Zp* and cryptographic key sizes: between 192 bits and 521 bits that meet the following: *ISO* 15946-3:2002 for *ECDH* 

standard.

Dependencies: (FDP\_ITC.1 Import of user data without security attributes or

FDP\_ITC.2 Import of user data with security attributes or

FCS\_CKM.1 Cryptographic key generation) FCS\_CKM.4 Cryptographic key destruction

applicable to versions of the TOE including the following INSIDE Toolboxes: 00.03.11.xx, 00.03.12.xx

## FCS\_COP.1/ECDSA over GF(2n) Cryptographic operation

Hierarchical to: No other components.

FCS\_COP.1.1 The TSF shall perform *signature generation and verification* 

in accordance with a specified cryptographic algorithm: **ECDSA** over **GF(2n)** and cryptographic key sizes: **between 192 bits** 

and 521 bits that meet the following: FIPS 186-3

Dependencies: (FDP ITC.1 Import of user data without security attributes or

FDP\_ITC.2 Import of user data with security attributes or

FCS\_CKM.1 Cryptographic key generation) FCS\_CKM.4 Cryptographic key destruction

Note on ECDSA over GF(2n) ECDSA over GF(2n) Crytographic operation is only

applicable to versions of the TOE including the

following INSIDE Toolbox: 00.03.12.xx

FCS\_COP.1/EC-DH over GF(2n) Cryptographic operation

Hierarchical to: No other components.

FCS\_COP.1.1 The TSF shall perform *signature generation and verification* 

in accordance with a specified cryptographic algorithm: *EC-DH* over *GF(2n)* and cryptographic key sizes: between 192 bits and 521 bits that meet the following: ISO 15946-3:2002 for

ECDH standard.

Dependencies: (FDP\_ITC.1 Import of user data without security attributes or

FDP\_ITC.2 Import of user data with security attributes or

FCS\_CKM.1 Cryptographic key generation) FCS\_CKM.4 Cryptographic key destruction

Note on EC-DH over GF(2n) EC-DH over GF(2n) Crytographic operation is only

applicable to versions of the TOE including the

following INSIDE Toolbox: 00.03.12.xx



# 6.2 Security Assurance Requirements for the TOE

- 104 This Security Target is evaluated according to
- 105 Security Target evaluation (Class ASE)
- The "Security Assurance Requirements for the TOE", for the evaluation of the Helium TOE are those taken from the

Evaluation Assurance Level 5 (EAL5)

and augmented by taking the following components:

ALC DVS.2, and AVA VAN.5.

107 The assurance requirements are (augmentation from EAL5+ highlighted)

## **Class ADV: Development**

Architectural design	(ADV_ARC.1)
Functional specification	(ADV_FSP.5)
Implementation representation	(ADV_IMP.1)
Well-structured internals	(ADV_INT.2)
TOE design	(ADV TDS.4)

#### **Class AGD: Guidance documents**

Operational user guidance (AGD\_OPE.1) Preparative user guidance (AGD\_PRE.1)

# Class ALC: Life-cycle support CM capabilities

	(
CM scope	(ALC_CMS.5)
Delivery	(ALC_DEL.1)
Development security	(ALC_DVS.2)
Life-cycle definition	(ALC_LCD.1)
Tools and techniques	(ALC_TAT.2)

## Class ASE: Security Target evaluation

Conformance claims	(ASE_CCL.1)
Extended components definition	n (ASE_ECD.1)
ST introduction	(ASE_INT.1)
Security objectives	(ASE_OBJ.2)
Derived security requirements	(ASE_REQ.2)
Security problem definition	(ASE_SPD.1)
TOE summary specification	(ASE_TSS.1)

#### **Class ATE: Tests**

Coverage	(ATE_COV.2)
Depth	(ATE_DPT.3)
Functional tests	(ATE_FUN.1)



(ALC CMC.4)

Independent testing

(ATE\_IND.2)

Class AVA: Vulnerability assessment

Vulnerability analysis (AVA\_VAN.5)

## **6.2.1 Refinements of the TOE Assurance Requirements**

- The Protection Profile BSI-PP-0035 defines refinements to the Security Assurance requirements defined in CC V3.1 Part 3. The TOE is assessed to EAL5 Level with additional augmentations which are taken into account in this analysis.
- The [PP] allows the TOE to be evaluated above the EAL4+ requirements given in the [PP], therefore the fact that this Security Target is assessed to EAL5 level, it still maintains the conformance claim to [PP]. The refinements stated in [PP] remain consistent with the EAL5 package claims of this Security Target.

## **6.3 Security Requirements Rationale**

## 6.3.1 Rationale for the security functional requirements

110 Table 2 below gives an overview of how the security functional requirements are combined to meet the security objectives.

Objective	TOE Security Functional and Assurance Requirements
O.Leak-Inherent	- FDP_ITT.1 "Basic internal transfer protection"
	- FPT_ITT.1 "Basic internal TSF data transfer protection"
	- FDP_IFC.1 "Subset information flow control"
O.Phys-Probing	- FPT_PHP.3 "Resistance to physical attack"
O.Malfunction	- FRU_FLT.2 "Limited fault tolerance
	- FPT_FLS.1 "Failure with preservation of secure state"
O.Phys-Manipulation	- FPT_PHP.3 "Resistance to physical attack"
O.Leak-Forced	All requirements listed for O.Leak-Inherent
	- FDP_ITT.1, FPT_ITT.1, FDP_IFC.1
	plus those listed for O.Malfunction and O.Phys-Manipulation
	- FRU_FLT.2, FPT_FLS.1, FPT_PHP.3
O.Abuse-Func	- FMT_LIM.1 "Limited capabilities"
	- FMT_LIM.2 "Limited availability"
	plus those for O.Leak-Inherent, O.Phys-Probing, O.Malfunction, O.Phys-Manipulation, O.Leak-Forced
	- FDP_ITT.1, FPT_ITT.1, FDP_IFC.1, FPT_PHP.3, FRU_FLT.2, FPT_FLS.1
O.Identification	- FAU_SAS.1 "Audit storage"



Objective	TOE Security Functional and Assurance Requirements
O.RND	- FCS_RNG.1 "Quality metric for random numbers"
	plus those for O.Leak-Inherent, O.Phys-Probing, O.Malfunction, O.Phys-Manipulation, O.Leak-Forced
	- FDP_ITT.1, FPT_ITT.1, FDP_IFC.1, FPT_PHP.3, FRU_FLT.2, FPT_FLS.1
O.Add-Functions	- FCS_COP.1 "Cryptographic Operation"
OE.Plat-Appl	not applicable
OE.Resp-Appl	not applicable
OE.Process-Sec-IC	not applicable

Table 2: Security Requirements versus Security Objectives

- 111 It should be noted by the user of this Security Target Lite that the justification related to the security objective "Random Numbers (O.RND)" contains the following note:
- Depending on the functionality of the TOE the Security IC Embedded Software will have to support the objective by providing runtime-tests of the random number generator (for instance by implementing FPT\_AMT.1 defined in [PP] section 7.2.2). Together, these requirements allow the TOE to provide cryptographically good random numbers and to ensure that no information about the produced random numbers is available to an attacker.
- 113 It should be noted by the user of this Security Target Lite that the justification related to the security objective "Additional Specific Security Functionality" (O.Add-Functions)" contains the following note:
- Depending on the functionality of the end composite device the Security IC Embedded Software will have to support the objective by using the additional functions as specified by the [CC]. The user data processed by the functions relating to FCS\_COP.1 is protected as defined for the end application. The Embedded Software will have to support the objective O.Add-Functions by implementing the security functional requirements below:
  - [(FDP\_ITC.1 Import of user data without security attributes or FDP\_ITC.2 Import of user data with security attributes or FCS\_CKM.1 Cryptographic key generation)
  - FCS\_CKM.4 Cryptographic key destruction

#### 6.3.2 Dependencies of security functional requirements

Table 3 below lists the security functional requirements defined in this Security Target, their dependencies and whether they are satisfied by other security requirements defined in this Security Target.



Security Functional Requirement	Dependencies	Fulfilled by security requirements in this Security Target
FRU_FLT.2	FPT_FLS.1	Yes
FPT_FLS.1	None	No dependency
FMT_LIM.1	FMT_LIM.2	Yes
FMT_LIM.2	FMT_LIM.1	Yes
FAU_SAS.1	None	No dependency
FPT_PHP.3	None	No dependency
FDP_ITT.1	FDP_ACC.1 or FDP_IFC.1	Yes
FDP_IFC.1	FDP_IFF.1	See discussion below
FPT_ITT.1	None	No dependency
FCS_RNG.1	None	No dependency
FCS_COP.1	(FDP_ITC.1 or FDP_ITC.2 or FCS_CKM.1) FCS_CKM.4	See section 6.3.1

Table 3: Dependencies of the Security Functional Requirements



# 7 TOE Summary Specification

- 116 This section demonstrates how the TOE matches the Security Functional requirements as detailed in section 6.1 (Security functional Requirements).
- 117 It gives a description of the TSF elements of the TOE to allow an understanding of how the security of the TOE matches the SFR of section 6.1, and also how they TOE protects itself against tampering, interfering and bypass of the TSF Features of the TOE.

## 7.1 Description of TSF Features of the TOE

## 7.1.1 TSF\_TEST Test Interface

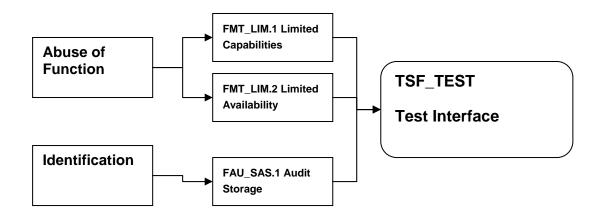
- Test Mode (TME)
- Serial Number Registers Write
- Test Mode Disable (User Mode)
- Package Mode (PME)
- The TOE has two engineering test modes Test Mode (TME) and Package Mode (PME).
- 119 **Test Mode Entry:** TME is protected by a Test mode entry condition and is only accessible to authenticated test engineers.
- 120 **Serial Number Register Write:** In test mode it is possible to store prepersonalisation data etc, also the serial number information is written at this time.
- 121 **Test Mode Disable:** TME is permanently disabled by wafer saw.
- Package Mode Entry: The TOE also offers another test mode called Package Mode (PME), this is considered as a subset of TME, it does not offer the full access to the various memories, as is allowed in TME. On entry into Package mode a full NVM erase is performed, to further protect any sensitive data stored in the TOE. PME is protected by entry conditions.

# SFP: Limited capability and availability Policy

The TOE Test features are only available to authenticated INSIDE engineers with the knowledge of the Test Mode Entry and Package Mode Entry sequence. Once the wafer is sawn Test Mode is not available. A subset of the Test Mode features is available after TEST Mode Disable, but only to authenticated users with the knowledge of the Package Mode Entry Sequence.



#### 7.1.1.1 SFR to TSF Test Interface



## 7.1.2 TSF\_ENV\_PROTECT Environmental Protection

- Hardware Protection (Active Shield)
- Voltage Monitor
- Frequency Monitor
- Temperature Monitor
- Light Scan Detector
- Memory Encryption (Scramblers)
- Bus Encryption (Protection)<sup>a</sup>
- Structure and Layout<sup>b</sup>
- **Hardware Protection:** The TOE has an active shield that covers the top of the chip, this provides tamper evidence protection.
- **Voltage Monitor:** The power supply lines to the TOE are monitored to protect the TOE from the supply going out of bounds.
- **Frequency Monitor:** The external clock is monitored to protect the TOE from the frequency going out of bounds.
- **Temperature Monitor:** The operating temperature of the TOE is monitored to prevent the TOE from being operated out-with the correct operating conditions.

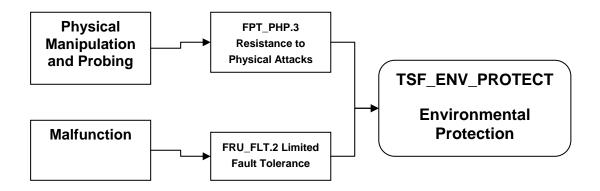
The security mechanism **Structure and Layout** utilises the TOE design technology, and the layout process of the design. This mechanism has no TSFI.



The security mechanism Bus Encryption utilises the layout process of the design. This mechanism has no TSFI.

- **127 Light Scan Detector:** The TOE provides a Light scan Detector (LSD) to protect against laser (or focused light) scanning of the TOE.
- **Memory encryption:** The memories and register file are encrypted.
- **Bus Encryytion:** Layout structures are implemented to make internal bus probing difficult. The TOE contains no visible bus structures.
- **Structure and Layout:** Provides complexity to any attack that involves identifying specific areas of the TOE.

## 7.1.2.1 SFR to TSF\_ENV\_PROTECT



## 7.1.3 TSF\_LEAK\_PROTECT Leakage Protection

- Internal Clock (VFO)
- VFO Jitter
- Dummy Interrupt
- Dummy Instruction Generator
- Frequency Divider
- Power Scrambling
- CDC Lite
- Dummy NVM write
- 131 Internal Clock: The TOE provides an internal Variable Frequency Oscillator (VFO).
- **VFO Jitter:** The VFO frequency offers variances of the frequency through time (Jitter), to help against side channel leakage analysis.
- **Dummy Interrupt:** The TOE can trigger Dummy Interrupts.

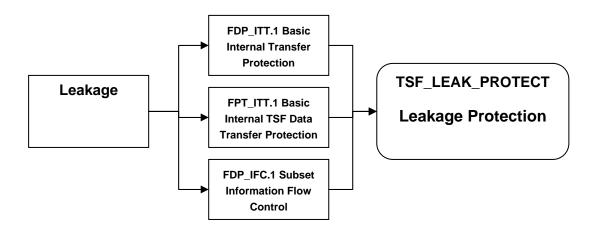


- 134 Dummy Instruction Generator: The TOE can trigger Dummy instructions.
- **135** Frequency Divider: The VFO clock can be varied.
- **Power Scrambling:** Power scrambling introduces a random component into the power signature of the chip.
- 137 CDC Lite: This mechanism reduces the information leakage during data transfer.
- **Dummy NVM write:** This allows the Security IC embedded Software to cause a dummy write of the NVM.

### **SFP: Data Processing Policy**

When processing or moving information within the TOE, the TOE should not leak any specific information that would allow an attacker to gain sufficient knowledge to gain access to secret information stored within the TOE memories.

## 7.1.3.1 SFR to TSF\_LEAK\_PROTECT



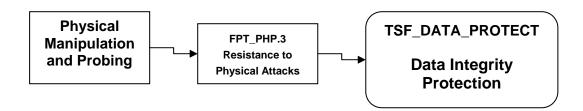
## 7.1.4 TSF\_DATA\_PROTECT Data Protection

- Secure Memory Management
- CRC / Checksum
- Code Signature Module
- Parity Checker ROM/RAM/Registers
- · Register Mirroring
- Enhanced Protection Object (EPO) NVM



- CStack Checker
- Glitch Detectors
- 139 **Secure Memory Management:** The TOE features a memory access protection mechanism.
- 140 **CRC:** The TOE provides a Cyclic Redundancy Check (CRC32 or CRC16) and a Checksum Accelerator.
- 141 Code Signature Module: The TOE provides a Code Signature Module.
- 142 **Parity Checker ROM/RAM/Registers:** The TOE features parity checking on the ROM, RAM, and 8-/16-BIT RISC CPU Registers.
- 143 **Register Mirroring:** Some of the internal security registers have been duplicated/mirrored.
- 144 **Enhanced Protection Object:** The NVM read is protected against attempted perturbations.
- 145 **CStack Checker:** The TOE provides a CStack checker.
- **146 Glitch Detectors:** The Glitch Detectors can detect a glitch on the Vcc signal. This protects against attempted perturbations.

## 7.1.4.1 SFR to TSF DATA PROTECT

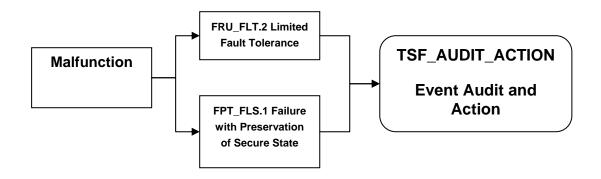


#### 7.1.5 TSF AUDIT ACTION Event Audit and Action

- Reset System
- Security Registers
- **Reset System:** The TOE allows the security IC Embedded Software to select the response the TOE makes to a security violation. The TOE has several modes when reacting to a security issue to ensure that the device fails in a safe mode.
- **Security registers:** The TOE includes several registers to report failures (violations) detected by the security mechanisms of the TOE.



## 7.1.5.1 SFR to TSF\_AUDIT\_ACTION

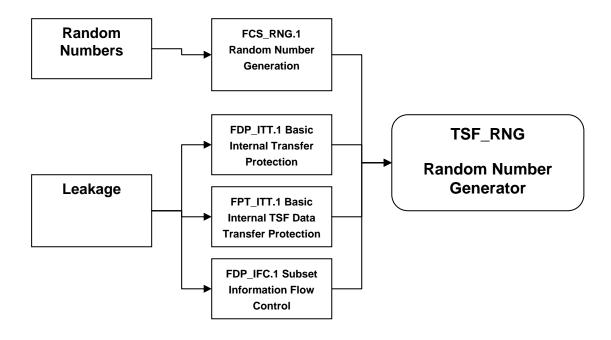


## 7.1.6 TSF\_RNG Random Number Generator

- True RNG
- Random Number Total Failure Bit
- RNGDAS
- RDWDR
- 149 **True RNG:** The TOE has an analogue noise source that can be used to provide random numbers when required by the Security IC Embedded Software.
- 150 Random Number Total Failure Bit: The TOE sets a flag if the analogue noise source fails.
- 151 **RNGDAS:** The Analogue Noise Source is sampled to create a digitized analogue source that is accessible to the Security IC Embedded Software through the RNGDAS register.
- RDWDR: The digital analogue source from RNGDAS can be post processed. The result of the post processed data is accessible to the Security IC Embedded Software through the RDWDR register.



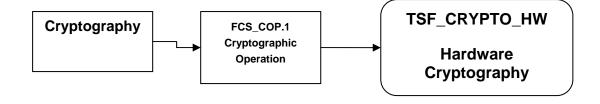
## 7.1.6.1 SFR to TSF\_RNG



## 7.1.7 TSF\_CRYPTO\_HW Hardware Cryptography

- Hardware Triple DES
- Hardware AES
- 153 **Hardware Triple DES:** The TOE provides a hardware DES / TDES engine which enables fast cryptographic computations.
- 154 **Hardware AES:** The TOE provides a hardware AES engine which enables fast cryptographic computations.

## 7.1.7.1 SFR to TSF\_CRYPTO\_HW





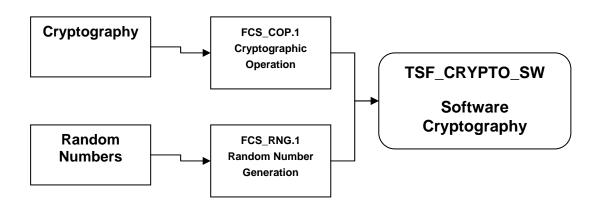
## 7.1.8 TSF\_CRYPTO\_SW Toolbox Cryptography

- AIS31 Online Test (00.03.14.xx, 00.03.10.xx, 00.03.11.xx, 00.03.12.xx)
- Secure Hash (SHA) (00.03.10.xx, 00.03.11.xx, 00.03.12.xx)
- RSA without CRT (00.03.14.xx, 00.03.10.xx, 00.03.11.xx, 00.03.12.xx)
- RSA with CRT (00.03.14.xx, 00.03.10.xx, 00.03.11.xx, 00.03.12.xx)
- PrimeGen (Miller Rabin) (00.03.14.xx, 00.03.10.xx, 00.03.11.xx, 00.03.12.xx)
- ECDSA over Zp (00.03.11.xx, 00.03.12.xx)
- EC-DH over Zp (00.03.11.xx, 00.03.12.xx)
- ECDSA over GF(2n) (00.03.12.xx)
- EC-DH over GF(2n) (00.03.12.xx)
- Self-Test (00.03.14.xx, 00.03.10.xx, 00.03.11.xx, 00.03.12.xx)
- 155 **Self-Test:** The TOE can perform a test of the crypto toolbox at the request of the Security IC Embedded Software
- 156 **AIS31 Online Test:** The TOE provides the ability to run online tests of the random numbers provided to the RNGDAS register.
- 157 **Secure Hash:** The TOE provides Secure Hash (SHA) data signing capability
- 158 **RSA without CRT:** The TOE provides RSA without CRT (Modular Exponentiation) data encryption decryption functions.
- 159 **RSA with CRT:** The TOE provides RSA with CRT data encryption decryption functions.
- 160 **PrimeGen:** The TOE provides RSA cryptographic key generation capability using Miller Rabin algorithm with confidence criteria (t parameter) between 0 and 255.
- 161 **ECDSA over Zp:** The TOE provides ECDSA over Zp cryptographic signature capability
- 162 **EC-DH over Zp:** The TOE provides EC-DH over Zp cryptographic signature capability
- 163 **ECDSA over GF(2n)**: The TOE provides ECDSA over GF(2n) cryptographic signature capability
- 164 **EC-DH over GF(2n):** The TOE provides EC-DH over GF(2n) cryptographic signature capability
- 165 A summary of which functions are available to which member of the 00.03.1x.xx family is given below.



00.03.14.xx	00.03.10.xx	00.03.11.xx	00.03.12.xx
Self-Test	Self-Test	Self-Test	Self-Test
AIS31 Online Test	AIS31 Online Test	AIS31 Online Test	AIS31 Online Test
RSA Without CRT	RSA Without CRT	RSA Without CRT	RSA Without CRT
RSA With CRT	RSA With CRT	RSA With CRT	RSA With CRT
PrimeGen	PrimeGen	PrimeGen	PrimeGen
	SHA-1	SHA-1	SHA-1
	SHA-224	SHA-224	SHA-224
	SHA-256	SHA-256	SHA-256
		ECDSA over Zp	ECDSA over Zp
		EC-DH over Zp	EC-DH over Zp
			ECDSA over GF(2n)
			EC-DH over GF(2n)
			SHA-384
			SHA-512

## 7.1.8.1 SFR to TSF\_CRYPTO\_SW



## 7.2 Rationale for TSF

166 This section demonstrates how the TSF contribute and work together to fulfil the SFR defined in section 6.



# 7.2.1 Summary of TSF to SFR

Table 4 gives an overview of the TSF that contribute to the SFRs.

Security Functional Requirements											
	Malfunctions		Leakage			Physical Manipulation and Probing	Abuse of	Functionality	Identification	Random Number Generation	Cryptography
	FRU_FLT.2	FPT_FLS.1	FDP_ITT.1	FPT_ITT.1	FDP_IFC.1	FPT_PHP.3	FMT_LIM.1	FMT_LIM.2	FAU_SAS.1	FCS_RNG.1	FCS_COP.1
TSF_TEST							Х	Х	Х		
TSF_ENV_PROTECT	Х					Х					
TSF_LEAK_PROTECT			Х	Х	Х						
TSF_DATA_PROTECT						Х					
TSF_AUDIT_ACTION	X	X									
TSF_RNG			Х	Х	Х					Х	
TSF_CRYPTO_HW											X
TSF_CRYPTO_SW										Х	X
	TSF_ENV_PROTECT  TSF_LEAK_PROTECT  TSF_DATA_PROTECT  TSF_AUDIT_ACTION  TSF_RNG  TSF_CRYPTO_HW	TSF_TEST  TSF_ENV_PROTECT  TSF_LEAK_PROTECT  TSF_DATA_PROTECT  TSF_AUDIT_ACTION  TSF_RNG  TSF_CRYPTO_HW	TSF_TEST  TSF_ENV_PROTECT  TSF_LEAK_PROTECT  TSF_DATA_PROTECT  TSF_AUDIT_ACTION X X  TSF_RNG  TSF_CRYPTO_HW	National State	National State	National State	National State	National State	Namipulation   Nami	TSF_TEST	Number   N

Table 4 Dependencies of the TOE Security Features

Table 5 gives further details on the the TSF TSF\_CRYPTO\_HW and how this relates to the specific toolbox version.

FCS_COP.1 requirement	TSF Feature	Mechanism	This function is only available on the TOE with this toolbox version
/TDES	TSF_CRYPTO_HW	Triple DES	The TOE has a TDES hardware engine and therefore is present independent of Toolbox



/AES	TSF_CRYPTO_HW	AES	The TOE has a AES hardware engine and therefore is present independent of Toolbox
/SHA-1	TSF_CRYPTO_SW	Secure Hash (SHA-1)	00.03.10.xx, 00.3.11.xx, 00.03.12.xx
/SHA-224	TSF_CRYPTO_SW	Secure Hash (SHA-224)	00.03.10.xx, 00.3.11.xx, 00.03.12.xx
/SHA-256	TSF_CRYPTO_SW	Secure Hash (SHA-256)	00.03.10.xx, 00.3.11.xx, 00.03.12.xx
/SHA-384	TSF_CRYPTO_SW	Secure Hash (SHA-384)	00.03.12.xx
/SHA-512	TSF_CRYPTO_SW	Secure Hash (SHA-512)	00.03.12.xx
/RSA without CRT	TSF_CRYPTO_SW	RSA Without CRT PrimeGen	00.03.14.xx, 00.03.10.xx, 00.3.11.xx, 00.03.12.xx
/RSA with CRT	TSF_CRYPTO_SW	RSA with CRT PrimeGen	00.03.14.xx, 00.03.10.xx, 00.3.11.xx, 00.03.12.xx
/ECDSA over Zp	TSF_CRYPTO_SW	ECDSA over Zp	00.3.11.xx, 00.03.12.xx
/EC-DH over Zp	TSF_CRYPTO_SW	EC-DH over Zp	00.3.11.xx, 00.03.12.xx
/ECDSA over GF(2n)	TSF_CRYPTO_SW	ECDSA over GF(2n)	00.03.12.xx
/EC-DH over GF(2n)	TSF_CRYPTO_SW	EC-DH over GF(2n)	00.03.12.xx
N/A (support for FCS_RNG.1)	TSF_CRYPTO_SW	AIS31 Online test	00.03.14.xx, 00.03.10.xx, 00.3.11.xx, 00.03.12.xx

Table 5 Cryptographic Functions Overview

The TOE is a generic hardware IC with cryptographic support software, this allows the Security IC Embedded Software to use the cryptographic functions detailed in FCS\_COP.1. It should be noted as detailed in the rationale for the dependencies of FCS\_COP.1 that key management including key generation that is the SFR FCS\_CKM.1 are satisfied by the Security IC Embedded Software and not the TOE,



this is especially important for the security mechanism PrimeGen and also ECDSA/ECDH.

## 7.2.2 Note on ADV\_ARC.1

- 170 The Assurance component ADV\_ARC.1 states that the TOE should be self protected against any tampering or bypassing of the TSF of the TOE.
- 171 The TSF Features TSF\_ENV\_PROTECT, TSF\_AUDIT\_ACTION and TSF\_DATA\_PROTECT contain mechanisms that fully protected the TOE against any external tamper or bypass..
- 172 The Security Mechanisms applicable to this protection are:
- Hardware Protection (Active Shield)
- Voltage Monitor
- Temperature Monitor
- Glitch Detectors
- Memory Encryption
- Reset System



## 8 Annex

## 8.1 Glossary of Vocabulary

Application Data All data managed by the Security IC Embedded

Software in the application context. Application data

comprise all data in the final Security IC.

Composite Product Integrator Role installing or finalising the IC Embedded Software

and the applications on platform transforming the TOE into the un-personalised Composite Product after TOE

delivery.

The TOE Manufacturer may implement IC Embedded Software delivered by the Security IC Embedded Software Developer before TOE delivery (e.g. if the IC Embedded Software is implemented in ROM or is stored in the non-volatile memory as service provided by the IC

Manufacturer or IC Packaging Manufacturer).

Composite Product Manufacturer The Composite Product Manufacturer has the following

roles (i) the Security IC Embedded Software Developer (Phase 1), (ii) the Composite Product Integrator (Phase 5) and (iii) the Personaliser (Phase 6). If the TOE is delivered after Phase 3 in form of wafers or sawn wafers (dice) he has the role of the IC Packaging

Manufacturer (Phase 4) in addition.

The customer of the TOE Manufacturer who receives the TOE during TOE Delivery. The Composite Product Manufacturer includes the Security IC Embedded Software developer and all roles after TOE Delivery up

to Phase 6.

End-consumer User of the Composite Product in Phase 7.

known as IC firmware) and developed by the IC Developer. Such software is required for testing purpose (IC Dedicated Test Software) but may provide additional services to facilitate usage of the hardware and/or to provide additional services (IC Dedicated Support Soft-

ware).

IC Dedicated Test Software That part of the IC Dedicated Software (refer to above)

which is used to test the TOE before TOE Delivery but which does not provide any functionality thereafter.

IC Dedicated Support Software That part of the IC Dedicated Software (refer to above)

which provides functions after TOE Delivery. The usage of parts of the IC Dedicated Software might be restricted

to certain phases.

**Initialisation Data** 

Initialisation Data defined by the TOE Manufacturer to identify the TOE and to keep track of the Security IC's production and further life-cycle phases are considered as belonging to the TSF data. These data are for instance used for traceability and for TOE identification (identification data).

Integrated Circuit (IC)

Electronic component(s) designed to perform processing and/or memory functions.

Pre-personalisation Data

Any data supplied by the Card Manufacturer that is programmed into the non-volatile memory by the Integrated Circuits manufacturer (Phase 3). This data is for example used for traceability and/or to secure shipment between phases.

Security IC

(as used in this Protection Profile) Composition of the TOE, the Security IC Embedded Software, User Data and the package (the Security IC carrier).

Security IC Embedded Software

Software embedded in a Security IC and normally not being developed by the IC Designer. The Security IC Embedded Software is designed in Phase 1 and embedded into the Security IC in Phase 3 or in later phases of the Security IC product life-cycle.

Some part of that software may actually implement a Security IC application others may provide standard services. Nevertheless, this distinction doesn't matter here so that the Security IC Embedded Software can be considered as being application dependent whereas the IC Dedicated Software is definitely not.

Security IC Product

Composite product which includes the Security Integrated Circuit (i.e. the TOE) and the Embedded Software and is evaluated as composite target of evaluation in the sense of the Supporting Document

**Test Features** 

All features and functions (implemented by the IC Dedicated Test Software and/or hardware) which are designed to be used before TOE Delivery only and delivered as part of the TOE.

**TOE Delivery** 

The period when the TOE is delivered which is either (i) after Phase 3 (or before Phase 4) if the TOE is delivered in form of wafers or sawn wafers (dice) or (ii) after Phase 4 (or before Phase 5) if the TOE is delivered in form of packaged products.

**TOE** Manufacturer

The TOE Manufacturer must ensure that all requirements for the TOE and its development and production environment are fulfilled.



The TOE Manufacturer has the following roles: (i) IC Developer (Phase 2) and (ii) IC Manufacturer (Phase 3). If the TOE is delivered after Phase 4 in form of packaged products, he has the role of the (iii) IC Packaging Manufacturer (Phase 4) in addition.

TSF data Data created by and for the TOE, that might affect the

operation of the TOE. This includes information about the TOE's configuration, if any is coded in non-volatile non-programmable memories (ROM), in specific circuitry, in non-volatile programmable memories (for

instance E<sup>2</sup>PROM) or a combination thereof.

User Data All data managed by the Smartcard Embedded Software

in the application context. User data comprise all data in

the final Smartcard IC except the TSF data.

## 8.2 Literature

- [CC\_PART1] Common Criteria for Information Technology Security Evaluation, Part 1: Introduction and General Model; Version 3.1, Revision 3, July 2009
- [CC\_PART2] Common Criteria for Information Technology Security Evaluation, Part 2: Security Functional Requirements; Version 3.1, Revision 3, July 2009
- [CC\_PART3] Common Criteria for Information Technology Security Evaluation, Part 3: Security Assurance Requirements; Version 3.1, Revision 3, July 2009
- [CEM] Common Methodology for Information Technology Security Evaluation (CEM), Part 2: Evaluation Methodology; Version 3.1, Revision 3, July 2009
- [JHAS] Supporting Document, Mandatory Technical Document: Application of Attack Potential to Smartcards. March 2009. Version 2.7
- [COMP] Supporting Document: Composite product evaluation for Smart Cards and similar devices, CCDB-2007-09-001, Sept. 2007
- [PP] Security IC Platform Protection Profile, BSI- PP-0035-2007, V1.0
- [AIS31] AIS31: Functionality classes and evaluation methodology for true (physical) random number generators, Version 3.1, 25.09.2001, Bundesamt für Sicherheit in der Informationstechnik
- [AUG] Smartcard Integrated Circuit Augmentations Version 1.0, March 2002, registered under the German Certification Scheme BSI-AUG-2002



# 8.3 List of Abbreviations

CC Common Criteria.

EAL Evaluation Assurance Level.

IC Integrated circuit.

IT Information Technology.

PP Protection Profile.
ST Security Target.

TOE Target of Evaluation.

TSC TSF Scope of Control.

TSF TOE Security Functionality.



#### Headquarters

#### **Product Contact**

www.insidesecure.com

#### **INSIDE Secure**

41, Parc Club du Golf 13586 Aix-en-Provence Cedex 3 France

Tel: +33 (0)4-42-39-63-

00

Fax: +33 (0)4-42-39-63-

19

Web Site Technical Support

at90sc@insidefr.com

Sales Contact

sales\_web@insidefr.com

**Disclaimer:** All products are sold subject to INSIDE Secure Terms & Conditions of Sale and the provisions of any agreements made between INSIDE Secure and the Customer. In ordering a product covered by this document the Customer agrees to be bound by those Terms & Conditions and agreements and nothing contained in this document constitutes or forms part of a contract (with the exception of the contents of this Notice). A copy of INSIDE Secure' Terms & Conditions of Sale is available on request. Export of any INSIDE Secure product outside of the EU may require an export License.

The information in this document is provided in connection with INSIDE Secure products. No license, express or implied, by estoppel or otherwise, to any intellectual property right is granted by this document or in connection with the sale of INSIDE Contactless products. EXCEPT AS SET FORTH IN INSIDE CONTACTLESS' TERMS AND CONDITIONS OF SALE, INSIDE CONTACTLESS OR ITS SUPPLIERS OR LICENSORS ASSUME NO LIABILITY WHATSOEVER AND DISCLAIMS ANY EXPRESS, IMPLIED OR STATUTORY WARRANTY RELATING TO ITS PRODUCTS INCLUDING, BUT NOT LIMITED TO, THE IMPLIED WARRANTY OF MERCHANTABILITY, SATISFACTORY QUALITY, FITNESS FOR A PARTICULAR PURPOSE, OR NON-INFRINGEMENT. IN NO EVENT SHALL INSIDE SECURE BE LIABLE FOR ANY DIRECT, INDIRECT, CONSEQUENTIAL, PUNITIVE, EXEMPLARY, SPECIAL OR INCIDENTAL DAMAGES (INCLUDING, WITHOUT LIMITATION, DAMAGES FOR LOSS OF PROFITS, LOSS OF REVENUE, BUSINESS INTERRUPTION, LOSS OF GOODWILL, OR LOSS OF INFORMATION OR DATA) NOTWITHSTANDING THE THEORY OF LIABILITY UNDER WHICH SAID DAMAGES ARE SOUGHT, INCLUDING BUT NOT LIMITED TO CONTRACT, TORT (INCLUDING NEGLIGENCE), PRODUCTS LIABILITY, STRICT LIABILITY, STATUTORY LIABILITY OR OTHERWISE, EVEN IF INSIDE SECURE HAS BEEN ADVISED OF THE POSSIBILITY OF SUCH DAMAGES.

INSIDE Secure makes no representations or warranties with respect to the accuracy or completeness of the contents of this document and reserves the right to make changes to specifications and product descriptions at any time without notice. INSIDE Secure does not make any commitment to update the information contained herein. INSIDE Secure advises its customers to obtain the latest version of device data sheets to verify, before placing orders, that the information being relied upon by the customer is current. INSIDE Secure products are not intended, authorized, or warranted for use as critical components in life support devices, systems or applications, unless a specific written agreement pertaining to such intended use is executed between the manufacturer and INSIDE Secure. Life support devices, systems or applications are devices, systems or applications that (a) are intended for surgical implant to the body or (b) support or sustain life, and which defect or failure to perform can be reasonably expected to result in an injury to the user.

A critical component is any component of a life support device, system or application which failure to perform can be reasonably expected to cause the failure of the life support device, system or application, or to affect its safety or effectiveness.

The security of any system in which the product is used will depend on the system's security as a whole. Where security or cryptography features are mentioned in this document this refers to features which are intended to increase the security of the product under normal use and in normal circumstances.

© INSIDE Secure 2011. All Rights Reserved. INSIDE Secure ®, INSIDE Secure logo and combinations thereof, and others are registered trademarks or tradenames of INSIDE Secure or its subsidiaries. Other terms and product names may be trademarks of others.