

# **MORPHO**

# SECURITY TARGET LITE FOR ADELE APPLI-CATION

Reference: 0000088819 Issue Date: 02/10/2015

Version: 03

Ref.: 0000088819 Page: 2/105

# **DOCUMENT EVOLUTION**

Date	Index Author Re		Revision
10/01/2012	01	MORPHO Document Creation	
25/06/2015	02	MORPHO	Reevaluation
02/10/2015	03	MORPHO	Correction

Ref.: 0000088819 Page: 3/105

# **Table of contents**

1.1 Security Target Identification	_
1.2 TOE DOCUMENTATION	
2.1 TOE TYPE	
2.2 USAGE AND MAJOR SECURITY FEATURES OF THE TOE	
2.3 SSCD TYPES AND MODES OF OPERATION	9
2.3.1 SSCD	9
2.3.2 SSCD types	10
2.3.3 Link between SSCD Type 1/Type 2	
2.4 REQUIRED NON-TOE HARDWARE/SOFTWARE/FIRMWARE	
3.1 PRODUCT TYPE	
3.1.1 TOE architecture for the ADELE application	
3.2 LIFE CYCLE	
3.2.1 Authorities	
4.1 COMMON CRITERIA CONFORMANCE	
4.2 PROTECTION PROFILE AND PACKAGE CLAIM	
4.2.1 PP SSCD Type 2 and Type 3	
4.2.2 PP ES for SSD	
4.3 ASSURANCE PACKAGE CONFORMANCE	
4.4 PROTECTION PROFILE CONFORMANCE	
4.4.1 CC v2.1 – CC v3.1	
4.4.2 Evaluation Assurance Level	_
4.4.3 Protection Profile addition	19
4.4.4 Protection Profile Claims rationale	20
4.5 CONFORMANCE WITH THE CC SUPPORTING DOCUMENTS	20
4.5.1 Application of Attack Potential to Smart cards	21
4.5.2 Composite product evaluation for Smart cards and similar devices	
4.6 CONFORMANCE RATIONALE FOR PP SSCD Type 2 AND 3 AND PP ES FOR SSD	
5.1 ASSETS	
5 1 1 Assets for the secure electronic signature	
5.1.1 Assets for the secure electronic signature	27
5.2 Users / Subjects	<i>27</i> 27
5.2 USERS / SUBJECTS	27 27 28
5.2 USERS / SUBJECTS	27 27 28 28
5.2 USERS / SUBJECTS	27 27 28 28
5.2 USERS / SUBJECTS  5.2.1 Subjects Definition  5.2.2 Threat agent  5.2.3 ADELE  5.3 THREATS	27 28 28 28 30
5.2 USERS / SUBJECTS  5.2.1 Subjects Definition  5.2.2 Threat agent  5.2.3 ADELE  5.3 THREATS  5.4 ORGANISATIONAL SECURITY POLICIES	27 28 28 28 30
5.2 USERS / SUBJECTS  5.2.1 Subjects Definition  5.2.2 Threat agent  5.2.3 ADELE  5.3 THREATS  5.4 ORGANISATIONAL SECURITY POLICIES  5.5 ASSUMPTIONS	
5.2 USERS / SUBJECTS  5.2.1 Subjects Definition  5.2.2 Threat agent  5.2.3 ADELE  5.4 ORGANISATIONAL SECURITY POLICIES  5.5 ASSUMPTIONS  6.1 SECURITY OBJECTIVES FOR THE TOE	
5.2 USERS / SUBJECTS  5.2.1 Subjects Definition  5.2.2 Threat agent  5.2.3 ADELE  5.4 ORGANISATIONAL SECURITY POLICIES  5.5 ASSUMPTIONS  6.1 SECURITY OBJECTIVES FOR THE TOE  6.2 SECURITY OBJECTIVES FOR THE OPERATIONAL ENVIRONMENT	
5.2 USERS / SUBJECTS  5.2.1 Subjects Definition  5.2.2 Threat agent  5.2.3 ADELE  5.4 ORGANISATIONAL SECURITY POLICIES  5.5 ASSUMPTIONS  6.1 SECURITY OBJECTIVES FOR THE TOE	
5.2 USERS / SUBJECTS  5.2.1 Subjects Definition  5.2.2 Threat agent  5.2.3 ADELE  5.4 ORGANISATIONAL SECURITY POLICIES  5.5 ASSUMPTIONS  6.1 SECURITY OBJECTIVES FOR THE TOE  6.2 SECURITY OBJECTIVES FOR THE OPERATIONAL ENVIRONMENT	
5.2 Users / Subjects  5.2.1 Subjects Definition  5.2.2 Threat agent  5.2.3 ADELE  5.4 Organisational Security Policies  5.5 Assumptions  6.1 Security Objectives for the TOE  6.2 Security Objectives For the Operational Environment  6.3 Security Objectives Rationale	
5.2 USERS / SUBJECTS.  5.2.1 Subjects Definition.  5.2.2 Threat agent.  5.2.3 ADELE.  5.3 THREATS.  5.4 ORGANISATIONAL SECURITY POLICIES.  5.5 ASSUMPTIONS.  6.1 SECURITY OBJECTIVES FOR THE TOE.  6.2 SECURITY OBJECTIVES FOR THE OPERATIONAL ENVIRONMENT.  6.3 SECURITY OBJECTIVES RATIONALE.  6.3.1 Threats.  6.3.2 Organisational Security Policies.	
5.2 Users / Subjects Definition. 5.2.1 Subjects Definition. 5.2.2 Threat agent. 5.2.3 ADELE.  5.3 Threats. 5.4 Organisational Security Policies. 5.5 Assumptions. 6.1 Security Objectives for the TOE. 6.2 Security Objectives for the Operational Environment. 6.3 Security Objectives Rationale. 6.3.1 Threats. 6.3.2 Organisational Security Policies. 6.3.3 Assumptions.	
5.2 Users / Subjects Definition. 5.2.1 Subjects Definition. 5.2.2 Threat agent. 5.2.3 ADELE.  5.4 Organisational Security Policies. 5.5 ASSUMPTIONS. 6.1 Security Objectives for the TOE. 6.2 Security Objectives for the Operational Environment. 6.3 Security Objectives Rationale. 6.3.1 Threats. 6.3.2 Organisational Security Policies. 6.3.3 Assumptions. 6.3.4 Security Objectives for the TOE.	
5.2 Users / Subjects Definition 5.2.1 Subjects Definition 5.2.2 Threat agent 5.2.3 ADELE 5.4 ORGANISATIONAL SECURITY POLICIES 5.5 ASSUMPTIONS 6.1 SECURITY OBJECTIVES FOR THE TOE 6.2 SECURITY OBJECTIVES FOR THE OPERATIONAL ENVIRONMENT 6.3 SECURITY OBJECTIVES RATIONALE 6.3.1 Threats 6.3.2 Organisational Security Policies 6.3.3 Assumptions 6.3.4 Security Objectives for the TOE 6.3.5 Security objectives for the Operational Environment	
5.2 USERS / SUBJECTS  5.2.1 Subjects Definition  5.2.2 Threat agent  5.2.3 ADELE  5.4 ORGANISATIONAL SECURITY POLICIES  5.5 ASSUMPTIONS  6.1 SECURITY OBJECTIVES FOR THE TOE  6.2 SECURITY OBJECTIVES FOR THE OPERATIONAL ENVIRONMENT  6.3 SECURITY OBJECTIVES RATIONALE  6.3.1 Threats  6.3.2 Organisational Security Policies  6.3.3 Assumptions  6.3.4 Security Objectives for the TOE  6.3.5 Security objectives for the Operational Environment  6.3.6 SPD and Security Objectives	
5.2 USERS / SUBJECTS 5.2.1 Subjects Definition 5.2.2 Threat agent 5.2.3 ADELE. 5.3 THREATS 5.4 ORGANISATIONAL SECURITY POLICIES 5.5 ASSUMPTIONS 6.1 SECURITY OBJECTIVES FOR THE TOE 6.2 SECURITY OBJECTIVES FOR THE OPERATIONAL ENVIRONMENT 6.3 SECURITY OBJECTIVES RATIONALE 6.3.1 Threats 6.3.2 Organisational Security Policies 6.3.3 Assumptions 6.3.4 Security Objectives for the TOE 6.3.5 Security Objectives for the Operational Environment 6.3.6 SPD and Security Objectives 7.1 EXTENDED FAMILIES	
5.2 USERS / SUBJECTS 5.2.1 Subjects Definition 5.2.2 Threat agent 5.2.3 ADELE 5.3 THREATS 5.4 ORGANISATIONAL SECURITY POLICIES 5.5 ASSUMPTIONS 6.1 SECURITY OBJECTIVES FOR THE TOE 6.2 SECURITY OBJECTIVES FOR THE OPERATIONAL ENVIRONMENT 6.3 SECURITY OBJECTIVES RATIONALE 6.3.1 Threats 6.3.2 Organisational Security Policies 6.3.3 Assumptions 6.3.4 Security Objectives for the TOE 6.3.5 Security Objectives for the Operational Environment 6.3.6 SPD and Security Objectives 7.1 EXTENDED FAMILIES 7.1.1 Extended family FPT_EMS - TOE Emanation	
5.2 USERS / SUBJECTS 5.2.1 Subjects Definition 5.2.2 Threat agent 5.2.3 ADELE. 5.3 THREATS 5.4 ORGANISATIONAL SECURITY POLICIES 5.5 ASSUMPTIONS 6.1 SECURITY OBJECTIVES FOR THE TOE 6.2 SECURITY OBJECTIVES FOR THE OPERATIONAL ENVIRONMENT 6.3 SECURITY OBJECTIVES RATIONALE 6.3.1 Threats 6.3.2 Organisational Security Policies 6.3.3 Assumptions 6.3.4 Security Objectives for the TOE 6.3.5 Security Objectives for the Operational Environment 6.3.6 SPD and Security Objectives 7.1 EXTENDED FAMILIES	

Ref.: 0000088819 Page: 4/105

8.1.	.2 Security Requirements for the IT environment	
	.3 Basic TOE	
	.4 Conclusion	
	SECURITY ASSURANCE REQUIREMENTS	
	TOE SUMMARY SPECIFICATION	
10.1	DEFINITIONS	100
10.2	ABBREVIATIONS	100
10.3	REFERENCES	102



Ref.: 0000088819 Page: 5/105

<b>Table</b>	of	fig	ures
--------------	----	-----	------

Figure 1:	Structural view of the SSCD	. 10
	Structural view of the SSCD	
	Product architecture	
	Life cycle of the smart card product	
	Application life cycle	

Ref.: 0000088819 Page: 6/105

# **Table of tables**

Table 1	Authorities of the smart card product	16
Table 2	PPs SPD vs. ST	22
Table 3	PPs Security Objectives vs. ST	23
Table 4	PPs vs. ST	26
Table 5	Threats and Security Objectives - Coverage	47
Table 6	Security Objectives and Threats - Coverage	49
Table 7	OSPs and Security Objectives - Coverage	50
Table 8	Security Objectives and OSPs - Coverage	52
Table 9	Assumptions and Security Objectives for the Operational Environment	-
Cove	erage	52
Table 10	) Security Objectives for the Operational Environment and Assumption	s -
Cove	erage	52



Ref.: 0000088819 Page: 7/105

# 1 TOE Reference

The Target Of Evaluation (TOE) is the smart card ADELE application, composed of embedded software developed by Morpho on top of the chip SB23ZL48, produced by STMicroelectronics.

The security target goal is to state the security requirements applicable to the smart card VITALE 2 application.

# 1.1 Security Target Identification

Security Target identification is described in the table below:

ST Identification	Security Target for ADELE application – Composant STMicroelectronics		
Version	03		
Origin	Morpho		
Product Identification	VITALE2/SB23ZL48/1_0_40		
Chip Identifier	SB23ZL48 with Neslib version 3.0		
Chip Ref. Certificate	[R5]		
Assurance Level	4+		
CC Version	3.1 Release 3		

### 1.2 TOE documentation

TOE documentation is described in the table below:

Reference	Description		
[AGD_PRE]	0000086182 - AGD - VITALE2 - Preparative Procedures		
[AGD_OPE]	0000086181 - AGD - VITALE2 - Operational User Guidance		
[FSP_PRODUCT]	0000081785 - VITALE II - FSP - produit		
[FSP_VITALE]	0000081571 - VITALE II - FSP - Spécification fonctionnelle de Vitale		
[FSP_ADELE]	0000081342 - VITALE II - FSP - Spécification fonctionnelle de ADELE		
[FSP_AIP]	0000081638 - VITALE II - FSP - Spécification fonctionnelle de AIP		

Ref.: 0000088819 Page: 8/105

# 2 TOE overview

In its operating environment, the ADELE application performs health services.

The ADELE application is the support of the developments of health services as defined in the VITALE context.

Within the context of health services, VITALE application also offers e-government services as defined in the documents [R3] and [R4].

The VITALE 2 card must replace the VITALE 1 card that is currently in operation. Two previous version of the VITALE 2 smartcard have been developed based on Philips and ATMEL integrated circuit in 2006. This new version of the smartcard is based on STMicroelectronics integrated circuit.

The application ADELE thus provides services of electronic signature that meets the requirements of secure signature creation device (SSCD) in particular for the implementation of certificates known as "qualified."

This security target therefore specifies the security functional requirements and assurance requirements for Safety of electronic signature services called "secure" application ADELE.

In its operating environment, the application performs ADELE services secure electronic signature in accordance with European Directive [R15] transcribed in the Protection Profile [R3] and [R4].

These functions are:

- The key pair generation of electronic signature (SCD / SVD)
- The destruction of two key electronic signature (SCD / SVD)
- Loading private key digital signature (DCS)
- The creation of electronic signatures

The assurance level of the product specified in this Security Target and its documentation is EAL 4 augmented assurance components AVA\_VAN.5 and ALC\_DVS.2.

# 2.1 TOE type

This security target specifies the functional and security assurance requirements applicable to the VITALE2/SB23ZL48/1\_0\_40 smart card. The VI-TALE2/SB23ZL48/1\_0\_40 is comprised of embedded software masked on a referenced IC and its cryptographic library.

The IC and the cryptographic library have been evaluated separately. The TOE evaluation is thus a composite evaluation of embedded software on a certified IC with its cryptographic library.



Page: 9/105

Ref.: 0000088819

Conforming to the Common Criteria, the TOE described in this security target is a composition:

- Embedded software designed by Morpho, including the Operating System, the Application Manager and the ADELE application (base, application and data),
- **SB23ZL48**:Integrated Circuit (IC) (dedicated software and hardware) designed by **STMicroelectronics**.

**SB23ZL48** is evaluated under the French IT Security Evaluation and Certification Scheme [R9] and conformant to the Security IC Platform Protection Profile [R18]. The assurance level is EAL5 augmented with ALC\_DVS.2 and AVA\_VAN.5.

# 2.2 Usage and major security features of the TOE

The TOE is a secure signature-creation device (SSCD Type 2 and SSCD Type 3) according to Directive 1999/93/ec of the European parliament and of the council of 13 December 1999 on a Community framework for electronic signatures [R15]. The destruction of the Signature Creation Data (SCD) is mandatory before the TOE loads or generates a new pair SCD/Signature Verification Data (SVD).

The TOE provides the following functions necessary for devices involved in creating qualified electronic signatures:

- To generate the SCD and the correspondent (SVD)
- To create qualified electronic signatures:
  - After allowing for the data to be signed (DTBS) to be displayed correctly where the display function may either be provided by the TOE itself or by appropriate environment
  - Using appropriate hash functions that are, according to [R16].
     [R16]agreed as suitable for qualified electronic signatures
  - o After appropriate authentication of the signatory by the TOE.
  - Using appropriate cryptographic signature function that employs appropriate cryptographic parameters agreed as suitable according to [R16].

# 2.3 SSCD types and modes of operation

#### 2.3.1 SSCD

**Figure 1** shows the structural perspective of the TOE and its environment. The SSCD, i.e. the TOE, comprises the underlying hardware, the operating system (OS), the SCD/SVD generation, SCD storage and use, and signature-creation

Ref.: 0000088819 Page: 10/105

functionality. The SCA and the CGA (and possibly other applications) are part of the immediate environment of the TOE. They shall communicate with the TOE over a trusted channel, a trusted path for the human interface provided by the SCA, respectively.

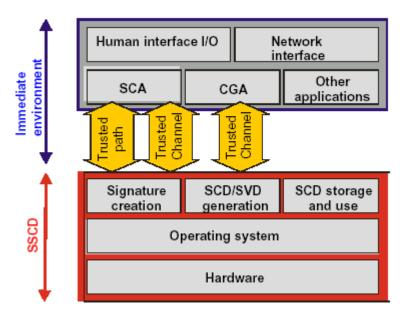


Figure 1: Structural view of the SSCD

**Application note 1**: This ST refers to qualified certificates as electronic attestation of the SVD corresponding to the signatory's SCD that is implemented by the TOE.

While the main application scenario of a SSCD will assume a qualified certificate to be used in combination with a SSCD, there still is a large benefit in the security when such SSCD is applied in other areas and such application is encouraged. This ST may as well be applied to environments where the certificates expressed as 'qualified certificates' in this ST do not fulfil the requirements laid down in Annex I and Annex II of the Directive [R12].

With this respect the notion of qualified certificates in this ST refers to the fact that when an instance of a SSCD is used with a qualified certificate, such use is from the technical point of view eligible for an electronic signature as referred to in Directive [R12], article 5, paragraph 1. As a consequence, this standard does not prevent a device itself from being regarded as a SSCD, even when used together with a non-qualified certificate.

## 2.3.2 SSCD types

Ref.: 0000088819

Page: 11/105

Trusted Path\* Frusted Path\* SSCD Type 2 SSCD Type User User Personalisation Personalisation Authentication Authentication Trusted Trusted Signature-Creation Signature-Creation channel channel CGA \*\* SCD Import Trusted SVD into cert SSCD Type **SVD Export SCD Export SVD Export** Trusted SCD/SVD Generation Trusted SCD/SVD Generation channe channe

Figure 2: Structural view of the SSCD

As we can see in Figure 2, three different SSCD are defined, SSCD Type 1, Type 2 and Type 3.

As defined in the the protection profiles PPs [R3] & [R4]:

- SSCD Type 1 is not a personalized component in the sense that it may be used by a specific user only, but the SCD/SVD generation and export shall be initiated by authorized persons only (e.g., system administrator).
- SSCD Type 2 and Type 3 are personalized components which mean that they can be used for signature creation by one specific user – the signatory - only.

### 2.3.3 Link between SSCD Type 1/Type 2

Signature generation by means of a SSCD Type 2 TOE requires that the SCD/SVD pair has been generated by and imported from a SSCD Type 1. Consequently, there is interdependence where a SSCD Type 1 constitutes the environment of the TOE.

The TOE implements all IT security functionalities which are necessary to ensure the secrecy of the SCD. To prevent the unauthorised usage of the SCD the TOE provides user authentication and access control. To this end, the TOE may implement IT measures to support a trusted path to a trusted human interface device.

The SSCD protects the SCD during the whole life cycle as to be solely used in the signature-creation process by the legitimate signatory. The TOE will be initialised for the signatory's use by:

- Import of the SCD or generating a SCD/SVD pair,
- Personalization for the signatory by means of the signatory's verification authentication data (VAD).

Ref.: 0000088819 Page: 12/105

The SVD corresponding to the signatory's SCD will be included in the certificate of the signatory by the certificate-service-provider (CSP). The TOE will destroy the SCD if the SCD is no longer used for signature generation.

The TOE allows implementing a human interface for user authentication by a trusted human interface device connected via a trusted channel with the TOE.

# 2.4 Required non-TOE hardware/software/firmware

The TOE is a smart card in ISO format contact [R11] Except this interface, the TOE does not require any hardware, software or firmware.



Ref.: 0000088819 Page: 13/105

# 3 TOE description

# 3.1 Product Type

The VITALE 2 card is a smartcard product, consisting of the following hardware and software elements:

- Embedded software designed by Morpho
- An Integrated Circuit, developed by STMicroelectronics

The IC embeds a software whose features are listed below and including an operating system that includes security mechanisms, and applications performing the services of the Vitale 2 card and relying on the operating system.

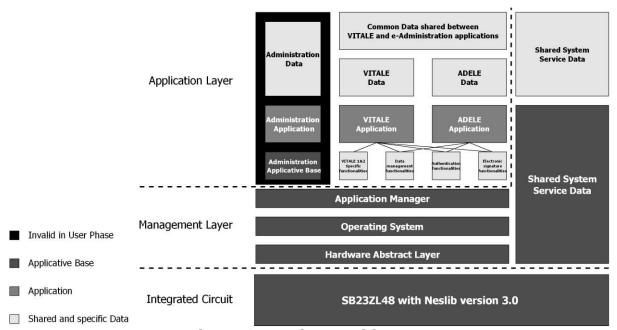


Figure 3 Product architecture

## 3.1.1 TOE architecture for the ADELE application

The following figure presents the different modules composing the TOE for the ADELE application.



Ref.: 0000088819 Page: 14/105

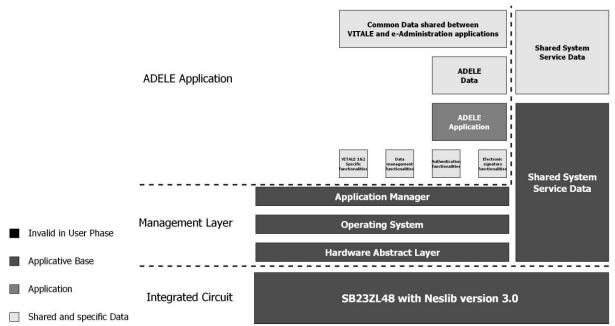


Figure 4: TOE description

# 3.2 Life cycle

Ref.: 0000088819 Page: 15/105

The smart card product life-cycle is decomposed in 7 phases that describe the competent authorities for each of these phases. The purpose of the embedded software designed in phase 1 is to control and protect the TOE during phases 4 to 7 (product usage).

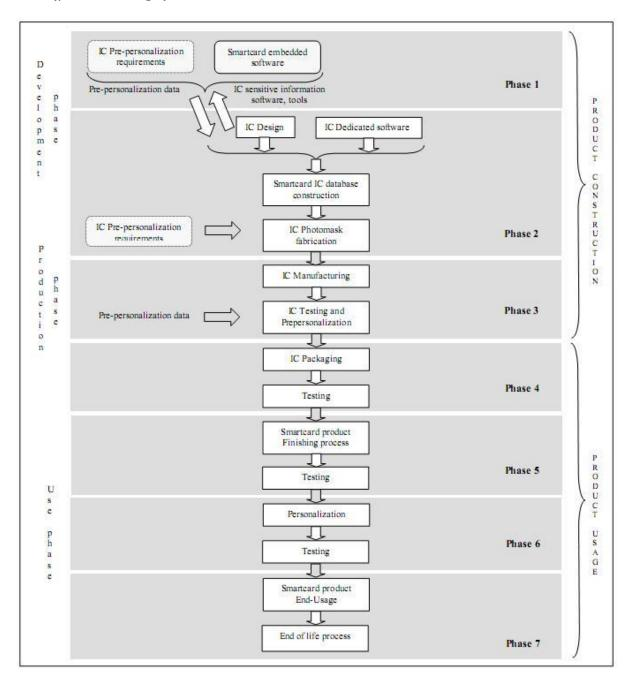


Figure 5 Life cycle of the smart card product

In Figure 5, TOE is designed in phase 1 and evaluated in usage in phase 7. These different phases may be performed at different sites. Procedures on the delivery process of the TOE must exist and be applied for every delivery within this phase or between phases.

Ref.: 0000088819 Page: 16/105

### 3.2.1 Authorities

The table below describes the roles of the different card authorities through the phases of the life-cycle.

Phase	Description	Authority		
Phase 1	Smart card embed- ded software devel- opment	<b>Morpho</b> is responsible of the development of the software embedded in the smart card and of the specification of the integrated circuit personalization requirements.		
Phase Integrated Circuit (IC) development		STMicroelectronics designs the IC, develops the IC dedicated software and transmits the information, software and tools to the developer of the embedded software (Morpho) by trusted verification and delivery procedures.  From the integrated circuit, the dedicated software and embedded software, he builds the database of the integrated circuit of the smart card required for the construction of the photomask of the integrated circuit.		
Phase 3  Manufacturing and testing of the integrated circuit		<b>STMicroelectronics</b> is responsible for the production of the integrated circuit that follows three main steps: manufacturing, testing and pre-personalization (including patch) of the integrated circuit by the founder.		
Phase 4 Encapsulation and testing of the integrated circuit		The packager of the integrated circuit is responsible for the packaging (encapsulation) and testing of the integrated circuit.		
Phase Product finishing process		The <b>smart card product manufacturer</b> is responsible for the finishing process and testing of the smart card.		
Phase 6	Smart card person- alization	The <b>personalizer</b> is responsible of the personalization of the smart card and of the final tests.		
Phase 7 Smart card usage		The <b>smart card Issuer</b> is responsible of the delivery of the product to the <b>end user</b> , as well as the end of the life cycle.		

Table 1 Authorities of the smart card product

### NB:

- End of Phase 3: It is the TOE delivery point by Morpho

Phases 4, 5 and 6: The TOE is pre-personalized and personalized. There is a construction of the TOE in a way of data loading. There is no modification of the TOE

Ref.: 0000088819

Page: 17/105

 Phase 7: This phase is covered directly by this security target, it is the product delivery point

More specifically, the diagram below presents the life-cycle of the application. This life-cycle concerns the phase 1.

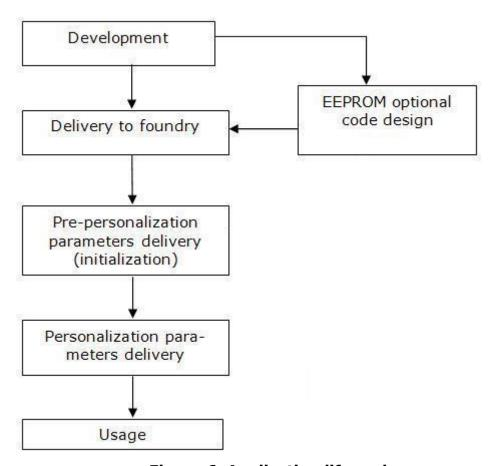


Figure 6 Application life cycle

Application development is composed of the specification, conception, coding, testing and qualification phases.

If the development of a patch becomes necessary, it follows the same steps.

Delivery is composed of code delivery and foundry pre-personalization parameters delivery to foundry, as well as pre-personalization (initialization) and personalization parameters delivery. Usage is covered by the end-user usage of the card with the developed software.

Ref.: 0000088819

Page: 18/105



4 Common Criteria conformance claim

## 4.1 Common Criteria conformance

This Security Target claims conformance to Common Criteria version 3.1 **[R1]**, with the following documents:

- "Common Criteria for Information Technology Security Evaluation, Part 1: Introduction and general model", Release 3, dated July 2009
- "Common Criteria for Information Technology Security Evaluation, Part 2: Security Functional requirements", Release 3, dated July 2009
- "Common Criteria for Information Technology Security Evaluation, Part 3: Security Assurance requirements", Release 3, dated July 2009

Conformance is claimed as follows:

Part 2: extendedPart 3: conformant

# 4.2 Protection Profile and package claim

This Security Target is compliant with the following Protection Profiles:

- Protection Profile Secure Signature-Creation Device Type 2 Ref. PP0005, Version 1.04, 25 July 2001 [R3].
- Protection Profile Secure Signature-Creation Device Type 3 Ref. PP0006, Version 1.05, 25 July 2001 **[R4]**.
- Protection Profile Embedded software for smart secure devices [R2]

The conformance mode is the following:

Protection Profile	Conformance
PP SSCD Type 2	Demonstrable
PP SSCD Type 3	Demonstrable
PP ES for SSD in basic configuration	Demonstrable

#### NB:

The protection profile Embedded Software for smart secure devices is used in its basic configuration.

## 4.2.1 PP SSCD Type 2 and Type 3

The two PPs SSCD are established by CEN/ISSS for use by the European Commission in accordance with the procedure laid down in Article 9 of the Directive 1999/93/ec of the European parliament and of the council of 13 December 1999 on a Community framework for electronic signatures **[R15]**, as generally recognised standard for electronic-signature products in the Official Journal of the European Community.

Ref.: 0000088819 Page: 19/105

The intent of these PPs is to specify functional and assurance requirements defined in the Directive **[R15]**, Annex III for secure signature-creation devices (SSCD) which is the target of evaluation (TOE). Member States shall presume that there is compliance with the requirements laid down in Annex III of the Directive **[R15]** when an electronic signature product is evaluated to a Security Target (ST) that is compliant with one or both of those PPs.

### 4.2.2 PP ES for SSD

The protection profile PP ES for SSD [R2] is a protection profile that defines the rules for developing embedded software on a smartcard.

# 4.3 Assurance package conformance

The set of assurance requirements is the package EAL4+ augmented by:

- ALC\_DVS.2, "Sufficiency of security measures"
- AVA\_VAN.5, "Advanced methodical vulnerability analysis"

Assurance requirements are split in two packages, one for the TOE itself and one for its development environment, allowing for separate package assessment. However, both assessments must be combined in order to fulfill the whole set of CAS assurance requirements.

# 4.4 Protection profile conformance

### 4.4.1 CC v2.1 - CC v3.1

This Security Target is compliant with the SSCD Type 2 and SSCD Type 3 Protection Profiles [R3] & [R4].

These two protection profiles have been certified with the Common Criteria CC v2.1. The new protection profiles SSCD Type 2 and Type 3 are not yet satisfied, it is then necessary to use these PPs.

#### 4.4.2 Evaluation Assurance Level

The evaluation assurance level of this security target is EAL4+ augmented with ALC\_DVS.2 "Sufficiency of security measures" and AVA\_VAN.5 "Advanced methodical vulnerability analysis".

### 4.4.3 Protection Profile addition



Ref.: 0000088819

Page: 20/105

Concerning this evaluation, the security assurance requirements are compliant with an evaluation using CC v3.1 and an evaluation assurance level of EAL4+, augmented with ALC\_DVS.2 and AVA\_VAN.5.

The security functional requirements (SFR) that are present in this security target are the same that mentioned in the two protection profiles, updated in accordance with the CC v3.1.

#### NB:

- The SFR FPT\_AMT.1 (present in the two PPs) has not been mentioned in this security target, because no longer mentioned in CC v3.1. Nevertheless, this SFR is still covered by the security function TSF\_BOOT\_AT\_POWER\_UP that manages the tests to be run at initial startup.

#### 4.4.4 Protection Profile Claims rationale

The differences between this Security Target and the two PPs SSCD, have been identified and justified in each impacted chapter. They have been recalled in the previous section.

The TOE type defined in this security target is exactly the same than the one defined in the PPs: an IC with embedded software, and the SSCD application conformant to the European directive [R15].

In the following, the statements of the security problem definition, the security objectives, and the security requirements are consistent with those of the PPs SSCD.

The security problem definition presented in chapter 5 clearly shows the additions to the security problem statement of the PPs.

The security objectives rationale presented in chapter 6.3 clearly identifies modifications and additions made to the rationale presented in the PPs SSCD.

Similarly, the security requirements rationale presented in chapter 7.3 has been updated with respect to the protection profile.

All PP requirements have been shown to be satisfied in the extended set of requirements whose completeness, consistency and soundness has been argued in the rationale sections of the present document.

Some assignments operations in the SFRs are determined in the PPs, some are left with unspecified values. Assignments made by the PPs authors are marked as bold text, while assignments made by the ST author are marked as bold text and in italics.

# 4.5 Conformance with the CC supporting documents

Ref.: 0000088819 Page: 21/105

This security target address a smart card TOE and therefore, the associated evaluation shall be performed in compliance with all CC mandatory supporting documents related to smart card evaluations:

## 4.5.1 Application of Attack Potential to Smart cards

This document **[R17]** shall be used instead of the CEM **[R19]** when calculating the attack potential of the successful attack performed during AVA\_VAN analysis. This document impacts only the vulnerability analysis performed by the ITSEF, and is not detailed here.

# 4.5.2 Composite product evaluation for Smart cards and similar devices

This document **[R18]** shall be used in addition to the CC part 3 **[R1]** and to the CEM **[R19]**. This document specifies the additional information to be provided by a developer, and the additional checks to be performed by the ITSEF when performing a "composite evaluation". This is the case for the current TOE as the underlying IC **[R8]**.

# 4.6 Conformance Rationale for PP SSCD Type 2 and 3 and PP ES for SSD

This Security Target is demonstrably conformant with the SSCD Type 2 and SSCD Type 3 Protection Profiles **[R3]** & **[R4]**, which are compliant with the Common Criteria v2.3.

This security target includes all CC elements of PP SSCD Type 2 and PP SSCD Type 3, without any modification.

This security target is compliant with the SPD of PP SSCD as shown in the following table.



Ref.: 000008881	9
Page: 22/10	5

	Type 2	Type 3	ES	Included?
Assumptions				
A.CGA	X	X		Yes
A.Protection_after_product_delivery			Χ	Yes
A.SCA	Χ	X		Yes
A.SCD_Generate	X			Yes
Threats				
T.Behaviour			Χ	Yes
T.Disclosure			Χ	Yes
T.DTBS_Forgery	X	X		Yes
T.Hack_Phys	X	X		Yes
T.Life_Cycle			Χ	Yes
T.Modification			Χ	Yes
T.RND			Χ	Yes
T.SCD_Derive	X	X		Yes
T.SCD_Divulg	X	X		Yes
T.Sig_Forgery	X	X		Yes
T.Sig_Repud	X	X		Yes
T.SigF_Misuse	X	X		Yes
T.SVD_Forgery	X	X		Yes
Organisational security policy				
OSP.CSP_QCert	X	X		Yes
OSP.QSign	X	X		Yes
OSP.Sigy_SSCD	X	X		Yes
OSP.MANAGEMENT_OF_SECRETS			Χ	Yes

Table 2 PPs SPD vs. ST

This security target is compliant with the security objectives of PP ES for SSD as shown in the following table.



Ref.: 0000088819 Page: 23/105

	Type 2	Type 3	ES	Included?
Objectives				
O.Atomicity			Χ	Yes
O.Confidentiality			Χ	Yes
O.Crypto			Χ	Yes
O.DTBS_Integrity_TOE	Х	Х		Yes
O.EMSEC_Design	Х	Х		Yes
O.Init		Х		Yes
O.Integrity			Χ	Yes
O.Life_Cycle			Χ	Yes
O.Life-cycle_Security	X	X		Yes
O.Monitoring			Χ	Yes
O.Operate			Χ	Yes
O.RND			Χ	Yes
O.SCD_Secrecy	X	X		Yes
O.SCD_SVD_Corresp	X	X		Yes
O.SCD_Transfer	X			Yes
O.SCD_Unique		X		Yes
O.Sig_Secure	X	Χ		Yes
O.Sigy_SigF	Χ	Х		Yes
O.SVD_Auth_TOE	X	X		Yes
O.Tamper_ID	X	X		Yes
O.Tamper_Resistance	X	X		Yes
Objectives for OE				
OE.CGA_QCert	X	X		Yes
OE.HI_VAD	X	X		Yes
OE.Management_of_Secrets			Χ	Yes
OE.Physical			Χ	*
OE.Protection_After_Product_Delivery			Χ	Yes
OE.RND			Χ	*
OE.SCA_Data_Intend	X	X		Yes
OE.SCD_SVD_Corresp	Χ			Yes
OE.SCD_Transfer	X			Yes
OE.SCD_Unique	X			Yes
OE.SVD_AUTH_CGA	Χ	X		Yes

**Table 3 PPs Security Objectives vs. ST** 

### NB:

- OE refers to Operational environment
   \* refers to : "become on objective of the TOE"



Ref.: 0000088819

Page: 24/105

This security target is compliant with the security functional requirements of PP SSCD and PP ES for SSD as shown in the following table (Table 4)

	Type 2	Type 3	ES	Included?
FAU_ARP.1/Monitoring	7		Χ	Yes
FAU_SAA.1/Monitoring			Χ	Yes
FCS CKM.1	Х	Х		Yes
FCS_CKM.2/CGA	Х	Х		Yes
FCS_CKM.3/CGA	X	X		Yes
FCS CKM.4	X	X	Χ	Yes
FCS_CKM.4/Type1	X			Yes
FCS_COP.1			Χ	Yes
FCS_COP.1/CORRESP	Χ	Х		Yes
FCS_COP.1/MAC				Yes
FCS_COP.1/SCA Hash	Χ	Χ		Yes
FCS_COP.1/SIGNING	X	X		Yes
FCS_COP.1/TDES		, ,		Yes
FDP_ACC.1/Atomicity			Χ	Yes
FDP_ACC.1/Confidentiality			X	Yes
FDP_ACC.1/Initialization SFP		Χ		Yes
FDP_ACC.1/Integrity		7.	Χ	Yes
FDP_ACC.1/Life_cycle			X	Yes
FDP ACC.1/Personalization SFP	Χ	Х		Yes
FDP_ACC.1/SCD Export SFP	X	7.		Yes
FDP_ACC.1/SCD Import SFP	X			Yes
FDP_ACC.1/Signature-Creation	X	Х		105
SFP	,	^		Yes
FDP_ACC.1/SVD Transfer SFP	Х	Х		Yes
FDP_ACF.1/Confidentiality		, ,	Χ	Yes
FDP_ACF.1/Initialization SFP		Х		Yes
FDP_ACF.1/Integrity			Χ	Yes
FDP_ACF.1/Life_cycle			Χ	Yes
FDP_ACF.1/Personalization SFP	Χ	Х		Yes
FDP_ACF.1/SCD Import SFP	X			Yes
FDP_ACF.1/Signature-Creation	X	Х		
SFP				Yes
FDP_ACF.1/SVD Transfer SFP	X	Х		Yes
FDP_ETC.1/SVD Transfer SFP	X	Х		Yes
FDP_ITC.1/DTBS	Х	Х		Yes
FDP_ITC.1/SCD	Х			Yes
FDP RIP.1	X	Х		Yes
FDP_RIP.1/Confidentiality			Χ	Yes
FDP_ROL.1/Atomicity			X	Yes
FDP_SDI.2/DTBS	Χ	Х		Yes
FDP_SDI.2/Integrity	<del></del>		Χ	Yes
FDP_SDI.2/Persistent	Χ	Х		Yes
FDP_UCT.1/Confidentiality	X	-	Χ	Yes
FDP_UCT.1/Receiver	X		X	Yes
FDP_UCT.1/Sender	X		,,	Yes
LDL_OC1:1/26lidet	٨			res



Ref.:			
F	age:	25	/105

	Type 2	Type 3	ES	Included?
FDP_UIT.1/Integrity		7 -	Х	Yes
FDP_UIT.1/SCA DTBS	Х	Х		Yes
FDP_UIT.1/SVD Import	Х	Х		Yes
FDP_UIT.1/SVD Transfer	Х	Х		Yes
FDP_UIT.1/TOE DTBS	Х	Х		Yes
FIA AFL.1	Х	Х		Yes
FIA_ATD.1	Х	X		Yes
FIA_SOS.2/RND			Χ	Yes
FIA_UAU.1	Х	X		Yes
FIA_UID.1	Х	X	Х	Yes
FMT_MOF.1	X	X		Yes
FMT_MOF.1/Operate			Χ	Yes
FMT_MSA.1/Administrator	X	X		Yes
FMT_MSA.1/Confidentiality			Χ	Yes
FMT_MSA.1/Integrity			Χ	Yes
FMT_MSA.1/Life_cycle			Χ	Yes
FMT_MSA.1/Signatory	X	X		Yes
FMT_MSA.2	Х	X		Yes
FMT_MSA.3	Χ	X		Yes
	X	X	Χ	Ratio,
FMT_MSA.3/Confidentiality				FMT_MSA.3
	X	X	Χ	Ratio,
FMT_MSA.3/Integrity				FMT_MSA.3
	X	X	Χ	Ratio,
FMT_MSA.3/Life_cycle				FMT_MSA.3
FMT_MTD.1	X	Х		Yes
FMT_MTD.1/Operate			X	Yes
FMT_SMR.1	X	X	X	Yes
FPR_UNO.1/Confidentiality	.,		X	Yes
	X	X		No, this SFR does
EDT ANT 1				not exists in CC
FPT_AMT.1	V	V		3.1
FPT_EMS.1	X	X		Yes
FPT_FLS.1	X	X		Yes
FPT_FLS.1/Operate			X	Yes Yes
FPT_ITC.1/Confidentiality			X	Yes
FPT_ITI.1/Integrity FPT_PHP.1	X	X		Yes
FPT PHP.3	X	X		Yes
FPT_TST.1/Operate	^	^	X	Yes
FPT_TST.1	V	_	^	Yes
FTP_ITC.1/DTBS Import	X	X		Yes
FTP_ITC.1/SCD Export	X	^		Yes
FTP_ITC.1/SCD Export	X			Yes
FTP_ITC.1/SCD Import	X	X		Yes
FTP_ITC.1/SVD Import	X	X		Yes
FTP_TRP.1/SCA	X	X		Yes
FTP_TRP.1/3CA FTP_TRP.1/TOE	X	X		Yes
I IF_INF.1/ IUL		_ ^		165



Ref.: 0000088819 Page: 26/105

	Type 2	Type 3	ES	Included?
FAU_ARP.1/Monitoring			Χ	Yes
FAU_SAA.1/Monitoring			Χ	Yes

Table 4 PPs vs. ST



# 5 Security problem definition

### 5.1 Assets

The PP SSCD Type 2 and Type 3 share the assets described below.

## 5.1.1 Assets for the secure electronic signature

#### **SCD**

Private key used to perform an electronic signature operation (confidentiality of the SCD must be maintained).

Ref.: 0000088819

Page: 27/105

#### **SVD**

Public key linked to the SCD and used to perform an electronic signature verification (integrity of the SVD when it is exported must be maintained).

### **DTBS and DTBS-representation**

Set of data, or its representation which is intended to be signed (their integrity must be maintained).

#### **VAD**

PIN entered by the end user to perform a signature operation (confidentiality and authenticity of the VAD as needed by the authentication method employed)

#### **RAD**

Reference PIN code used to identify and authenticate the end user (integrity and confidentiality of RAD must be maintained).

### Signature-creation function of the SSCD using the SCD

The quality of the function must be maintained so that it can participate to the legal validity of electronic signatures.

### **Electronic signature**

Unforgeability of electronic signatures must be assured.

# 5.2 Users / Subjects

The users of the TOE are entities, personal or material, that have an interaction with the TOE via its external interfaces.

# SECURITY TARGET LITE

## for ADELE Application Page: 28/105

Ref.: 0000088819

## 5.2.1 Subjects Definition

#### S.User

End user of the TOE which can be identified as S.Admin or S.Signatory

#### S.Admin

User who is in charge to perform the TOE Initialization, TOE personalization or other TOE administrative functions.

## S.Signatory

User who holds the TOE and uses it on his own behalf or on behalf of the natural or legal person or entity he represents.

## 5.2.2 Threat agent

#### S.OFFCARD

Attacker. A human or a process acting on his behalf being located outside the TOE. The main goal of the S.OFFCARD attacker is to access application sensitive information. The attacker has a high level potential attack and knows no secret.

#### **5.2.3 ADELE**

#### 5.2.3.1 **ADELE subjects**

### SUB\_GA

Processus that receipts all the command that come from the terminal and dispatches to another processus (SUB\_APPLI, SUB\_AIP)

### **SUB AIP**

Processus activated by default by SUB\_GA during initialization and personalization phases. SUB\_AIP is an object for SUB\_GA.

#### **SUB APPLI**

Processus that performs ADELE application associated services and activated by SUB\_GA during "user" phase, when the command is SELECT. SUB\_APPLI is an object for SUB\_GA.

#### **SUB CRYPTO**

Processus activated by SUB APPLI, that performs cryptographic operations or operations that use the embedder code. SUB CRYPTO is an object for SUB APPLI and SUB AIP.

Ref.: 0000088819 Page: 29/105

### SUB\_GF

Processus activated by SUB\_APPLI that manages the objects OB\_FILE. SUB\_GF is an object for SUB\_APPLI and SUB\_AIP

#### **SUB GT**

Processus activated by SUB\_APPLI for managing objects OB\_TLV. SUB\_GT is an object for SUB\_APPLI and SUB\_AIP.

### SUB GS

Processus activated by SUB\_APPLI for managing the objects OB\_SECRET. SUB\_GS is an object for SUB\_APPLI and SUB\_AIP.

### 5.2.3.2 ADELE objects

### **OB FILE**

Object that generically defines OB\_DFILE, OB\_EFILE, OB\_TLV, OB\_SECRET. An OB\_FILE is an object that is associated reading/writing access control and creation/deletion and state changement (except OB\_TLV).

#### **OB DFILE**

ADF or DF directory, stored in EEPROM that contains OB\_DFILE or OB\_EFILE.

### **OB\_EFILE**

EF elementary file stored in EEPROM that contains user or proprietary data.

### OB\_TLV

Data with the TLV type (Tag Length Value). This object stores the data with the type card parameter. When an access is given to this object, it is not possible to update it or read.

### **OB\_SECRET**

Object that stores a cryptographic key or a PIN code and security information associated. This object is stored in files OB\_FILE (SECRET\_INFO and SECRET\_DATA).

### OB\_TEMP

Object that designates temporary data that are stored in RAM memory and use in secure operation.

#### OB IO

Buffers used for external communication.

Ref.: 0000088819 Page: 30/105

### 5.3 Threats

The PP SSCD Type 2 and Type 3 share the threats described in this chapter. This chapter contains the threats of the PP ES for SSD.

### T.Hack\_Phys

Physical attacks through the TOE interfaces.

An attacker interacts with the TOE interfaces to exploit vulnerabilities, resulting in arbitrary security compromises. This threat addresses all the assets.

### T.SCD\_Divulg

Storing, coping and releasing of the signature creation data.

An attacker can store, copy the SCD outside the TOE. An attacker can release the SCD during generation, storage and use for signature-Creation in the TOE.

### T.SCD\_Derive

Derive the signature-creation data.

An attacker derives the SCD from public known data, such as SVD corresponding to the SCD or signatures created by means of the SCD or any other data communicated outside the TOE, which is a threat against the secrecy of the SCD.

## T.Sig\_Forgery

Forgery of the electronic signature.

An attacker forges the signed data object maybe together with its electronic signature created by the TOE and the violation of the integrity of the signed data object is not detectable by the signatory or by third parties. The signature generated by the TOE is subject to deliberate attacks by experts possessing a high attack potential with advanced knowledge of security principles and concepts employed by the TOE.

## T.Sig\_Repud

Repudiation of signatures.

If an attacker can successfully threaten any of the assets, then the non repudiation of the electronic signature is compromised. The signatory is able to deny having signed data using the SCD in the TOE under his control even if the signature is successfully verified with the SVD contained in his un-revoked certificate.

## T.SVD\_Forgery

Forgery of the signature-verification data.

An attacker forges the SVD presented by the TOE. This results in loss of SVD integrity in the certificate of the signatory.

Ref.: 0000088819 Page: 31/105

### T.DTBS\_Forgery

Forgery of the DTBS-representation.

An attacker modifies the DTBS-representation sent by the SCA. Thus the DTBS-representation used by the TOE for signing does not match the DTBS the signatory intends to sign.

## T.SigF\_Misuse

Misuse of the signature-creation function of the TOE.

An attacker misuses the signature-creation function of the TOE to create SDO for data the signatory has not decided to sign. The TOE is subject to deliberate attacks by experts possessing a high attack potential with advanced knowledge of security principles and concepts employed by the TOE.

#### **T.RND**

An attacker predicts or obtains information about random numbers generated by the product. This may occur for instance by a lack of entropy of the random numbers generated by the product, or because the attacker forces the output of a predefined value.

Assets related: Random numbers.

#### **T.Behaviour**

An attacker modifies the behaviour of the product, e.g. by unauthorized use of commands (one or many incorrect commands, undefined commands, hidden commands) or buffer overflow attacks (overwriting buffer content to modify execution contexts or gaining system privileges).

An attacker performs perturbation attacks thus causing a malfunction of the product (for instance, by applying environmental stress) in order to deactivate or modify security features or functions of the product.

#### **T.Disclosure**

An attacker discloses/accesses sensitive code or data by means of logical or physical attacks, for instance:

brute force attacks; undocumented or undefined set of commands; input/output interfaces; access to residual data; clock frequency; power analysis (e.g. SPA, DPA).

## T.Life\_Cycle

An attacker accesses to product functionalities outside of their expected availability range thus violating irreversible life cycle phases of the product (for instance, an attacker re-personalizes the product).

An attacker enters the Security IC test mode and uses the test features or interfaces to access or to modify sensitive data or security features.

Ref.: 0000088819 Page: 32/105

#### **T.Modification**

An attacker modifies sensitive Embedded Software code or data by performing logical attacks (for instance, executing malicious code).

An attacker modifies sensitive Embedded Software code or data by performing perturbation attacks (for instance, modifying a value read from memory or changing the output of a computation whose result is written in memory).

An attacker modifies or disables security features of the product, using invasive attacks. These attacks may be performed using physical probing or physical manipulation of the hardware (reverse engineering, manipulation of memory cells, manipulation of hardware security parts).

# 5.4 Organisational Security Policies

This chapter presents the organisation security policy for the TOE and described in the protection profiles PP SSCD Type 2 and Type 3 and PP ES for SSD.

In the two Protection Profiles, Secure Signature Creation Device Type 2 and Type 3, Objectives are prefixed with "P". For more convenience, objectives are prefixed with "OSP".

TOE OSP	SSCD Type 2	SSCD Type 3	ES for SSD
OSP.CSP_QCert	X	X	
OSP.QSign	X	X	
OSP.Sigy_SSCD	х	х	
OSP.Management_of_secrets			X

### OSP.CSP\_QCert

Qualified certficate.

The CSP uses a trustworthy CGA to generate the qualified certificate for the SVD generated by the SSCD. The qualified certificates contains at least the elements defined in Annex I of the Directive, i.e., inter alia the name of the signatory and the SVD matching the SCD implemented in the TOE under sole control of the signatory. The CSP ensures that the use of the TOE is evident with signatures through the certificate or other publicly available information.

## OSP.QSign

Qualified electronic signatures.

The signatory uses a signature-creation system to sign data with qualified electronic signatures. The DTBS are presented to the signatory by the SCA. The qualified electronic signature is based on a qualified certificate and is created by a SSCD.

### OSP.Sigy\_SSCD

TOE as secure signature-creation device.

Ref.: 0000088819 Page: 33/105

The TOE implements and stores the SCD used for signature creation under sole control of the signatory. The SCD used for signature generation can practically occur only once.

## OSP.Management\_of\_secrets

Management of secret data (e.g. generation, storage, distribution, destruction, loading into the product of cryptographic private keys, symmetric keys, user authentication data) performed outside the product on behalf of the TOE or Product Manufacturer shall comply with security organisational policies that enforce integrity and confidentiality of these data.

Secret data shared with the user of the product shall be exchanged through trusted channels that protect the data against unauthorized disclosure and modification and allow detecting potential security violations.

# 5.5 Assumptions

The table below presents how the assumptions of the TOE is constructed from the protection profiles SSCD type 2 and 3 and ES for SSD.

TOE Assumptions	SSCD Type 2	SSCD Type 3	ES for SSD
A.CGA	x	X	
A.SCA	x	X	
A.SCD_Generate	x		
A.Protection_after_product_delivery			Х

#### A.CGA

Trustworthy certification-generation application.

The CGA protects the authenticity of the signatory's name and the SVD in the qualified certificate by an advanced signature of the CSP.

#### A.SCA

Trustworthy signature-creation application

The signatory uses only a trustworthy SCA. The SCA generates and sends the DTBS-representation of data the signatory wishes to sign in a form appropriate for signing by the TOE.

#### A.SCD Generate

Trustworthy SCD/SVD generation.

If a party other than the signatory generates the SCD/SVD-pair of a signatory, then

This party will use a SSCD for SCD/SVD-generation,

Confidentiality of the SCD will be guaranteed until the SCD is under the sole control of the signatory and



Ref.: 0000088819 Page: 34/105

The SCD will not be used for signature-creation until the SCD is under the sole control of the signatory.

The generation of the SCD/SVD is invoked by authorised users only
The SSCD Type1 ensures the authenticity of the SVD it has created an exported

### A.Protection\_after\_product\_delivery

The product is assumed to be protected by the environment after delivery (may range from Phase 3 to 6) and before entering the final usage phase (Phase 7 of the life cycle). It is assumed that the persons manipulating the product in the operational environment follow the product guides (user and administrator guidance of the product, installation documentation and personalization guide). It is also assumed that the persons responsible for the application of the procedures contained in the guides, and the persons involved in delivery and protection of the product have the required skills and are aware of the security issues.

Note: The product certificate is valid only when the guides are applied. For instance, for pre-personalization or personalization guides, only the described set-up configurations or personalization profiles are covered by the certificate; any divergence would not be covered by the certificate.



# **6 Security Objectives**

# **6.1 Security Objectives for the TOE**

The PP SSCD Type 2 and Type 3 share the Security Objectives described in the following part.

Ref.: 0000088819

Page: 35/105

This section identifies and defines the security objectives for the TOE and its environment. Security objectives reflect the stated intent and counter the identified threats, as well as comply with the identified organisational security policies and assumptions.

In the PP SSCD Type 2 and Type 3, Objectives are prefixed with "OT". For more convenience, this security target presents objectives prefixed with "O".



Ref.: 0000088819

Page: 36/105

TOE Objectives	SSCD Type 2	SSCD Type 3	ES for SSD
O.EMSEC_Design	x	х	
O.Life-cycle_Security	х	x	
O.SVD_Auth_TOE	X	x	
O.SCD_Secrecy	X	x	
O.SCD_SVD_Corresp	X	x	
O.SCD_Transfer	X		
O.DTBS_Integrity_TOE	X	x	
O.Sigy_SigF	X	x	
O.Sig_Secure	X	x	
O.Tamper_ID	X	x	
O.Tamper_Resistance	X	X	
O.Init		x	
O.SCD_Unique		x	
O.Atomicity			x
O.Confidentiality			x
O.Crypto			x
O.Integrity			x
O.Life_cycle			X
O.Monitoring			×
O.Operate			Х
O.RND			×

### O.EMSEC\_Design

Provide physical emanations security

Design and build the TOE in such a way as to control the production of intelligible emanations within specified limits.

### O.Life-cycle\_Security

Life-cycle security

The TOE shall detect flaws during the Initialization, personalization and operational usage. The TOE shall provide safe destruction techniques for the SCD in case of re-import and in case of re-generation.

### O.SVD\_Auth\_TOE

TOE ensures authenticity of the SVD



Ref.: 0000088819 Page: 37/105

The TOE provides means to enable the CGA to verify the authenticity SVD that has been exported by that TOE.

### O.SCD\_Secrecy

Secrecy of the signature-creation data

The secrecy of the SCD (used for signature generation) is reasonably assured against attacks with a high attack potential.

### O.SCD\_SVD\_Corresp

Correspondence between SVD and SCD

The TOE shall ensure the correspondence between the SVD and the SCD. The TOE shall verify on demand the correspondence between the SCD stored in the TOE and the SVD if it has been sent to the TOE.

### O.SCD\_Transfer

Secure transfer of SCD between SSCD

The TOE shall ensure the confidentiality of the SCD transferred between SSCDs.

### O.DTBS\_Integrity\_TOE

Verification of the DTBS-representation integrity

The TOE shall verify that the DTBS-representation received from the SCA has not been altered in transit between the SCA and the TOE. The TOE itself shall ensure that the DTBS-representation is not altered by the TOE as well. Note, that this does not conflict with the signature-creation process where the DTBS itself could be hashed by the TOE.

### O.Sigy\_SigF

Signature generation function for the legitimate signatory only

The TOE provides the signature generation function for the legitimate signatory only and protects the SCD against the use of others. The TOE shall resist attacks with high attack potential.

### O.Sig\_Secure

Cryptographic security of the electronic signature

The TOE generates electronic signatures that cannot be forged without knowledge of the SCD through robust encryption techniques. The SCD cannot be reconstructed using the electronic signatures. The electronic signatures shall be resistant against these attacks, even when executed with a high attack potential.

### O.Tamper\_ID

Tamper detection

The TOE provides system features that detect physical tampering of a system component, and use those features to limit security breaches.



Ref.: 0000088819

Page: 38/105

### O.Tamper\_Resistance

Tamper resistance

The TOE prevents or resists physical tampering with specified system devices and components.

### O.Init

SCD/SVD generation

The TOE provides security features to ensure that the generation of the SCD and the SVD is invoked by authorised users only.

### O.SCD\_Unique

Uniqueness of the signature-creation data

The TOE shall ensure the cryptographic quality of the SCD/SVD pair for the qualified electronic signature. The SCD used for signature generation can practically occur only once and cannot be reconstructed from the SVD. In that context "practically occur once" means that the probability of equal SCDs is negligible low.

### **O.Atomicity**

The TOE shall provide a means to perform memory operations atomically.

### **O.Confidentiality**

The TOE shall ensure that confidential information processed and stored by the TOE is protected against unauthorized disclosure.

### O.Crypto

The TOE shall provide cryptographic services conformant to the cryptographic quality requirements specified in national schemes.

### **O.Integrity**

The TOE shall ensure that the Embedded Software code and data are protected against unauthorized modification.

### O.Life\_cycle

The TOE shall manage its own life cycle states as well as reversible and irreversible transitions between them. The TOE shall reject operations unexpected in its current life cycle.

#### **O.Monitoring**

The TOE shall monitor security registers and system flags made available to the IC and it shall respond to potential security violations in a way that preserves a secure state.

Ref.: 0000088819 Page: 39/105

### **O.Operate**

The TOE shall ensure the correct operation of its security functions, prevent the unauthorized use of commands and ensure that patches to the code are not bypassed.

#### O.RND

The TOE shall provide random numbers, resulting from an appropriate combination of hardware and/or software mechanisms, that are not predictable and that have sufficient entropy.

The TOE shall ensure that no information about the provided random numbers is available to an attacker since they might be used to generate cryptographic keys.

Random numbers shall be conformant to the quality requirements specified in national schemes.

### 6.2 Security objectives for the Operational Environment

TOE OE	Type 2	Type 3	ES
OE.SCD_SVD_Corresp	x		
OE.SCD_Transfer	x		
OE.SCD_Unique	x		
OE.CGA_QCert	x	Х	
OE.SVD_AUTH_CGA	x	Х	
OE.HI_VAD	x	Х	
OE.SCA_Data_Intend	x	Х	
OE.Physical			х
OE.RND			х
OE.Management_of_secrets			х
OE.Protection_After_Product_Delivery			х

### OE.SCD\_SVD\_Corresp

Correspondence between SVD and SCD

The SSCD Type1 shall ensure the correspondence between the SVD and the SCD. The SSCD Type1 shall verify the correspondence between the SCD sent to the TOE and the SVD sent to the CGA or TOE.

### OE.SCD\_Transfer

Secure transfer of SCD between SSCD

The SSCD Type1 shall ensure the confidentiality of the SCD transferred to the TOE. The SSCD Type1 shall prevent the export of a SCD that already has been used for signature generation by the SSCD Type2. The SCD shall be deleted from the SSCD Type1 whenever it is exported into the TOE.



# SECURITY TARGET LITE

Ref.: 0000088819 for ADELE Application Page: 40/105

### OE.SCD\_Unique

Uniqueness of the signature-creation data

The SSCD Type1 shall ensure the cryptographic quality of the SCD/SVD pair for the qualified electronic signature. The SCD used for signature generation can practically occur only once and cannot be reconstructed from the SVD. In that context "practically occur once" means that the probability of equal SCDs is negligible low.

### OE.CGA\_QCert

Generation of qualified certificates

The CGA generates qualified certificates which include inter alia

- (a) the name of the signatory controlling the TOE,
- (b) the SVD matching the SCD implemented in the TOE under sole control of the signatory,
- (c) the advanced signature of the CSP.

### OE.SVD\_Auth\_CGA

CGA verifies the authenticity of the SVD

The CGA verifies that the SSCD is the sender of the received SVD and the integrity of the received SVD. The CGA verifies the correspondence between the SCD in the SSCD of the signatory and the SVD in the qualified certificate.

#### OE.HI\_VAD

Protection of the VAD

If an external device provides the human interface for user authentication, this device will ensure confidentiality and integrity of the VAD as needed by the authentication method employed.

### **OE.SCA Data Intend**

Data intended to be signed

The SCA

generates the DTBS-representation of the data that has been presented as DTBS and which the signatory intends to sign in a form which is appropriate for signing by the TOE,

sends the DTBS-representation to the TOE and enables verification of the integrity of the DTBS-representation by the TOE

attaches the signature produced by the TOE to the data or provides it separately.

### **OE.Physical**

The Security IC shall detect and respond to invasive physical attacks, to environmental stress and to attempts to access Security IC unauthorised functionality. The Security IC shall prevent leakage of information. The Security IC shall manage its life cycle states and transitions between them; in particular the Security IC shall not allow Test Mode functions once the Security IC has



entered the User Mode. The Security IC security features shall resist to high attack potential as defined in [CC AP]. A Security IC that complies with [PP0035] meets this objective.

Ref.: 0000088819

Page: 41/105

#### **OE.RND**

The Security IC shall provide a random number generator conformant with the quality requirements specified in national schemes. Random numbers output by this generator shall not be predictable and shall have sufficient entropy. The Security IC shall ensure that no information about the produced random numbers is available to an attacker since they might be used to generate cryptographic keys.

### OE.Management\_of\_Secrets

The secret User or TSF data managed outside the TOE shall be protected against unauthorised disclosure and modification.

### OE.Protection\_After\_Product\_Delivery

Procedures and controlled environment shall ensure protection of the product and related information after delivery. Procedures shall ensure that people involved in product delivery and protection have the required skills. The persons using the product in the operational environment shall apply the product guides (user and administrator guidance of the product, installation documentation and personalization guide).

### **6.3 Security Objectives Rationale**

#### **6.3.1** Threats

- **T.Hack\_Phys** T.Hack\_Phys (Exploitation of physical vulnerabilities) deals with physical attacks exploiting physical vulnerabilities of the TOE. O.SCD\_Secrecy preserves the secrecy of the SCD. Physical attacks through the TOE interfaces or observation of TOE emanations are countered by O.EMSEC\_Design. O.Tamper\_ID and O.Tamper\_Resistance counter the threat T.Hack\_Phys by detecting and by resisting tamper attacks.
- **T.SCD\_Divulg** T.SCD\_Divulg (storing and copying and releasing of the signature-creation data) addresses the threat against the legal validity of electronic signature due to storage and copying of SCD outside the TOE, as expressed in the Directive [R18], recital (18). This threat is countered by O.SCD\_Secrecy which assures the secrecy of the SCD used for signature generation. O.SCD\_Transfer and OE.SCD\_Transfer ensure the confidentiality of the SCD transferred between SSCDs.
- **T.SCD\_Derive** T.SCD\_Derive (derive the signature-creation data) deals with attacks on the SCD via public known data produced by the TOE. This threat is countered by OE.SCD\_Unique (if SCD is imported) or by O.SCD\_Unique (if SCD/SVD pair is generated) that provides cryptographic secure generation of



the SCD/SVD-pair. O.Sig\_Secure ensures cryptographic secure electronic signatures.

Ref.: 0000088819

Page: 42/105

- **T.Sig Forgery** T.Sig Forgery (Forgery of the electronic signature) deals with non-detectable forgery of the electronic signature. This threat is in general addressed by OT.Sig\_Secure (Cryptographic security of the electronic signature), OE.SCA\_Data\_Intend (SCA sends representation of data intended to be OE.CGA QCert (Generation of qualified certificates), OT.SCD SVD Corresp (Correspondence between and **SVD** OT.SVD Auth\_TOE (TOE ensures authenticity of the SVD), OE.SVD\_Auth\_CGA (CGA proves the authenticity of the SVD), OT.SCD\_Secrecy (Secrecy of the signature-creation data), OT.SCD\_Transfer (Secure transfer of SCD between OT.EMSEC Design (Provide SSCD), physical emanations security), OT.Tamper ID (Tamper detection), OT.Tamper Resistance (Tamper OT.Lifecycle\_Security (Lifecycle sistance) and security), OT.Sig\_Secure ensures by means of robust encryption techniques that the signed data and the electronic signature are securely linked together. OE.SCA Data Intend provides that the methods used by the SCA (and therefore by the verifier) for the generation of the DTBS-representation is appropriate for the cryptographic methods employed to generate the electronic signacombination OE.CGA QCert, OT.SCD SVD Corresp, ture. of OT.SVD Auth TOE, and OE.SVD Auth CGA provides the integrity and authenticity of the SVD that is used by the signature verification process. OT.SCD Transfer, OT.Sig Secure, OT.SCD\_Secrecy, OT.EMSEC Design, OT.Tamper ID, OT.Tamper Resistance, and OT.Lifecycle Security ensure the confidentiality of the SCD implemented in the signatory's SSCD and thus prevent forgery of the electronic signature by means of knowledge of the SCD.
- **T.Sig Repud** T.Sig Repud (Repudiation of electronic signatures) deals with the repudiation of signed data by the signatory, although the electronic signature is successfully verified with the SVD contained in his un-revoked certificate. This threat is in general addressed by OE.CGA\_QCert (Generation of qualified certificates), OT.SVD Auth TOE (TOE ensures authenticity of the SVD), OE.SVD Auth CGA (CGA proves the authenticity of SVD), the OT.SCD SVD Corresp (Correspondence between SVD SCD), and OT.SCD\_Unique (Uniqueness of the signature-creation data), OT.SCD\_Transfer (Secure transfer of SCD between SSCD), OT.SCD\_Secrecy (Secrecy of the signature-creation data), OT.EMSEC Design (Provide physical emanations security), OT.Tamper ID (Tamper detection), OT.Tamper Resistance (Tamper resistance), OT.Lifecycle\_Security (Lifecycle security), OT.Sigy\_SigF (Signature generation function for the legitimate signatory only), OT.Sig\_Secure (Cryptographic security of the electronic signature), OE.SCA\_Data\_Intend (SCA sends representation of data intended to be signed) and OT.DTBS Integrity TOE (Verification of the DTBS-representation integrity). OE.CGA QCert ensures qualified certificates which allow to identify the signatory and thus to extract OE.CGA\_QCert, of the signatory. OT.SVD\_Auth\_TOE OE.SVD\_Auth\_CGA ensure the integrity of the SVD. OE.CGA\_QCert and OT.SCD\_SVD\_Corresp ensure that the SVD in the certificate correspond to the SCD that is implemented by the SSCD of the signatory. OT.SCD Unique provides that the signatory's SCD can practically occur just once. OT.Sig\_Secure,



Ref.: 0000088819

Page: 43/105

OT.SCD\_Transfer, OT.SCD\_Secrecy, OT.Tamper\_ID, OT.Tamper\_Resistance, OT.EMSEC\_Design, and OT.Lifecycle\_Security ensure the confidentiality of the SCD implemented in the signatory's SSCD. OT.Sigy\_SigF provides that only the signatory may use the TOE for signature generation. OT.Sig\_Secure ensures by means of robust cryptographic techniques that valid electronic signatures may only be generated by employing the SCD corresponding to the SVD that is used for signature verification and only for the signed data. OE.SCA\_Data\_Intend and OT.DTBS\_Integrity\_TOE ensure that the TOE generates electronic signatures only for DTBS-representations which the signatory has decided to sign as DTBS.

- **T.SVD\_Forgery** T.SVD\_Forgery (Forgery of the signature-verification data) deals with the forgery of the SVD exported by the TOE to the CGA for the generation of the certificate. T.SVD\_Forgery is addressed by O.SVD\_Auth\_TOE which ensures that the TOE sends the SVD in a verifiable form to the CGA, as well as by OE.SVD\_Auth\_CGA which provides verification of SVD authenticity by the CGA.
- **T.DTBS\_Forgery** T.DTBS\_Forgery (Forgery of the DTBS-representation) addresses the threat arising from modifications of the DTBS-representation sent to the TOE for signing which then does not correspond to the DTBS-representation corresponding to the DTBS the signatory intends to sign. The TOE counters this threat by the means of O.DTBS\_Integrity\_TOE by verifying the integrity of the DTBS-representation. The TOE IT environment addresses T.DTBS\_Forgery by the means of OE.SCA\_Data\_Intend.
- **T.SigF\_Misuse** T.SigF Misuse (Misuse of the signature-creation function of the TOE) addresses the threat of misuse of the TOE signature-creation function to create SDO by others than the signatory to create SDO for data the signatory has not decided to sign, as required by the Directive [R18], Annex III, paragraph 1, literal (c). This threat is addressed by the O.Sigy\_SigF (Signature generation function for the legitimate signatory only), OE.SCA Data Intend (Data intended to be signed), O.DTBS\_Integrity\_TOE (Verification of the DTBS-representation integrity), and OE.HI VAD (Protection of the VAD) as follows: O.Sigy\_SigF ensures that the TOE provides the signature-generation function for the legitimate signatory only. OE.SCA Data Intend ensures that the SCA sends the DTBS-representation only for data the signatory intends to sign. The combination of O.DTBS\_Integrity\_TOE and OE.SCA\_Data\_Intend counters the misuse of the signature generation function by means of manipulation of the channel between the SCA and the TOE. If the SCA provides the human interface for the user authentication, OE.HI VAD provides confidentiality and integrity of the VAD as needed by the authentication method employed.
- **T.RND** OE.RND requires a random number generator from the IC that meets national standards and O.RND requires providing random numbers by an appropriate combination of hardware and software mechanisms that also meets national quality metrics. OE.Physical ensures the protection of IC security features, including random number generation. O.Monitoring ensures that the TOE shall react to any security alert made available by the IC, including those



that could have an impact on the quality of random numbers generated by the IC. The fulfillment of all these objectives allows to remove the threat.

Ref.: 0000088819

Page: 44/105

- **T.Behaviour** OE.Physical requires protection against physical attacks corrupting the execution of the Embedded Software code. O.Monitoring ensures that the TOE shall react to any security alert made available by the IC, including those that could indicate execution perturbation. O.Operate requires the correct execution of Embedded Software code and ensures that only correct commands shall be processed and that patches are applied, if any. O.Atomicity prevents reaching inconsistent states through the interruption of memory operations. The fulfillment of all these objectives allows to remove the threat.
- **T.Disclosure** OE.Physical requires preventing the leakage of Embedded Software code and data by the IC. It covers the hardware aspects of the threat. The objective O.Monitoring ensures that the TOE shall react to any security alert made available by the IC, including those that could indicate information leakage. O.Confidentiality requires the protection of confidential data (Embedded Software TSF or User data) from unauthorised disclosure by the TOE. O.Crypto requires cryptographic capacities from the TOE, which can be used to enforce data confidentiality. The fulfillment of all these objectives allows to remove the threat.
- **T.Life\_Cycle** OE.Physical and O.Life\_cycle require the control the IC and TOE life cycles, respectively, to prevent abuse of functionality by physical and logical means. The fulfillment of all these objectives allows to remove the threat.
- **T.Modification** OE.Physical requires ensuring the integrity of the Embedded Software code and data by the IC. It covers the hardware aspects of the threat. The objective O.Monitoring ensures that the TOE shall react to any security alert made available by the IC, including those that could indicate information modification. O.Integrity requires the protection of integer data (Embedded Software TSF or User data) from unauthorised modification by the TOE. O.Crypto requires cryptographic capacities from the TOE that can be used to enforce data integrity. The fulfillment of all these objectives allows to remove the threat.

### 6.3.2 Organisational Security Policies

- **OSP.CSP\_QCert** OSP.CSP\_QCert (CSP generates qualified certificates) establishes the qualified certificate for the signatory and provides that the SVD matches the SCD that is implemented in the SSCD under sole control of this signatory. OE.CSP\_QCert is addressed by the TOE by O.SCD\_SVD\_Corresp and OE.SCD\_SVD\_Corresp concerning the correspondence between the SVD and the SCD, in the TOE IT environment, by OE.CGA\_QCert for generation of qualified certificates by the CGA, respectively.
- **OSP.QSign** OSP.QSign (Qualified electronic signatures) provides that the TOE and the SCA may be employed to sign data with qualified electronic signa-



tures, as defined by the Directive [R18], article 5, paragraph 1. Directive [R18], recital (15) refers to SSCDs to ensure the functionality of advanced signatures. The requirement of qualified electronic signatures being based on qualified certificates is addressed by OE.CGA\_QCert. OE.SCA\_Data\_Intend provides that the SCA presents the DTBS to the signatory and sends the DTBS-representation to the TOE. O.Sig\_Secure and O.Sigy\_SigF address the generation of advanced signatures by the TOE.

Ref.: 0000088819

Page: 45/105

- **OSP.Sigy\_SSCD** OSP.Sigy\_SSCD (TOE as secure signature-creation device) establishes the TOE as secure signature-creation device of the signatory with practically unique SCD. This is addressed by O.Sigy\_SigF ensuring that the SCD is under sole control of the signatory and OE.SCD\_Unique (if SCD is imported) or O.SCD\_Unique (if SCD/SVD pair is generated) ensuring the cryptographic quality of the SCD/SVD pair for the qualified electronic signature., O.Init provides that generation of the SCD/SVD pair is restricted to authorised users.
- **OSP.Management\_of\_secrets** OE.Management\_of\_Secrets directly covers the organisational security policy.

### 6.3.3 Assumptions

- **A.CGA** A.CGA (Trustworthy certification-generation application) establishes the protection of the authenticity of the signatory's name and the SVD in the qualified certificate by the advanced signature of the CSP by means of the CGA. This is addressed by OE.CGA\_QCert (Generation of qualified certificates) which ensures the generation of qualified certificates and by OE.SVD\_Auth\_CGA (CGA proves the authenticity of the SVD) which ensures the verification of the integrity of the received SVD and the correspondence between the SVD and the SCD that is implemented by the SSCD of the signatory.
- **A.SCA** A.SCA (Trustworthy signature-creation application) establishes the trustworthiness of the SCA according to the generation of DTBS-representation. This is addressed by OE.SCA\_Data\_Intend (Data intended to be signed) which ensures that the SCA generates the DTBS-representation of the data that has been presented to the signatory as DTBS and which the signatory intends to sign in a form which is appropriate for being signed by the TOE.
- **A.SCD\_Generate** A.SCD\_Generate (Trustworthy SCD/SVD generation) establishes a trustworthy SCD/SVD pair. This requires that the SCD must be unique, objective met by OE.SCD\_Unique, that the SCD and the SVD must correspond, objective met by OE.SCD\_SVD\_Corresp. The secrecy of the SCD must be maintained while it is transferred to the TOE before being deleted, OE.SCD\_Transfer.
- **A.Protection\_after\_product\_delivery** OE.Protection\_After\_Product\_Delivery directly covers the assumption.

Ref.: 0000088819

Page: 46/105

6.3.4 Security Objectives for the TOE

**O.RND** T.RND requires providing random numbers by an appropriate combination of hardware and software mechanisms that also meets national quality metrics.

### 6.3.5 Security objectives for the Operational Environment

**OE.Physical** A.Protection\_after\_product\_delivery ensures the protection after the product delivery.

**OE.RND** T.RND represents the threat over OE.RND that could happen to the product. OSP.Management\_of\_secrets and A.Protection\_after\_product\_delivery provide security concerning the product.

### 6.3.6 SPD and Security Objectives

Threats	Security Objectives	Rationale
T.Hack Phys	O.EMSEC Design, O.SCD Secrecy, O.Tamper ID, O.Tamper Resistance	Section 6.3.1
T.SCD Divulg	O.SCD Transfer, O.SCD Secrecy, OE.SCD Transfer	Section 6.3.1
T.SCD Derive	O.Sig Secure, O.SCD Unique, OE.SCD Unique	Section 6.3.1
T.Sig Forgery	O.EMSEC Design, O.Life-cycle Security, O.SCD Secrecy, O.SCD SVD Corresp, O.SVD Auth TOE, O.Tamper ID, O.Tamper Resistance, O.SCD Transfer, O.Sig Secure, OE.SCD SVD Corresp, OE.SCD Transfer, OE.CGA QCert, OE.SVD Auth CGA, OE.SCA Data Intend	Section 6.3.1
T.Sig Repud	O.EMSEC Design, O.Life-cycle Security, O.SCD Secrecy, O.SCD SVD Corresp, O.SVD Auth TOE, O.Tamper ID, O.Tamper Resistance, O.SCD Transfer, O.SCD Unique, O.DTBS Integrity TOE, O.Sigy SigF, O.Sig Secure, OE.SCD SVD Corresp, OE.SCD Transfer, OE.SCD Unique, OE.CGA QCert, OE.SVD Auth CGA, OE.SCA Data Intend	Section 6.3.1
T.SVD Forgery	O.SVD Auth TOE, OE.SVD Auth CGA	Section 6.3.1
T.DTBS Forgery	O.DTBS Integrity TOE, OE.SCA Data Intend	Section 6.3.1
T.SigF Misuse	O.DTBS Integrity TOE, O.Sigy SigF, OE.HI VAD, OE.SCA Data Intend	Section 6.3.1
T.RND	O.RND, OE.RND, O.Monitoring	Section 6.3.1

Threats	Security Objectives	Rationale
T.Behaviour	O.Atomicity, O.Operate, O.Monitoring, OE.Physical	Section 6.3.1
T.Disclosure	O.Confidentiality, O.Crypto, O.Monitoring, OE.Physical	Section 6.3.1
T.Life Cycle	O.Life cycle, OE.Physical	Section 6.3.1
T.Modification	O.Crypto, O.Integrity, O.Monitoring, OE.Physical	Section 6.3.1

Ref.: 0000088819 Page: 47/105

**Table 5 Threats and Security Objectives - Coverage** 



O.Life cycle

# SAFRAN SECURITY TARGET LITE for ADELE Application

SAFRAN Morpho	SECURITY TARGET LITE for ADELE Application	Ref.: 0000088819 Page: 48/105
Security Objectives	Threats	Rationale
O.EMSEC Design	T.Hack T.Sig F T.Sig R	Phys, forgery,
O.Life-cycle Security	T.Sig F T.Sig R	
O.SVD Auth TOE	T.Sig F T.Sig R T.SVD	
O.SCD Secrecy	T.Hack T.SCD T.Sig F T.Sig R	Divulg, orgery,
O.SCD SVD Corresp	T.Sig F T.Sig R	
O.SCD Transfer	T.SCD T.Sig F T.Sig R	orgery,
O.DTBS Integrity TO		Forgery,
O.Sigy SigF	T.Sig_R T.SigF	
O.Sig Secure	T.SCD T.Sig F T.Sig R	orgery,
O.Tamper ID	T.Hack T.Sig F T.Sig R	orgery,
O.Tamper Resistance	T.Hack T.Sig F T.Sig R	orgery,
O.Init		
O.SCD Unique	T.SCD T.Sig R	·
O.Atomicity	T.Behav	viour
O.Confidentiality	T.Disclo	<u>osure</u>
O.Crypto	T.Disclo T.Modif	
O.Integrity	T.Modif	<u>ication</u>

T.Life Cycle

Ref.: 0000088819

Page: 49/105

Security Objectives	Threats	Rationale
O.Monitoring	T.Behaviour, T.Disclosure, T.Modification, T.RND	
O.Operate	T.Behaviour	
<u>O.RND</u>	T.RND	Section 6.3.4
OE.SCD SVD Corresp	T.Sig Forgery, T.Sig Repud	
OE.SCD Transfer	T.SCD Divulg, T.Sig Forgery, T.Sig Repud	
OE.SCD Unique	T.SCD Derive, T.Sig Repud	
OE.CGA QCert	T.Sig Forgery, T.Sig Repud	
OE.SVD Auth CGA	T.Sig Forgery, T.Sig Repud, T.SVD Forgery	
OE.HI VAD	T.SigF Misuse	
OE.SCA Data Intend	T.Sig Forgery, T.Sig Repud, T.DTBS Forgery, T.SigF Misuse	
OE.Physical	T.Behaviour, T.Disclosure, T.Life Cycle, T.Modification	Section 6.3.5
<u>OE.RND</u>	T.RND	Section 6.3.5
OE.Management of Secrets		
OE.Protection After Product Delivery		

**Table 6 Security Objectives and Threats - Coverage** 

Organisational Security Policies	Security Objectives	Rationale
OSP.CSP QCert	OE.SCD SVD Corresp, O.SCD SVD Corresp, OE.CGA QCert	Section 6.3.2
OSP.QSign	O.Sigy SigF, O.Sig Secure, OE.CGA QCert, OE.SCA Data Intend	Section 6.3.2
OSP.Sigy SSCD	O.Sigy SigF, O.Init, O.SCD Unique, OE.SCD Unique	Section 6.3.2
OSP.Management of secrets	OE.Management of Secrets	Section 6.3.2

Ref.: 0000088819 Page: 50/105

**Table 7 OSPs and Security Objectives - Coverage** 



OE.SCA Data Intend

OE.Management of Secrets

OE.Protection After Product Delivery

OE.Physical

OE.RND

# SAFRAN SECURITY TARGET LITE

Ref.: 0000088819

Morpho	for ADELE App		Page: 51/1
Morpho			
Security Objective	/es	Organisa	tional Security Policies
O.EMSEC Design	<u>1</u>		
O.Life-cycle Sec	<u>urity</u>		
O.SVD Auth TO	<u>E</u>		
O.SCD Secrecy			
O.SCD SVD Cor	resp	OSP.CSP	<u>QCert</u>
O.SCD Transfer			
O.DTBS Integrit	y TOE		
O.Sigy SigF		OSP.QSig	n, <u>OSP.Sigy SSCD</u>
O.Sig Secure		OSP.QSig	<u>n</u>
O.Tamper ID			
O.Tamper Resis	<u>tance</u>		
O.Init		OSP.Sigy	SSCD
O.SCD Unique		OSP.Sigy	SSCD
O.Atomicity			
O.Confidentiality			
O.Crypto			
O.Integrity			
O.Life cycle			
O.Monitoring			
O.Operate			
O.RND			
OE.SCD SVD Co	orresp	OSP.CSP	<u>QCert</u>
OE.SCD Transfe	<u>r</u>		
OE.SCD Unique		OSP.Sigy	SSCD
OE.CGA QCert		OSP.CSP	QCert, OSP.QSign
OE.SVD Auth C	<u>GA</u>		
OE.HI VAD			

OSP.QSign

OSP.Management of secrets

### **Table 8 Security Objectives and OSPs - Coverage**

Ref.: 0000088819

Page: 52/105

Assumptions	Security objectives for the Operational Environment	Rationale
A.CGA	OE.CGA QCert, OE.SVD Auth CGA	<u>Section</u> <u>6.3.3</u>
A.SCA	OE.SCA Data Intend	<u>Section</u> <u>6.3.3</u>
A.SCD Generate	OE.SCD SVD Corresp, OE.SCD Transfer, OE.SCD Unique	Section 6.3.3
A.Protection after product delivery	OE.Protection After Product Delivery, OE.Physical	<u>Section</u> <u>6.3.3</u>

Table 9 Assumptions and Security Objectives for the Operational Environment - Coverage

Security objectives for the Operational Environment	Assumptions	Rationale
OE.SCD SVD Corresp	A.SCD Generate	
OE.SCD Transfer	A.SCD Generate	
OE.SCD Unique	A.SCD Generate	
OE.CGA QCert	A.CGA	
OE.SVD Auth CGA	A.CGA	
OE.HI VAD		
OE.SCA Data Intend	A.SCA	
OE.Physical	A.Protection after product delivery	<u>Section</u> 6.3.5
OE.RND		
OE.Management of Secrets		
OE.Protection After Product Delivery	A.Protection after product delivery	

Table 10 Security Objectives for the Operational Environment and Assumptions - Coverage



Ref.: 0000088819 Page: 53/105

### 7 Extended requirements

### 7.1 Extended families

### 7.1.1 Extended family FPT\_EMS - TOE Emanation

### 7.1.1.1 Description

The additional family FPT\_EMSEC (TOE Emanation) of the Class FPT (Protection of the TSF) is defined here to describe the IT security functional requirements of the TOE. The TOE shall prevent attacks against the SCD and other secret data where the attack is based on external observable physical phenomena of the TOE. Examples of such attacks are evaluation of TOE?s electromagnetic radiation, simple power analysis (SPA), differential power analysis (DPA), timing attacks, etc. This family describes the functional requirements for the limitation of intelligible emanations.

### 7.1.1.2 Extended components

### **Extended component FPT\_EMS.1**

Description

Family behaviour:

This family defines requirements to mitigate intelligible emanations.

Component levelling:

FPT\_EMSEC.1 TOE Emanation has two constituents:

FPT\_EMSEC.1.1 Limit of Emissions requires to not emit intelligible emissions enabling access to TSF data or user data.

FPT\_EMSEC.1.2 Interface Emanation requires not emit interface emanation enabling access to TSF data or user data.

Management: FPT\_EMSEC.1

There are no management activities foreseen.

Audit: FPT\_EMSEC.1

There are no actions identified that should be auditable if FAU\_GEN Security audit data generation is included in the PP/ST.

Hierarchical component:

No other component

Ref.: 0000088819 Page: 54/105

Definition

### **FPT\_EMS.1 TOE Emanation**

- **FPT\_EMS.1.1** The TOE shall not emit [assignment: types of emissions] in excess of [assignment: specified limits] enabling access to [assignment: list of types of TSF data] and [assignment: list of types of user data].
- **FPT\_EMS.1.2** The TSF shall ensure [assignment: type of users] are unable to use the following interface [assignment: type of connection] to gain access to [assignment: list of types of TSF data] and [assignment: list of types of user data].

Dependencies: No dependencies.

Ref.: 0000088819

Page: 55/105



**8 Security Functional Requirements** 

### 8.1 Security Functional Requirements

This part presents the SFR that come from the PP SSCD Type 2 and Type 3. The Type 3 part detailled specifically the SFR when they are not present in the PP SSCD Type 2. Whether, the common SFR are mentionned in Type 2 part and editorially refined to be compliant with the two PPs.

Some of the SFR listed below are shared between PP SSCD Type 2 and PP SSCD Type 3:

The SFR that are strictly similar, have been written in the part PP SSCD Type 2 and mentionned in part Type 3.

The SFR that are different have been modified or editionally refined in the PP SSCD Type 2 and mentionned in part Type 3.

For convenience of the reader, the following list presents the SFR in the second case that have been modified or editorially refined:

FSC\_CKM.4 - Cryptographic Key Destruction

FIA\_UAU.1 - Timing of authentication

FIA\_UID.1 - Timing of identification

FMT\_MSA.1/Administrator - Management of security attributes

FTP ITC.1/SVD Transfer - Inter-TSF trusted channel

#### **8.1.1 TOE Security Functional Requirements**

### **8.1.1.1** FCS: Cryptographic support

### FCS\_CKM.4 Cryptographic key destruction

**FCS\_CKM.4.1** The TSF shall destroy cryptographic keys in accordance with a specified cryptographic key destruction method **Key overwriting, using random, of the EEPROM that stores the keys** that meets the following: **None**.

#### Refinement:

SCD are destruct on demand of the signatory or administrator. The destruction of the existant SCD is mandatory before the re-generation by the TOE of the pair SCD/SVD or the reloading of the SCD in the TOE. Concerning the ADELE application, the signatory or administrator are able to destruct on demand the secrets.

#### Application note:

The cryptographic key SCD will be destroyed on demand of the Signatory or Administrator. The destruction of the SCD is mandatory before the SCD is re-

Ref.: 0000088819 Page: 56/105

imported or re-generated into the TOE. The destruction of the SCD is mandatory before the SCD/SVD pair is re-generated by the TOE.

### FCS\_COP.1 Cryptographic operation

**FCS\_COP.1.1** The TSF shall perform [cryptographic operations] in accordance with a specified cryptographic algorithm [cryptographic algorithm] and cryptographic key sizes [key sizes] that meet the following: [standards].

### Refinement:

The assignment of the cryptographic operation are described in the table below:



Ref.: 0000088819

Page: 57/105

Cryptographic operation	Algorithms	Key size	Norms
Cryptogram for authentica- tion	MAC Retail	112	ISO 9797-1
MAC calculation	MAC Retail	112	ISO 9797-1
Ciphering/deciphering	TDES	112	ISO 10116/X.9.52-1998
Card authentication cryptogram calculation	RSA	1024- 2048	ISO 9796-2
SSL authentication crypto- gram calculation	RSA	1024- 2048	Signature PKCS#1 v2.1- padding v1.5
Asymetric deciphering	RSA	1024- 2048	Ciphering PKCS#1 v2.1- padding v1.5
SCD/SVD correspondance verification	RSA key	1024- 2048	Signature PKCS#1 v2.1- padding v1.5
Electronic signature creation	RSA	1024- 2048	Signature PKCS#1 v2.1- padding v1.5
HASH calculation	DTBS-Hash	N/A	SHA-1 and SHA-2
DH key exchange	DH	1024- 2048	SHA-1 and SHA-2
Ciphering/deciphering	TDEA	112- 168	FIPS PUB 46-3
Ciphering/deciphering	TDES in ECB, CBC or CBC- MAC mode	112- 168	ANSI X9.52-1998(ECB and CBC modes), FIPSS PUB 81, ISO 9797-1 (ECB-MAC mode)
Cryptographic checksum creation	RSA/RSA-CRT	Aucune	FIPS 180-1
Ciphering/deciphering	RSA/RSA-CRT	1024- 2048	Schneier p. 468 or Meenezes, Van Oorshot et Vanstone section 8.2

### 8.1.1.2 FDP: User data protection

The security attributes for the user, TOE components and related status are described below.

During Initialization attribute group:

The subject User has the role SCD-SVD management. He is an administrator but not a signatory.

The subject SCD has the role secure SCD import allowed. He is a signatory but not an administrator.

During signature-creation attribute group.



Ref.: 0000088819 Page: 58/105

The subject SCD has the role SCD operational. He is a signatory but not an administrator.

The subject DTBS has the role sent by an authorized SCA. He is a signatory but not an administrator.

The following table represents the security attribute for the user, TOE components and related status.

#### General attribute:

Туре	Attribute	Status
User	Role	Administrator, Signatory

### Initialization attribute group:

Туре	Attribute	Status
User	SCD / SVD management	authorised, not authorised
SCD	secure SCD import allowed	not authorised, authorised

### Signature-creation attribute group:

Туре	Attribute	Status
SCD	SCD operational	not authorised, authorised
DTBS	sent by an authorised SCA	not authorised, authorised

### FDP\_ACC.1/SVD Transfer Subset access control

FDP\_ACC.1.1/SVD Transfer The TSF shall enforce the SVD Transfer SFP on import and on export of SVD by User (PP SSCD Type 2) or on export of SVD by User (PP SSCD Type 3).

Application note:

FDP\_ACC.1/SVD Transfer will be required only, if the TOE is to import the SVD from a SSCD Type1 so it will be exported to the CGA for certification.

### FDP\_ACC.1/SCD Import SFP Subset access control

FDP\_ACC.1.1/SCD Import SFP The TSF shall enforce the SCD Import SFP on SCD import by User.

Ref.: 0000088819 Page: 59/105

### FDP\_ACC.1/Initialization SFP Subset access control

**FDP\_ACC.1.1/Initialization SFP** The TSF shall enforce the **Initialization SFP** on **generation of SCD/SVD pair by User**.

### FDP\_ACC.1/Personalization SFP Subset access control

**FDP\_ACC.1.1/Personalization SFP** The TSF shall enforce the **Personalization SFP** on the RAD creation by Administrator.

### FDP\_ACC.1/Signature-Creation SFP Subset access control

**FDP\_ACC.1.1/Signature-Creation SFP** The TSF shall enforce the **Signature-creation SFP** on

DTBS-representation sending by SCA,

**DTBS-representation signing by Signatory.** 

#### FDP ACF.1/Initialization SFP Security attribute based access control

- **FDP\_ACF.1.1/Initialization SFP** The TSF shall enforce the **Initialization SFP** to objects based on the following: **General attribute and Initialization attribute**.
- FDP\_ACF.1.2/Initialization SFP The TSF shall enforce the following rules to determine if an operation among controlled subjects and controlled objects is allowed: The user with the security attribute "role" set to "Administrator" or set to "Signatory" and with the security attribute "SCD / SVD management" set to "authorised" is allowed to generate SCD/SVD pair.
- **FDP\_ACF.1.3/Initialization SFP** The TSF shall explicitly authorise access of subjects to objects based on the following additional rules: **None**.
- FDP\_ACF.1.4/Initialization SFP The TSF shall explicitly deny access of subjects to objects based on the following additional rules: The user with the security attribute "role" set to "Administrator" or set to "Signatory" and with the security attribute "SCD / SVD management" set to "not authorised" is not allowed to generate SCD/SVD pair.

Ref.: 0000088819

Page: 60/105

FDP\_ACF.1/SVD Transfer Security attribute based access control

**FDP\_ACF.1.1/SVD Transfer** The TSF shall enforce the **SVD Transfer SFP** to objects based on the following: **General attribute**.

- **FDP\_ACF.1.2/SVD Transfer** The TSF shall enforce the following rules to determine if an operation among controlled subjects and controlled objects is allowed: **The user with the security attribute "role" set to "Administrator" or to "Signatory" is allowed to export SVD.**
- **FDP\_ACF.1.3/SVD Transfer** The TSF shall explicitly authorise access of subjects to objects based on the following additional rules: **None**.
- **FDP\_ACF.1.4/SVD Transfer** The TSF shall explicitly deny access of subjects to objects based on the following additional rules: **None**.

Application note:

FDP\_ACF.1/SVD Transfer will be required only, if the TOE holds the SVD and the SVD is exported to the CGA for certification.

### FDP\_ACF.1/SCD Import SFP Security attribute based access control

- **FDP\_ACF.1.1/SCD Import SFP** The TSF shall enforce the **SCD Import SFP** to objects based on the following: **General attribute and Initialization attribute group**.
- FDP\_ACF.1.2/SCD Import SFP The TSF shall enforce the following rules to determine if an operation among controlled subjects and controlled objects is allowed: The user with the security attribute "role" set to "Administrator" or to "Signatory" and with the security attribute "SCD / SVD management" set to "authorised" is allowed to import SCD if the security attribute "secure SCD import allowed" is set to "yes".
- **FDP\_ACF.1.3/SCD Import SFP** The TSF shall explicitly authorise access of subjects to objects based on the following additional rules: **None**.
- **FDP\_ACF.1.4/SCD Import SFP** The TSF shall explicitly deny access of subjects to objects based on the following additional rules:
  - The user with the security attribute "role" set to "Administrator" or to "Signatory" and with the security attribute "SCD / SVD management" set to "not authorised" is not allowed to import SCD if the security attribute "secure SCD import allowed" is set to "ves".
  - The user with the security attribute "role" set to "Administrator" or to "Signatory" and with the security attribute "SCD / SVD

management" set to "authorised" is not allowed to import SCD if the security attribute "secure SCD import allowed" is set to "no".

Ref.: 0000088819

Page: 61/105

### FDP\_ACF.1/Personalization SFP Security attribute based access control

- **FDP\_ACF.1.1/Personalization SFP** The TSF shall enforce the **Personalization SFP** to objects based on the following: **General attribute**.
- **FDP\_ACF.1.2/Personalization SFP** The TSF shall enforce the following rules to determine if an operation among controlled subjects and controlled objects is allowed: **User with the security attribute "role" set to "Administrator"** is allowed to create the RAD.
- **FDP\_ACF.1.3/Personalization SFP** The TSF shall explicitly authorise access of subjects to objects based on the following additional rules: **None**.
- **FDP\_ACF.1.4/Personalization SFP** The TSF shall explicitly deny access of subjects to objects based on the following additional rules: **None**.

### FDP\_ACF.1/Signature-Creation SFP Security attribute based access control

- **FDP\_ACF.1.1/Signature-Creation SFP** The TSF shall enforce the **Signature-creation SFP** to objects based on the following: **General attribute and Signature-creation attribute group**.
- FDP\_ACF.1.2/Signature-Creation SFP The TSF shall enforce the following rules to determine if an operation among controlled subjects and controlled objects is allowed: User with the security attribute "role" set to "Signatory" is allowed to create electronic signatures for DTBS sent by an authorised SCA with SCD by the Signatory which security attribute "SCD operational" is set to "yes".
- **FDP\_ACF.1.3/Signature-Creation SFP** The TSF shall explicitly authorise access of subjects to objects based on the following additional rules: **None**.
- **FDP\_ACF.1.4/Signature-Creation SFP** The TSF shall explicitly deny access of subjects to objects based on the following additional rules:
  - User with the security attribute "role" set to "Signatory" is not allowed to create electronic signatures for DTBS which is not sent by an authorised SCA with SCD by the Signatory which security attribute "SCD operational" is set to "yes".

Ref.: 0000088819 Page: 62/105

User with the security attribute "role" set to "Signatory" is not allowed to create electronic signatures for DTBS sent by an authorised SCA with SCD by the Signatory which security attribute "SCD operational" is set to "no".

### FDP\_ETC.1/SVD Transfer Export of user data without security attributes

- **FDP\_ETC.1.1/SVD Transfer** The TSF shall enforce the **SVD transfer SFP** when exporting user data, controlled under the SFP(s), outside of the TOE.
- **FDP\_ETC.1.2/SVD Transfer** The TSF shall export the user data without the user data's associated security attributes

#### Application note:

FDP\_ETC.1/SVD Transfer will be required only, if the TOE holds the SVD and the SVD is exported to the CGA for certification.

### FDP\_ITC.1/SCD Import of user data without security attributes

- **FDP\_ITC.1.1/SCD** The TSF shall enforce the **SCD Import SFP** when importing user data, controlled under the SFP, from outside of the TOE.
- **FDP\_ITC.1.2/SCD** The TSF shall ignore any security attributes associated with the user data when imported from outside the TOE.
- **FDP\_ITC.1.3/SCD** The TSF shall enforce the following rules when importing user data controlled under the SFP from outside the TOE: **SCD** shall be sent by an authorised SSCD.

### Application note:

A SSCD of Type 1 is authorised to send SCD to a SSCD of Type 2, if it is designated to generate the SCD for this SSCD of Type 2 and to export the SCD for import into this SSCD of Type 2. Authorised SSCD of Type 1 are able to establish a trusted channel to the SSCD of Type 2 for SCD transfer as required by FTP\_ITC.1.3/SCD export.

Ref.: 0000088819

Page: 63/105

### FDP\_ITC.1/DTBS Import of user data without security attributes

- **FDP\_ITC.1.1/DTBS** The TSF shall enforce the **Signature-creation SFP** when importing user data, controlled under the SFP, from outside of the TOE.
- **FDP\_ITC.1.2/DTBS** The TSF shall ignore any security attributes associated with the user data when imported from outside the TOE.
- **FDP\_ITC.1.3/DTBS** The TSF shall enforce the following rules when importing user data controlled under the SFP from outside the TOE: **DTBS-representation shall be sent by an authorised SCA**.

### Application note:

A SCA is authorised to send the DTBS-representation if it is actually used by the Signatory to create an electronic signature and able to establish a trusted channel to the SSCD as required by FTP ITC.1.3/SCA DTBS.

### FDP\_RIP.1 Subset residual information protection

**FDP\_RIP.1.1** The TSF shall ensure that any previous information content of a resource is made unavailable upon the **deallocation of the resource from** the following objects: **SCD**, **VAD**, **RAD**.

#### FDP\_SDI.2/Persistent Stored data integrity monitoring and action

- **FDP\_SDI.2.1/Persistent** The TSF shall monitor user data stored in containers controlled by the TSF for **integrity error** on all objects, based on the following attributes: **integrity checked persistent stored data**.
- FDP\_SDI.2.2/Persistent Upon detection of a data integrity error, the TSF shall Prohibit the use of the altered data Inform the Signatory about integrity error.

### FDP\_SDI.2/DTBS Stored data integrity monitoring and action

- **FDP\_SDI.2.1/DTBS** The TSF shall monitor user data stored in containers controlled by the TSF for **integrity error** on all objects, based on the following attributes: **integrity checked stored data**.
- FDP\_SDI.2.2/DTBS Upon detection of a data integrity error, the TSF shall Prohibit the use of the altered data

Ref.: 0000088819 Page: 64/105

Inform the Signatory about integrity error.

### FDP\_UCT.1/Receiver Basic data exchange confidentiality

**FDP\_UCT.1.1/Receiver** The TSF shall enforce the **SCD import SFP** to **receive** user data in a manner protected from unauthorised disclosure.

### FDP\_UIT.1/SVD Transfer Data exchange integrity

- **FDP\_UIT.1.1/SVD Transfer** The TSF shall enforce the **SVD Transfer SFP** to **transmit** user data in a manner protected from **modification and insertion** errors.
- **FDP\_UIT.1.2/SVD Transfer** The TSF shall be able to determine on receipt of user data, whether **modification and insertion** has occurred.

### FDP\_UIT.1/TOE DTBS Data exchange integrity

- **FDP\_UIT.1.1/TOE DTBS** The TSF shall enforce the **Signature-creation SFP** to **receive** user data in a manner protected from **modification**, **deletion and insertion** errors.
- **FDP\_UIT.1.2/TOE DTBS** The TSF shall be able to determine on receipt of user data, whether **modification**, **deletion and insertion** has occurred.

#### 8.1.1.3 FIA: Identification and authentication

### FIA\_AFL.1 Authentication failure handling

- **FIA\_AFL.1.1** The TSF shall detect when
  - 3 successive attempts to authenticate the Bearer
  - **5** succesive attempts to authenticate the Sender
  - 5 succesive attempts to authenticate the Signatory

unsuccessful authentication attempts occur related to **consecutive failed authentication attempts**.

**FIA\_AFL.1.2** When the defined number of unsuccessful authentication attempts has been **met and surpassed**, the TSF shall

**Block the PIN** 

**Block the PUK** 

When the RAD is blocked, any new authentication attempt fails.

Ref.: 0000088819

Page: 65/105

#### FIA\_ATD.1 User attribute definition

**FIA\_ATD.1.1** The TSF shall maintain the following list of security attributes belonging to individual users: **RAD**.

### FIA\_UAU.1 Timing of authentication

#### **FIA\_UAU.1.1** The TSF shall allow

Identification of the user by means of TSF required by FIA\_UID.1.

Establishing a trusted channel between the TOE and a SSCD of Type 1 by means of TSF required by FTP\_ITC.1/SCD import. (not applicable for SSCD Type 3)

Establishing a trusted path between local user and the TOE by means of TSF required by FTP\_TRP.1/TOE.

Establishing a trusted channel between the SCA and the TOE by means of TSF required by FTP\_ITC.1/DTBS import

on behalf of the user to be performed before the user is authenticated.

**FIA\_UAU.1.2** The TSF shall require each user to be successfully authenticated before allowing any other TSF-mediated actions on behalf of that user.

#### Application note:

"Local user" mentioned in component FIA\_UAU.1.1 is the user using the trusted path provided between the SGA in the TOE environment and the TOE as indicated by FTP\_TRP.1/SCA and FTP\_TRP.1/TOE.

#### FIA\_UID.1 Timing of identification

#### **FIA UID.1.1** The TSF shall allow

Establishing a trusted channel between the TOE and a SSCD of Type 1 by means of TSF required by FTP\_ITC.1/SCD import.

Establishing a trusted path between local user and the TOE by means of TSF required by FTP\_TRP.1/TOE. (not applicable for SSCD Type 3)

Establishing a trusted channel between the SCA and the TOE by means of TSF required by FTP\_ITC.1/DTBS import

on behalf of the user to be performed before the user is identified.

Ref.: 0000088819 Page: 66/105

**FIA\_UID.1.2** The TSF shall require each user to be successfully identified before allowing any other TSF-mediated actions on behalf of that user.

### 8.1.1.4 FMT: Security management

### FMT\_MOF.1 Management of security functions behaviour

**FMT\_MOF.1.1** The TSF shall restrict the ability to **enable** the functions **signature-creation function** to **Signatory**.

### FMT\_MSA.1/Administrator Management of security attributes

FMT\_MSA.1.1/Administrator The TSF shall enforce the SCD Import SFP (SSCD Type 2) and the Initialization SFP (SSCD Type 3) to restrict the ability to modify the security attributes SCD / SVD management and secure SCD import allowed to Administrator.

### FMT\_MSA.1/Signatory Management of security attributes

**FMT\_MSA.1.1/Signatory** The TSF shall enforce the **Signature-creation SFP** to restrict the ability to **modify** the security attributes **SCD operational** to **Signatory**.

### **FMT\_MSA.2** Secure security attributes

**FMT\_MSA.2.1** The TSF shall ensure that only secure values are accepted for **security attributes**.

#### **FMT MSA.3 Static attribute initialisation**

**FMT\_MSA.3.1** The TSF shall enforce the **SCD Import SFP**, **Initialization SFP** and **Signature-creation SFP** to provide **restrictive** default values for security attributes that are used to enforce the SFP.

#### Refinement:

The security attribute of the SCD "SCD operational" is set to "no" after import of the SCD. The security attribute of the SCD "SCD operational" is set to "no" after generation of the SCD.

Ref.: 0000088819 Page: 67/105

**FMT\_MSA.3.2** The TSF shall allow the **Administrator** to specify alternative initial values to override the default values when an object or information is created.

### FMT\_MTD.1 Management of TSF data

**FMT\_MTD.1.1** The TSF shall restrict the ability to **modify** the **RAD** to **Signatory**.

### FMT\_SMR.1 Security roles

- **FMT\_SMR.1.1** The TSF shall maintain the roles **Administrator and Signatory**.
- **FMT SMR.1.2** The TSF shall be able to associate users with roles.
- 8.1.1.5 FPT: Protection of the TSF

### **FPT\_EMS.1 TOE Emanation**

- **FPT\_EMS.1.1** The TOE shall not emit **side channel** in excess of **state of the art** enabling access to **RAD** and **SCD**.
- **FPT\_EMS.1.2** The TSF shall ensure **any user** are unable to use the following interface **external interface** to gain access to **RAD** and **SCD**.

Application note:

The TOE shall prevent attacks against the SCD and other secret data where the attack is based on external observable physical phenomena of the TOE. Such attacks may be observable at the interfaces of the TOE or may origin from internal operation of the TOE or may origin by an attacker that varies the physical environment under which the TOE operates. The set of measurable physical phenomena is influenced by the technology employed to implement the TOE. Examples of measurable phenomena are variations in the power consumption, the timing of transitions of internal states, electromagnetic radiation due to internal operation, radio emission. Due to the heterogeneous nature of the technologies that may cause such emanations, evaluation against state-of-the-art attacks applicable to the technologies employed by the TOE is assumed. Examples of such attacks are, but are not limited to, evaluation of TOE's electromagnetic radiation, simple power analysis (SPA), differential power analysis (DPA), timing attacks, etc.

Ref.: 0000088819 Page: 68/105

### FPT\_FLS.1 Failure with preservation of secure state

**FPT\_FLS.1.1** The TSF shall preserve a secure state when the following types of failures occur:

Exposure to out-of-range operating conditions where therefore a malfunction could occur,

Failure detected by TSF according to FPT\_TST.1.

### FPT\_PHP.1 Passive detection of physical attack

- **FPT\_PHP.1.1** The TSF shall provide unambiguous detection of physical tampering that might compromise the TSF.
- **FPT\_PHP.1.2** The TSF shall provide the capability to determine whether physical tampering with the TSF's devices or TSF's elements has occurred.

#### FPT\_PHP.3 Resistance to physical attack

**FPT\_PHP.3.1** The TSF shall resist **physical manipulation and physical probing** to the **TSF** by responding automatically such that the SFRs are always enforced.

#### Application note:

The TOE will implement appropriate measures to continuously counter physical manipulation and physical probing. Due to the nature of these attacks (especially manipulation) the TOE can by no means detect attacks on all of its elements. Therefore, permanent protection against these attacks is required ensuring that the TSP could not be violated at any time. Hence, "automatic response" means here

Assuming that there might be an attack at any time and Countermeasures are provided at any time.

Ref.: 0000088819 Page: 69/105

### FPT\_TST.1 TSF testing

- **FPT\_TST.1.1** The TSF shall run a suite of self tests **during initial start-up** to demonstrate the correct operation of **the TSF**.
- **FPT\_TST.1.2** The TSF shall provide authorised users with the capability to verify the integrity of **TSF data**.
- **FPT\_TST.1.3** The TSF shall provide authorised users with the capability to verify the integrity of **stored TSF executable code**.

### 8.1.1.6 FTP: Trusted path/channels

### FTP\_ITC.1/SCD Import Inter-TSF trusted channel

- **FTP\_ITC.1.1/SCD Import** The TSF shall provide a communication channel between itself and another trusted IT product that is logically distinct from other communication channels and provides assured identification of its end points and protection of the channel data from modification or disclosure.
- FTP\_ITC.1.2/SCD Import [Editorially Refined] The TSF shall permit another trusted IT product to initiate communication via the trusted channel.
- **FTP\_ITC.1.3/SCD Import** The TSF shall initiate communication via the trusted channel for **SCD import**.

### FTP\_ITC.1/SVD Transfer Inter-TSF trusted channel

- **FTP\_ITC.1.1/SVD Transfer [Editorially Refined]** The TSF shall provide a communication channel between itself and another trusted IT product (SSCD Type 2) CGA (SSCD Type 3) that is logically distinct from other communication channels and provides assured identification of its end points and protection of the channel data from modification or disclosure.
- **FTP\_ITC.1.2/SVD Transfer [Editorially Refined]** The TSF shall permit **the remote trusted IT product** to initiate communication via the trusted channel.
- FTP\_ITC.1.3/SVD Transfer The TSF shall initiate communication via the trusted channel for transfer of SVD (SSCD Type 2) or export SVD (SSCD Type 3).

Ref.: 0000088819 Page: 70/105

### FTP\_ITC.1/DTBS Import Inter-TSF trusted channel

- **FTP\_ITC.1.1/DTBS Import** The TSF shall provide a communication channel between itself and another trusted IT product that is logically distinct from other communication channels and provides assured identification of its end points and protection of the channel data from modification or disclosure.
- **FTP\_ITC.1.2/DTBS Import [Editorially Refined]** The TSF shall permit **SCA** to initiate communication via the trusted channel.
- **FTP\_ITC.1.3/DTBS Import** The TSF shall initiate communication via the trusted channel for **signing DTBS-representation**.

### FTP\_TRP.1/TOE Trusted path

- **FTP\_TRP.1.1/TOE** The TSF shall provide a communication path between itself and **local** users that is logically distinct from other communication paths and provides assured identification of its end points and protection of the communicated data from **modification and disclosure**.
- **FTP\_TRP.1.2/TOE** The TSF shall permit **local users** to initiate communication via the trusted path.
- FTP\_TRP.1.3/TOE The TSF shall require the use of the trusted path for initial user authentication.

### 8.1.2 Security Requirements for the IT environment

### 8.1.2.1 Signature key generation (SSCD Type 1)

FCS\_COP.1/CORRESP is also contained in this category. The same description is done, so Morpho let the SFR in the first mentioned part.

### FCS\_CKM.1 Cryptographic key generation

**FCS\_CKM.1.1** The TSF shall generate cryptographic keys in accordance with a specified cryptographic key generation algorithm **RSA key generation** and specified cryptographic key sizes **from 1024 to 2048 bits** that meet the following: **[R6]**.

Ref.: 0000088819 Page: 71/105

### FCS\_CKM.4/Type 1 Cryptographic key destruction

**FCS\_CKM.4.1/Type 1** The TSF shall destroy cryptographic keys in accordance with a specified cryptographic key destruction method **Key overwriting** that meets the following: **None**.

### FCS\_COP.1/CORRESP Cryptographic operation

FCS\_COP.1.1/CORRESP The TSF shall perform SCD / SVD correspondence verification in accordance with a specified cryptographic algorithm (cf FCS\_COP.1) and cryptographic key sizes (cf FCS\_COP.1) that meet the following: (cf FCS\_COP.1).

### FDP\_ACC.1/SCD Export SFP Subset access control

FDP\_ACC.1.1/SCD Export SFP The TSF shall enforce the SCD Export SFP on export of SCD by Administrator.

### FDP\_UCT.1/Sender Basic data exchange confidentiality

**FDP\_UCT.1.1/Sender** The TSF shall enforce the **SCD Export SFP** to **transmit** user data in a manner protected from unauthorised disclosure.

### FTP\_ITC.1/SCD Export Inter-TSF trusted channel

- **FTP\_ITC.1.1/SCD Export** The TSF shall provide a communication channel between itself and another trusted IT product that is logically distinct from other communication channels and provides assured identification of its end points and protection of the channel data from modification or disclosure.
- FTP\_ITC.1.2/SCD Export [Editorially Refined] The TSF shall permit The TSF (the SSCD type 1) to initiate communication via the trusted channel.
- **FTP\_ITC.1.3/SCD Export** The TSF shall initiate communication via the trusted channel for **SCD Export**.

#### Application note:

If the TOE exports the SVD to a SSCD Type 2 and the SSCD Type 2 holds the SVD then the trusted channel between the TOE and the SSCD type 2 will be required.

Ref.: 0000088819 Page: 72/105

### 8.1.2.2 Certification Generation Application (CGA)

### FCS\_CKM.2/CGA Cryptographic key distribution

**FCS\_CKM.2.1/CGA** The TSF shall distribute cryptographic keys in accordance with a specified cryptographic key distribution method **qualified certificate** that meets the following: **[R18]**.

### FCS\_CKM.3/CGA Cryptographic key access

FCS\_CKM.3.1/CGA The TSF shall perform Access to SCD/SVD in reading/writing to perform SCD/SVD generation or destruction operation and loading of SCD/SVD for cryptographic treatment concerning electronic signature generation in accordance with a specified cryptographic key access method Access inreading/writing of the executed code stored in ROM to a key stored in EEPROM through the RAM that is protected in integrity and confidentiality that meets the following: [R22], [R23].

### FDP\_UIT.1/SVD Import Data exchange integrity

- **FDP\_UIT.1.1/SVD Import** The TSF shall enforce the **SVD Import SFP** to **receive** user data in a manner protected from **modification and insertion** errors.
- **FDP\_UIT.1.2/SVD Import** The TSF shall be able to determine on receipt of user data, whether **modification and insertion** has occurred.

Ref.: 0000088819 Page: 73/105

#### FTP\_ITC.1/SVD Import Inter-TSF trusted channel

- **FTP\_ITC.1.1/SVD Import** The TSF shall provide a communication channel between itself and another trusted IT product that is logically distinct from other communication channels and provides assured identification of its end points and protection of the channel data from modification or disclosure.
- FTP\_ITC.1.2/SVD Import [Editorially Refined] The TSF shall permit The TSF (the CGA) to initiate communication via the trusted channel.
- **FTP\_ITC.1.3/SVD Import** The TSF shall initiate communication via the trusted channel for **import of SVD**.
- 8.1.2.3 Signature Creation Application (SCA)

#### FCS\_COP.1/SCA Hash Cryptographic operation

FCS\_COP.1.1/SCA Hash The TSF shall perform hashing the DTBS in accordance with a specified cryptographic algorithm

SHA-1

**SHA-256** 

and cryptographic key sizes **none** that meet the following: **List of approved algorithms and parameters**.

#### FDP\_UIT.1/SCA DTBS Data exchange integrity

- **FDP\_UIT.1.1/SCA DTBS** The TSF shall enforce the **Signature-creation SFP** to **transmit** user data in a manner protected from **modification**, **deletion and insertion** errors.
- **FDP\_UIT.1.2/SCA DTBS** The TSF shall be able to determine on receipt of user data, whether **modification**, **deletion and insertion** has occurred.

Ref.: 0000088819 Page: 74/105

#### FTP\_ITC.1/SCA DTBS Inter-TSF trusted channel

- **FTP\_ITC.1.1/SCA DTBS** The TSF shall provide a communication channel between itself and another trusted IT product that is logically distinct from other communication channels and provides assured identification of its end points and protection of the channel data from modification or disclosure.
- **FTP\_ITC.1.2/SCA DTBS** The TSF shall permit **the TSF** to initiate communication via the trusted channel.
- **FTP\_ITC.1.3/SCA DTBS** The TSF shall initiate communication via the trusted channel for **signing DTBS-representation by means of the SSCD**.

#### FTP\_TRP.1/SCA Trusted path

- **FTP\_TRP.1.1/SCA** The TSF shall provide a communication path between itself and **local** users that is logically distinct from other communication paths and provides assured identification of its end points and protection of the communicated data from **modification and disclosure**.
- FTP\_TRP.1.2/SCA [Editorially Refined] The TSF shall permit The TSF (the SCA) to initiate communication via the trusted path.
- FTP\_TRP.1.3/SCA The TSF shall require the use of the trusted path for initial user authentication.

#### 8.1.3 Basic TOE

This section presents the security functional requirements for the Basic TOE, applicable to PPES Basic.

#### **8.1.3.1** Atomicity

The Security Functional Requirements of this section support the objective O.Atomicity. They address the rollback of incomplete memory writings upon software or hardware interruption.

The goal of SFRs is the following:

definition of the operations for which rollback is allowed, through FDP\_ACC.1; rollback rules through FDP\_ROL.1.

Ref.: 0000088819 Page: 75/105

#### FDP\_ROL.1/Atomicity Basic rollback

FDP\_ROL.1.1/Atomicity The TSF shall enforce Access Control Policy for Atomicity to permit the rollback of the update on the file system and secret.

**FDP\_ROL.1.2/Atomicity** The TSF shall permit operations to be rolled back within the **same session and the user is authenticated**.

#### FDP\_ACC.1/Atomicity Subset access control

FDP\_ACC.1.1/Atomicity The TSF shall enforce the Access Control Policy for Atomicity on File system update (EEPROM) and secret update.

#### 8.1.3.2 Confidentiality

The Security Functional Requirements of this section support the objective O.Confidentiality. They address confidential TSF and User data during processing and transfer as well as when data is stored in memories.

The goal of the SFRs is the following:

- access control through FDP\_ACC.1 and FDP\_ACF.1: any confidential TSF or User data must be protected against unauthorized access. Depending on the kind of data and their persistence, access control may translate for instance, into credentials for granting access or into encryption rules. These SFRs apply both to User and TSF confidential data. The requirements FMT\_MSA.1 and FMT\_MSA.3 allow specifying the management of the security attributes;
- protected communication of confidential through FDP\_UCT.1 (User data) and through FPT\_ITC.1 (TSF data). Depending on the data and on the characteristics of the environment, the communication rules may imply, for instance, encryption of confidential data or strong authentication of the receptor;
- no residual confidential information available through FDP\_RIP.1. This SFR applies to TSF and User confidential data without distinction;
- protection of confidential data during processing through FDP\_UNO.1. This SFR applies to TSF and User confidential data without distinction.

This is a minimum set of SFRs, for which the ST author shall provide a complete instantiation.

#### FDP\_ACC.1/Confidentiality Subset access control

FDP\_ACC.1.1/Confidentiality The TSF shall enforce the Access Control Policy for Confidentiality on Subjects:

Ref.: 0000088819 Page: 76/105

SUB\_APPLI, SUB\_CRYPTO, SUB\_GS

#### **Objects:**

SUB\_GS, OB\_FILE, OB\_SECRET, SUB\_CRYPTO

#### **Operations:**

- SUB\_CRYPTO and SUB\_APPLI are the only two subjects that can access to OB\_SECRET by the intermediaty of SUB\_GS
- SUB\_GS never accesses in read to the symmetric key values or asymetric bi-keys privtate keys or PIN code, that are stored in OB\_SECRET for SUB\_APPLI
- SUB\_GS creates for SUB\_APPLI an OB\_SECRET in OB\_DFILE current directory is tha accesses conditions and its status for the creation are verified
- SUB\_APPLI or SUB\_CRYPTO if OB\_SECRET is in state created or activated and if the accesses conditions and its status for a writing operation are verified
- SUB\_GS accesses for SUB\_APPLI to the activation, deactivation and termination operation to OB\_SECRET object if the status of the object is coherent with the operation and if the access condition for the operation for this object are verified
- SUB\_GS accesse for SUB\_APPLI to the unblock operation of an OB\_SECRET if the status is coherent with the operation and accesses conditions for the operation on the secrets counters are verified
- SUB\_GS transferes in the cryptographic block the OB\_SECRET for SUB\_CRYPTO if the accesses conditions for the use of the secret are verified and if the OB\_SECRET is integrate and not blocked
- SUB\_CRYPTO performs for SUB\_APPLI a cryptographic operation with OB\_SECRET transfered in the cryptographic blocks
- SUB\_APPLI accesses to SUB\_CRYPTO for cryptographic operations with OB\_SECRET files if the key and algorithm used are coherent with cryptographic operations.

#### FDP\_ACF.1/APPLI Security attribute based access control

**FDP\_ACF.1.1/APPLI** The TSF shall enforce the **Access control SFP for "ADE-LE" services** to objects based on the following:

**Attribute security list:** 

**Header command** 

**Services table** 

Card life cycle

**Application status** 

File/directory checksum

File status.

Ref.: 0000088819 Page: 77/105

**FDP\_ACF.1.2/APPLI** The TSF shall enforce the following rules to determine if an operation among controlled subjects and controlled objects is allowed:

#### Rules:

SUB\_GEST activates SUB\_APPLI on a "SELECT" command reception, if:

Command header is coherent with the status of the card life cycle phase

Command header is valid and correspond to a "SELECT" command of the ADELE application

File/directory checksum of SUB\_APPLI is correct

SUB\_GEST forbides the call to a service, if:

Called subject and calling subject are not in coherence with the services table

SUB\_APPLI treats the received command, if:

Command header is coherent with the life cycle status and the ADF file status is selected

Command header is coherent with the application status of SUB APPLI.

**FDP\_ACF.1.3/APPLI** The TSF shall explicitly authorise access of subjects to objects based on the following additional rules: **no rule**.

**FDP\_ACF.1.4/APPLI** The TSF shall explicitly deny access of subjects to objects based on the following additional rules:

#### **Specific rules:**

**SUB\_GEST** does not activate **SUB\_AIP**, if:

Card life cycle is: USER, BLOCKED, END OF FILE.

#### FDP\_ACF.1/FILE Security attribute based access control

**FDP\_ACF.1.1/FILE** The TSF shall enforce the **File access control SFP** to objects based on the following:

#### **Attribute security list:**

**Header command** 

Object type

**DAC and complementary DAC** 

Level protection

**Card security state** 

File/directory checksum

File status.



Ref.: 0000088819 Page: 78/105

**FDP\_ACF.1.2/FILE** The TSF shall enforce the following rules to determine if an operation among controlled subjects and controlled objects is allowed:

#### Rules:

- SUB\_APPLI activates SUB\_GF to perform creation/suppression/read/write/activation/deactivation/terminati on operations of an OB\_DFILE/OB\_EFILE if the command header and object type are coherent
- SUB\_GF performs creation operation of an OB\_DFILE/OB\_EFILE in a current OB\_DFILE, if:

File object type created is a DF or EF

Current file "file state" is coherent with the operation

DAC and complementary DAC associated to the current protection level applicable to the current OB\_DFILE are in coherence with the card security state

SUB\_GF performs suppression operation of a current OB\_DFILE/OB\_EFILE, if:

Object type of the deleted file is different from MF

**Current file status to be suppress is coherent with the operation** 

DAC and complementary DAC associated to the current protection level applicable to the current OB\_DFILE are in coherence with the card security state

OB\_DFILE must not contain objects or objects with types SE-CRET or TLV (whether destructed)

SUB\_GF performs read/write operation in the current OB\_DFILE/OB\_EFILE, if:

File/directory checksum of the accedded file is correct

File status of the accedded file is coherent with the operation

DAC and complementary DAC associated to the current protection level applicable to the current OB\_DFILE are in coherence with the card security state

SUB\_GF performs activation/deactivation/termination operation of the current OB\_DFILE/OB\_EFILE, if:

Object type of the suppressed file is different from the MF File status of the accedded file is coherent with the operation.

- **FDP\_ACF.1.3/FILE** The TSF shall explicitly authorise access of subjects to objects based on the following additional rules: **No rules**.
- **FDP\_ACF.1.4/FILE** The TSF shall explicitly deny access of subjects to objects based on the following additional rules:

**Specific rules:** 

SUB\_GF never accesses in creation/read/write/activation/deactivation/termination operation if the accessed OB\_FILE object type is SECRET or TLV



Ref.: 0000088819 Page: 79/105

SUB\_GF never accesses in user phase in creation of an OB\_EFILE/OB\_DFILE in the current OB\_DFILE, if:

Card life cycle is BLOCKED or END OF LIFE

Card security state does not indicate that the SMI is valid

Created file is of type MF or ADF

**Current OB\_DFILE file status is Deactivated or Terminated** 

SUB\_GF never accesses in suppression to an OB\_DFILE/OB\_EFILE in the current OB\_DFILE, if:

Card life cycle is BLOCKED or END OF LIFE

Object to be suppress is of type MF, ADF

SUB\_GF never accesses in activation to the current OB\_DFILE/OB\_EFILE, if:

Current file status is TERMINATED

SUB\_GF never accesses in deactivation to the current OB\_DFILE/OB\_EFILE, if:

**Current file status is TERMINATED** 

Current file type is MF type

SUB\_GF never accesses in termination of an OB\_DFILE/OB\_EFILE, if:

The file is of type MF

The file concerned is not the current file.

#### FDP\_ACF.1/TLV Security attribute based access control

**FDP\_ACF.1.1/TLV** The TSF shall enforce the **TLV parameters access control SFP** to objects based on the following:

Attribute security list:

**Header command** 

**Object type** 

**DAC** and complementary **DAC** 

**Card security state** 

**TLV** checksum

File status.

**FDP\_ACF.1.2/TLV** The TSF shall enforce the following rules to determine if an operation among controlled subjects and controlled objects is allowed:

#### Rules:

- SUB\_APPLI activates SUB\_GT to perform creation/read/write operations in an OB\_TLV, if the command header and the object type are coherent:
- SUB\_GT performs creation in an OB\_TLV in the current OB\_DFILE, if:

**Current OB\_DFILE file status is coherent with the operation** 



DAC and complementary DAC associated to the current OB\_DFILE protection level are coherent with the card security state

Ref.: 0000088819

Page: 80/105

SUB\_GT performs read/write operation in OB\_TLV for SUB\_APPLI, if:

TLV checksum of the OB\_TLV is correct

DAC is coherent with card security status.

- **FDP\_ACF.1.3/TLV** The TSF shall explicitly authorise access of subjects to objects based on the following additional rules: **No rules**.
- **FDP\_ACF.1.4/TLV** The TSF shall explicitly deny access of subjects to objects based on the following additional rules:

**Specific rules:** 

SUB\_GT never accesses in deletion to an OB\_TLV.

#### FDP\_ACF.1/SEC Security attribute based access control

**FDP\_ACF.1.1/SEC** The TSF shall enforce the **Secrets access control** to objects based on the following:

**Attribute security list:** 

Key type

Algorithm type

**Ratification group** 

File/directory checksum

DAC

**Card security state** 

Secret status

File status.

**FDP\_ACF.1.2/SEC** The TSF shall enforce the following rules to determine if an operation among controlled subjects and controlled objects is allowed:

#### Rules:

- SUB\_APPLI activates SUB\_GS in order to access to OB\_SECRET if the command header and object type are coherent
- SUB\_GS performs creation operation of an OB\_SECRET in the current OB\_DFILE, if:

Current OB\_DFILE file status is coherent for the operation

DAC and complementary DAC associated to the protection level applied to the current OB\_DFILE are coherent with the card security state

SUB\_GS accesses to an OB\_SECRET in read/write/unblock/activation/deactivation/termination, if:



Page: 81/105

Ref.: 0000088819

**OB\_SECRET** secret state is coherent with the opeation

Ratification group or use counter of OB\_SECRET don't indicate "block" of the secret for read/write/activation/deactivation/termination operations

The secret DAC is coherent with the card security state for the operation

SUB\_GS performs activation/deactivation or termination operations of an OB\_SECRET, if:

Secret status is coherent with the operation

Secret DAC is coherent with the card security state

SUB\_GS accesses to the transfert of an OB\_SECRET in cryptographic treatment blocks for SUB\_CRYPTO, if:

Key type and algorithm type are coherent

Ratification group and use couter are coherent

Ratification counter or use counter or errors counter don't indicate "block" of the secret

File/directory checksum containing OB\_SECRET is correct

Secret status of OB\_SECRET is activated

**OB\_SECRET DAC** is coherent with the card security state.

- **FDP\_ACF.1.3/SEC** The TSF shall explicitly authorise access of subjects to objects based on the following additional rules: **No rules**.
- **FDP\_ACF.1.4/SEC** The TSF shall explicitly deny access of subjects to objects based on the following additional rules:

#### **Specific rules:**

- SUB\_GS never accesses in read operation for SUB\_APPLI to the symmetric key values, private asymmetric key values or PIN code that are stored in OB\_SECRET
- SUB\_GS never accesses in write operation to OB\_SECRET for SUB\_APPLI, if the card security status does not indicate that SMI or SMC are valid.
- SUB\_GS never suppresses OB\_SECRET.

#### FDP\_RIP.1/Confidentiality Subset residual information protection

**FDP\_RIP.1.1/Confidentiality** The TSF shall ensure that any previous information content of a resource is made unavailable upon the **deallocation of the resource from** the following objects:

OB\_SECRET

OB\_FILE

OB\_TLV

OB I/O

Ref.: 0000088819 Page: 82/105

OB\_TEMP.

#### FDP\_UCT.1/Confidentiality Basic data exchange confidentiality

**FDP\_UCT.1.1/Confidentiality** The TSF shall enforce the **Access control for Confidentiality** to **transmit and receive** user data in a manner protected from unauthorised disclosure.

#### FMT\_MSA.1/Confidentiality Management of security attributes

FMT\_MSA.1.1/Confidentiality The TSF shall enforce the

**Access control SFP to "ADELE" services** 

**Access control SFP to files** 

**Access control SFP to TLV parameters** 

**Access control SFP to secrets** 

to restrict the ability to [cf infra] the security attributes [cf infra] to [cf infra].

#### Refinement:

#### The TSF restricts:

Transmitter and domain authority, the capacity to re-initialise the ratification counter (PTC) of the attributes "ratification group" and "use counter"

Transmitter and domain authority, the capacity to modify the attribute "secret state" to activated

Transmitter, the capacity to modify the attribute "application status"

Transmitter or embedder, the capacity to modify the attribute "current protection mode"

Transmitter or domain authority, the capacity to load attributes "file type", "file status", "DAC" and "protection mode" during creation of a directory or a file in a directory that belongs to its domain

Domain authority or transmitter the capacity to load attributes "key type", "DAC", "secret status" during the addition of a secret

Ref.: 0000088819 Page: 83/105

#### FPR\_UNO.1/Confidentiality Unobservability

**FPR\_UNO.1.1/Confidentiality** The TSF shall ensure that **all users** are unable to observe the operation [cf infra] on [cf infra] by [cf infra].

#### Refinement:

Concerning all the subjects, two protections are defined, one for the private life concerning the ADELE data and one for the SSCD. The following operations are protected from unobservability.

#### ADELE data protection:

Update operation concerning OB\_SECRET, performed by SUB\_GS Use operation concerning OB\_SECRET, performed by SUB\_CRYPTO

#### SSCD data protection:

Generation operation concerning SCD/SVD, performed by the signatory or administrator

Use operation concerning SCD, performed by the signatory

Update operation concerning the RAD, performed by the administrator

#### FPT\_ITC.1/Confidentiality Inter-TSF confidentiality during transmission

**FPT\_ITC.1.1/Confidentiality** The TSF shall protect all TSF data transmitted from the TSF to another trusted IT product from unauthorised disclosure during transmission.

#### Refinement:

"TSF data" stands for TSF data with confidentiality constraints.

#### FMT\_MSA.3/Confidentiality Static attribute initialisation

- **FMT\_MSA.3.1/Confidentiality** The TSF shall enforce the **Access Control Policy for Confidentiality** to provide **restrictive** default values for security attributes that are used to enforce the SFP.
- **FMT\_MSA.3.2/Confidentiality** The TSF shall allow the **Administrator** to specify alternative initial values to override the default values when an object or information is created.

#### 8.1.3.3 Cryptography

The Security Functional Requirements of this section support the objective O.Crypto, as well as O.Disclosure and O.Integrity. They address the cryptographic functionalities of the TSF. This PP assumes that the TOE implements at least one cryptographic function.



Ref.: 0000088819 Page: 84/105

The goal of the SFRs is the following:

specification of the cryptographic operations implemented by the TOE through FCS\_COP.1;

specification of the key destruction mechanisms through FCS\_CKM.4.

#### FDP\_ITC.1 Import of user data without security attributes

**FDP\_ITC.1.1** The TSF shall enforce the

**Access control SFP list:** 

Access control to "ADELE service"

**Access control to files** 

**Access control to TLV parameters** 

**Access control to secrets** 

**Access control for SSCD:** 

**Importation SFP of SCD** 

when importing user data, controlled under the SFP, from outside of the TOE.

**FDP\_ITC.1.2** The TSF shall ignore any security attributes associated with the user data when imported from outside the TOE.

**FDP\_ITC.1.3** The TSF shall enforce the following rules when importing user data controlled under the SFP from outside the TOE:

**Access control SFP list:** 

no rules

**Access control for SSCD:** 

SCD must be send by an authorized SSCD.

#### **8.1.3.4** Integrity

The Security Functional Requirements of this section support the objective O.Integrity. They address TSF and User data with integrity constraints (referred to as "integer data" in the following) during processing, transfer and storage in memories. They address also TSF code.

The goal of the SFRs is the following:

access control through FDP\_ACC.1 and FDP\_ACF.1: integer data must be protected against unauthorized modification. Depending on the kind of data and their persistence, access control may translate for instance, into credentials for granting modification or into cryptographic rules that mandate integrity checking before using the data. These SFRs apply both to User and TSF integer data. The requirements FMT\_MSA.1 and FMT\_MSA.3 allow specifying the management of the security attributes;

protected communication of integer data through FDP\_UIT.1 (User data) and FPT\_ITI.1 (TSF data). Depending on the data and on the characteristics of

Ref.: 0000088819 Page: 85/105

the environment, the communication rules may imply, for instance, the use of cryptographic mechanisms or strong authentication of the receptor; integrity monitoring through FDP\_SDI.2 (applied both to TSF and User integer data) and FPT\_TST.1 (applied to TSF and User data as well as to TSF code).

#### FDP\_ACC.1/Integrity Subset access control

FDP\_ACC.1.1/Integrity The TSF shall enforce the Access Control Policy for Integrity on All the subjects, objects and operations, by means of a CRC/LRC calculation.

#### FDP\_SDI.2/Integrity Stored data integrity monitoring and action

**FDP\_SDI.2.1/Integrity** The TSF shall monitor user data stored in containers controlled by the TSF for **Integrity errors on checksum and deciphering** on all objects, based on the following attributes:

All secrets (keys, PIN,...)
File system
Proprietary data
I/O buffer.

**FDP\_SDI.2.2/Integrity** Upon detection of a data integrity error, the TSF shall refuse the usage of corrupted data.

#### FDP\_UIT.1/Integrity Data exchange integrity

- **FDP\_UIT.1.1/Integrity** The TSF shall enforce the **Access Control Policy for Integrity** to **transmit and receive** user data in a manner protected from **modification, deletion, replay and insertion** errors.
- **FDP\_UIT.1.2/Integrity** The TSF shall be able to determine on receipt of user data, whether **modification**, **deletion**, **insertion and replay** has occurred.

#### FMT\_MSA.1/Integrity Management of security attributes

FMT\_MSA.1.1/Integrity The TSF shall enforce the
Access control SFP to "ADELE" services
Access control SFP to files
Access control SFP to TLV parameters
Access control SFP to secrets

Ref.: 0000088819 Page: 86/105

to restrict the ability to change\_default, query, modify, delete and [cf in-fra] the security attributes [cf infra] to [cf infra].

#### Refinement:

#### The TSF restricts:

- Transmitter and domain authority, the capacity to re-initialise the ratification counter (PTC) of the attributes "ratification group" and "use counter"
- Transmitter and domain authority, the capacity to modify the attribute "secret state" to activated
- Transmitter, the capacity to modify the attribute "application status"
- Transmitter or embedder, the capacity to modify the attribute "current protection mode"
- Transmitter or domain authority, the capacity to load attributes "file type", "file status", "DAC" and "protection mode" during creation of a directory or a file in a directory that belongs to its domain
- Domain authority or transmitter the capacity to load attributes "key type", "DAC", "secret status" during the addition of a secret

### FPT\_ITI.1/Integrity Inter-TSF detection of modification

- **FPT\_ITI.1.1/Integrity** The TSF shall provide the capability to detect modification of all TSF data during transmission between the TSF and another trusted IT product within the following metric: **Retail MAC**.
- **FPT\_ITI.1.2/Integrity** The TSF shall provide the capability to verify the integrity of all TSF data transmitted between the TSF and another trusted IT product and perform **Retail MAC** if modifications are detected.

#### FMT\_MSA.3/Integrity Static attribute initialisation

- **FMT\_MSA.3.1/Integrity** The TSF shall enforce the **Access Control Policy for Integrity** to provide **restrictive** default values for security attributes that are used to enforce the SFP.
- **FMT\_MSA.3.2/Integrity** The TSF shall allow the **Administrator** to specify alternative initial values to override the default values when an object or information is created.

#### **8.1.3.5** Life cycle

The Security Functional Requirements of this section support the objective O.Life\_cycle. They address the control of the life cycle states of the TSF and the transitions between them.

Ref.: 0000088819 Page: 87/105

The goal of the SFRs is the definition of the states of the life cycle and access control rules to the operations in each state through FDP\_ACC.1 and FDP\_ACF.1. The transitions between states are among the operations. The requirements FMT\_MSA.1 and FMT\_MSA.3 allow to specify the management of the security attributes.

#### FDP\_ACC.1/Life\_cycle Subset access control

FDP\_ACC.1.1/Life\_cycle The TSF shall enforce the Access control policy for life cycle on

**Subjects:** 

All the subjects

**Objects:** 

All the objects

**Operations:** 

User phase. In this phase, the user can access to a set of functionalities

End of life. In this phase, the card is deactivated. No functionalities are accessible.

#### FDP\_ACF.1/Life\_cycle Security attribute based access control

FDP\_ACF.1.1/Life\_cycle The TSF shall enforce the Access Control Policy for Life Cycle to objects based on the following: SUB\_PARAM, SUB\_ADMIN, OB\_CPLC and OB\_CARD\_STATE based on the following security attributes:

card status, CRC OTP.

- **FDP\_ACF.1.2/Life\_cycle** The TSF shall enforce the following rules to determine if an operation among controlled subjects and controlled objects is allowed:
  - SUB\_PARAM shall access to the OTP zone for OB\_CPLC and OB\_CARD\_STATE objects recording only if the card status is initialized,
  - SUB\_ADMIN shall access to OB\_CPLC and OB\_CARD\_STATE only if the CRC attributes of the OTP zone are valid
  - SUB\_GA shall forbid access to all subjects in the card terminated state.



Ref.: 0000088819 Page: 88/105

- **FDP\_ACF.1.3/Life\_cycle** The TSF shall explicitly authorise access of subjects to objects based on the following additional rules: **no rule**.
- **FDP\_ACF.1.4/Life\_cycle** The TSF shall explicitly deny access of subjects to objects based on the following additional rules: **no rule**.

#### FMT\_MSA.1/Life\_cycle Management of security attributes

FMT\_MSA.1.1/Life\_cycle The TSF shall enforce the Access Control Policy for Life Cycle to restrict the ability to

**Modificate** 

Create

Usage

the security attributes all to all subjects in phase 7 (in terminated state, the card is deactivated).

#### FMT\_MSA.3/Life\_cycle Static attribute initialisation

- **FMT\_MSA.3.1/Life\_cycle** The TSF shall enforce the **Access Control Policy for Life Cycle** to provide **restrictive** default values for security attributes that are used to enforce the SFP.
- **FMT\_MSA.3.2/Life\_cycle** The TSF shall allow the **All** to specify alternative initial values to override the default values when an object or information is created.

#### 8.1.3.6 Monitoring

The Security Functional Requirements of this section support the objective O.Monitoring. They address the monitoring of the potential security violations detected by the underlying IC.

The goal of the SFRs is the detection and response to potential security violations through FAU\_ARP.1 and FAU\_SAA.1. For each of the audited events, the developer shall provide the response implemented by the TSF.

#### FAU\_ARP.1/Monitoring Security alarms

FAU\_ARP.1.1/Monitoring The TSF shall take
Invalidate objects
EEPROM deletion
Reset

Ref.: 0000088819 Page: 89/105

#### End of life switching

upon detection of a potential security violation.

#### FAU\_SAA.1/Monitoring Potential violation analysis

**FAU\_SAA.1.1/Monitoring** The TSF shall be able to apply a set of rules in monitoring the audited events and based upon these rules indicate a potential violation of the enforcement of the SFRs.

**FAU\_SAA.1.2/Monitoring** The TSF shall enforce the following rules for monitoring audited events:

a) Accumulation or combination of

Mode operation modification by the environment (sensor),

Access control violation attempt,

Memory self-test failure (ROM, EEPROM, RAM),

**Cryptographic self-test failures** 

**Integrity error, concernning:** 

file/directory

file header

**TLV** object

I/O buffer

Key

PIN code

Random number generator

**Cryptographic processor** 

known to indicate a potential security violation;

b) **not applicable**.

#### **8.1.3.7** Operate

The Security Functional Requirements of this section support the objective O.Operate. They address the correct execution of the TSF.

The goal of the SFRs is the following:

testing of critical functionalities and detection of integrity errors in TSF data or executable code through FPT\_TST.1;

secure state in case of failure through FPT FLS.1;

controlled activation, deactivation and configuration of functionality and data through FMT\_MOF.1 and FMT\_MTD.1.

## **SECURITY TARGET LITE**

Ref.: 0000088819 for ADELE Application Page: 90/105

### FMT\_MOF.1/Operate Management of security functions behaviour

FMT\_MOF.1.1/Operate The TSF shall restrict the ability to determine the behaviour of, disable, enable and modify the behaviour of the functions [cf infra] to [cf infra].

#### Refinement:

The patches of the TOE, uniquely referenced in the Configuration List, are excluded from the list of functions that can be enabled or disabled: the TOE patches are necessarily enabled. Instead, the functionalities implemented by these patches can be configured, if applicable.

#### Refinement:

Behaviour	Functions	Roles
Activate/deactivate	Initialization operation	Pre-personalizer
Activate/deactivate	Personalization operation	Personalizer
Activate	Secret creation	Domain authority or Transmitter
Activate	File/directory creation or suppression	Domain authority or Transmitter
Activate	File/directory life cycle management	Domain authority or Transmitter
Activate	Secret life cycle management	Domain authority or Transmitter
Deactivate	Cryptographic key blocking	Domain authority or Transmitter
Deactivate	PIN code blocking	Transmitter
Activate	Code PIN changing	Transmitter or bear- er
Activate/deactivate	Cryptographic key blocking (except SCD/SVD)	Domain authority or Transmitter
Activate/deactivate	SCD/SVD cryptographic key blocking	Transmitter
Activate	Changing (loading) of a cryptographic key (except SCD/SVD)	Domain authority or Transmitter
Activate	Changing (loading or generation) of a SCD/SVD cryptographic key	Transmitter or signatory
Activate/deactivate	Application blocking	Transmitter
Activate	Card blocking	Transmitter

Ref.: 0000088819 Page: 91/105

#### FMT\_MTD.1/Operate Management of TSF data

**FMT\_MTD.1.1/Operate** The TSF shall restrict the ability to **[cf infra]** the **[cf infra]** to **[cf infra]**.

Refinement:

TSF data management:

Code PIN value modification by the Transmitter or the bearer

Cryptographic key modification by the Transmitter or domain authority

Secret creation by the Transmitter or domain authority

Block/Unblock of a cryptographic key by the Transmitter or domain authority

Unblock of a PIN code by the Transmitter

Block/Unblock of an application by the Transmitter

Block/Unblock of the card by the Transmitter

#### FPT\_FLS.1/Operate Failure with preservation of secure state

**FPT\_FLS.1.1/Operate** The TSF shall preserve a secure state when the following types of failures occur:

unexpected TSF execution interruption due to external events (power, tear-off),

integrity failure (OTP memories, files structure),

**EEPROM** programming failure.

#### FPT\_TST.1/Operate TSF testing

- **FPT\_TST.1.1/Operate** The TSF shall run a suite of self tests **during initial start-up** to demonstrate the correct operation of **TSF**.
- **FPT\_TST.1.2/Operate** The TSF shall provide authorised users with the capability to verify the integrity of **TSF data**.
- **FPT\_TST.1.3/Operate** The TSF shall provide authorised users with the capability to verify the integrity of **TSF**.

#### 8.1.3.8 Random numbers

The Security Functional Requirements of this section support the objective O.RND.

The goal of the FIA\_SOS.2 requirement is to state the characteristics of the random numbers provided by the TOE.

Ref.: 0000088819 Page: 92/105

#### FIA\_SOS.2/RND TSF Generation of secrets

**FIA\_SOS.2.1/RND** The TSF shall provide a mechanism to generate secrets that meet **ANSI X9.31 standard for RNG**.

FIA\_SOS.2.2/RND The TSF shall be able to enforce the use of TSF generated secrets for TSF\_RANDOM\_NUMBERS enforces the corresponding IC TSF for generating random numbers.

#### 8.1.3.9 Roles

The Security Functional Requirements of this section support the objectives O.Atomicity, O.Confidentiality, O.Integrity, O.Life\_cycle and O.Operate.

The goal of the SFRs is as follows:

definition of the roles involved in the management of the security attributes (FMT\_MSA.1 and FMT\_MSA.3), of the security functions (FMT\_MOF.1) and of TSF data (FMT\_MTD.1);

specification of the functionality of the TOE before user identification by means of FIA\_UID.1.

#### FIA\_UID.1/Basic Timing of identification

**FIA\_UID.1.1/Basic** The TSF shall allow **all TSF-mediated actions** on behalf of the user to be performed before the user is identified.

**FIA\_UID.1.2/Basic** The TSF shall require each user to be successfully identified before allowing any other TSF-mediated actions on behalf of that user.

Refinement:

TSF AUTHENTICATION manages the identification of the user.

#### FMT\_SMR.1/Basic Security roles

FMT\_SMR.1.1/Basic The TSF shall maintain the roles
TSF Administrator
TSF Signatory
TSF User.

Ref.: 0000088819 Page: 93/105

FMT\_SMR.1.2/Basic The TSF shall be able to associate users with roles.

#### 8.1.4 Conclusion

The following SFR are Security functional requirements for the Non-IT environment.

**R.Administrator\_Guide - Application of Administrator Guidance** The implementation of the requirements of the Directive [R18], ANNEX II "Requirements for certification-service-providers issuing qualified certificates", literal (e), stipulates employees of the CSP or other relevant entities to follow the Administrator guidance provided for the TOE. Appropriate supervision of the CSP or other relevant entities shall ensures the ongoing compliance.

**R.Sigy\_Guide - Application of User Guidance** The SCP implementation of the requirements of the Directive [R18], ANNEX II "Requirements for certification-service-providers issuing qualified certificates", literal (k), stipulates the signatory to follow the user guidance provided for the TOE.

**R.Sigy\_Name - Signatory's name in the Qualified Certificate** The CSP shall verify the identity of the person to which a qualified certificate is issued according to the Directive [R18], ANNEX II "Requirements for certification-service-providers issuing qualified certificates", literal (d). The CSP shall verify that this person holds the SSCD which implements and stores the SCD corresponding to the SVD to be included in the qualified certificate.

### **8.2 Security Assurance Requirements**

The security assurance requirement level is EAL4 augmented with ALC\_DVS.2 and AVA\_VAN.5.



### **9 TOE Summary Specification**

### 9.1 TOE Summary Specification

Development security is concerned with physical, procedural, personal and other technical measures that may be used in the development environment to protect the TOE. This assurance component is a higher hierarchical component to EAL4 (only ALC\_DVS.1). Due to the nature of the TOE, there is a need for any justification of the sufficiency of these procedures to protect the confidentiality and integrity of the TOE.

Ref.: 0000088819

Page: 94/105

ALC\_DVS.2 has no dependencies. Due to the definition of the TOE, it must be shown to be highly resistant to penetration attacks. This assurance requirement is achieved by the AVA VAN.5 component.

Advanced methodical vulnerability analysis is based on highly detailed technical information. The attacker is assumed to be thoroughly familiar with the specific implementation of the TOE. The attacker is presumed to have a high level of technical sophistication. AVA\_VAN.5 has dependencies with ADV\_ARC.1 "Security architecture description", ADV\_FSP.2 "Security-enforcing functional specification", ADV\_IMP.1 "Implementation representation of the TSF", ADV\_TDS.3 "Basic modular design", AGD\_PRE.1 "Preparative procedures" and AGD\_OPE.1 "Operational user Guidance".

All these dependencies are satisfied by EAL4. This section provides a summary of the security functions implemented by the TOE in order to fulfil the security functional requirements. The summary is structured in security functions.

This chapter presents the product security functionality. Organization and choices are oriented following the PPES [R26] and the chip public security target [R8].

## In the chip public security target, the following security functionalities are present:

**TSF\_INIT\_A**, manages hardware initialization and TOE attribute initialization

**TSF\_CONFIG\_A**, manages the TOE configuration switching and control

**TSF INT A**, manages the TOE logical integrity

TSF\_TEST\_A, manages tests of the TOE

**TSF\_FWL\_A**, manages memory firewall

**TSF\_PHT\_A**, manages physical tampering protection

**TSF ADMINIS** A, manages security violation administrator

**TSF\_OBS\_A**, manages the unobservability

TSF\_SKCS\_A, manages the symmetric key cryptographic support

TSF\_ASKCS\_A, manages the asymmetric key cryptographic support

**TSF\_ALEAS\_A**, manages the unpredictable number generation support.

#### The TOE contains the following security functionalities:

Ref.: 0000088819 Page: 95/105

#### TSF\_BOOT\_AT\_POWER\_UP

This security functionality manages the initialization of the TOE that happens after each reset warm or cold.

This security feature performs the following operations:

Test of the following items:

ROM memory segment

RAM memory

Random Number Generator

Crypto-processor

ATR issuing

Initialization of all modules and applications

#### TSF\_MONITORING

This Security Functionality monitors all the events generated by the security IC physical detectors:

Bad CPU usage

integrity loss in EEPROM, ROM, OTP or RAM,

code signature alarm,

fault injection attempt,

watchdog timeout,

access attempt to unavailable or reserved memory areas,

MPU errors,

clock and voltage supply operating changes by the environment,

TOE physical integrity abuse.

Executable code integrity is controlled during its execution through the addition of code redundancies and specific tests. Code consistency is then ensured.

Automatic answers are provided when an error is detected. In order to perform this, this security functionality allows generating traces, containing the identity of the actor, concerning some transactions for the VITALE and ADELE applications. It also allows reacting to detected faults.

#### TSF\_EXECUTION\_ENVIRONMENT

This security functionality provides a secure execution environment based on the secure operation of CPU that controls the execution flow, detects and reacts to potential security violations.

After start-up, this function calls TSF\_BOOT\_AT\_POWER\_UP and waits for a terminal command. This command is either processed or redirected to another item. In particular, TSF\_EXECUTION\_ENVIRONMENT manages:

Application selection

Applications management (firewall)

A security group by application (PIN status, Key status, SECURE MESSAG-ING status)



Before sending a command to an application, this function tests its (syntaxic) validity. This function initializes a transaction with a previously selected application. Then, the managed security attributes are:

When a transaction begins, the allocation of security attribute context and the initialization of all the security group status (set to FALSE)

Ref.: 0000088819

Page: 96/105

When a transaction ends, the release of the security attribute context (memory erasure with TSF\_MEMORY\_MANAGEMENT)

The PIN status is set to TRUE on PINOK presentation

The Key status is set to TRUE if mutual authentication has succedeed

The Secure Messaging status is set to TRUE if the current command uses the Secure Messaging, is authenticated and checked for integrity

The Secure Messaging status is set to FALSE after each processed command

#### TSF\_MEMORY\_MANAGEMENT

This security functionality manages the persistent and volatile memories of the product according to the capacities of the underlying security IC, so as to control access to sensitive content protected by the TOE.

TSF\_MEMORY\_MANAGEMENT manages the access to objects (files, directories, data and secrets) stored in EEPROM. Access for read or write to RAM and ROM is impossible from the outside, refer to TSF\_IO\_MANAGEMENT for more information.

The access in reading, writing is impossible from outside to:

The ROM

The RAM

This function manages access to files, directories, proprietary data (TLV) and stored keys in EEPROM.

#### TSF\_IO\_MANAGEMENT

This security functionality manages Input/Output interfaces by way of contact.

### TSF\_LIFE\_CYCLE\_MANAGEMENT

This security functionality manages the life cycle of the product and provides a secure transition mechanism between states. The various phases to be recognized are pre-personalization, personalization, usage and end of life.

The life cycle of the product is composed of 7 phases, more information is available in the dedicated paragraph 3.2.

At the end of the fabrication phase, after a test phase, chip test mode is inhibited in a non-reversible way: the data (system or user) are completely under the control of the card operating system.

#### TSF CRYPTOGRAPHIC OPERATIONS

This security functionality provides a secure implementation of the following cryptographic operations:

Key generation, destruction and verification



Ref.: 0000088819 Page: 97/105

Perform cryptographic operations

The following cryptographic algorithms are used by the application:

RSA PKCS#1 V2.1 padding v 1.5 and ISO 9796

**DES and 3DES** 3DES is used in ECB mode, with 128 bits key size, according with]

Secure messaging - Message Authentication Code (MAC), in accordance with the specified algorithm ANSI X9.19 (Retail MAC) and cryptographic key size: 128 bits.

CRC16 (Cyclic Redundancy Checks of 16 bits length) to perform integrity check

Random Number Generator (RNG) is compliant with Random Number Generator AIS31 (refer to TSF\_RANDOM\_NUMBERS)

Standard hash functions:

SHA-1 and SHA-256 in conformance with [FIPS180-2], in order to calculate a hash value.

**Encryption/decryption of data:** This operation relies on the use of TDES keys and is used in the following cases:

Encrypted keys transmission

Encryption/decryption of data

SMC use

**Decryption of secrets:** TSF\_CRYPTOGRAPHIC\_OPERATIONS uses TDES or RSA for deciphering an encrypted secret and imported in the card.

**Production/checking** of authentication cryptograms: TSF\_CRYPTOGRAHPIC\_OPERATIONS uses a CBC DES in retail mode for the trusted channel (SM) establishment. Cryptogram is used for the mutual authentication and acts against the replay (ISO 9797-1). The functionality uses RSA for generate the card authentication cryptogram (RSA PKCS 1.5 and ISO 9796-2).

**Integrity checks on cryptographic keys and data:** TSF\_CRYPTOGRAPHIC\_OPERATIONS uses a CBC DES in retail mode. It ensures the integrity of data to which it is applied to the SMI.

**Secured electronic signature generation on external data:** TSF\_CRYPTOGRAPHIC\_OPERATIONS uses RSA PKCS#1 v2.1 - padding v 1.5 to generate an electronic signature on external data (hashed data).

**Electronic signature verification:** TSF\_CRYPTOGRAPHIC\_OPERATIONS uses RSA PKCS#1 v2.1 - padding v 1.5 to verify the certificate.

**PIN/PUK verification:** TSF\_CRYPTOGRAPHIC\_OPERATIONS performs PIN/PUK verification when it is presented to the card (For electronic signature, PIN code presented corresponds to the VAD that is compared to the reference value stored in the card).

#### TSF\_AUTHENTICATION

This security functionality manages mutual authentication and Issuer authentication.



Ref.: 0000088819 Page: 98/105

The authentication can be performed using

MAC computation and a TDES key, on the complete message, computed by the terminal and submitted for verification to the card.

PIN verification

#### TSF\_RANDOM\_NUMBERS

This security functionality provides random numbers. The random number generation is in conformance to the quality requirements:

A random number generator compliant with ANSI X9.31 for RNG

#### TSF\_KEY\_MANAGEMENT

This security functionality provides secure generation, destruction, replacement and storage of cryptographic keys (KEY, PIN) according to the specification of the product. Each secret is identified by a unique identifier and only manipulated with the help of this identifier by the cryptographic module.

Each secret is associated to a ratification counter. The management of these lasts is made by read/write control of the management of the maximum number of attempts. The ratification counter:

for a key is initialized and decremented after each presentation of a wrong MAC,

for the PIN is initialized and decremented after each presentation of a wrong PIN.

Secrets management is composed of the following functions:

Bi-key generation

Session-key generation

Key destruction

Secret modification

Secret transfer

Secret unblock

**Bi-key generation:** During bi-key generation, secrets are protected in integrity and confidentiality (concerning the private part of the bi-key). GS module provides secure storage of key pairs, during their generation.

**Session-key generation** During session-key generation, secrets are protected in integrity and confidentiality. GS module prodives secure storage.

**Key destruction:** GS module call TSF\_MEMORY\_MANAGEMENT and TSF\_CRYPTOGRAPHIC\_OPERATIONS for deleting keys to be desctructed.

**Secret modification:** Modification is always performed by the authentified user via a secured command. This operation is only possible after the authentication of an authorised user.

**Secret transfer:** GS module manages the secured transfer of each secret to the crypto processor during his use for a cryptographic operation.

**Secret unblock:** Unblocking of a secret is always performed by the authorized user through a secured command. This command is possible only after authentication of the authorized user.

Ref.: 0000088819 Page: 99/105

#### TSF\_ATOMIC\_OPERATIONS

This security functionality provides means of performing atomic operations, for instance, writing or easing of individual or multiple memory locations. The TOE shall guarantee that atomic operations are either performed completely or have no effect in case of interruption.

#### **TSF\_ADMINISTRATION**

In User phase, the Administration application is not selectable anymore and no administration function is possible.

Page: 100/105

Ref.: 0000088819

### 10 Appendix

### 10.1Definitions

This section provides definitions about terms frequently used in this document. The definition of the Common Criteria related terms is specified in [R1] (Part 1, § 4).

### 10.2Abbreviations

AC	Autorité de Certification
ADAE	Agence pour le Développement de l'Administration Electronique
ADF	Application Directory File
AMC	Assurance Maladie Complémentaire
AMO	Assurance Maladie Obligatoire
ARR	Access Rules References
APDU	Application Protocol Data Unit
ATR	Answer To Reset
CC	Critères Communs
CGA	Certification Generation Application
CMD/RSP	Commande / Réponse
CPS	Carte Professionnel de Santé
CSP	Certification Service Provider
CVC	Certificat Vérifiable par une Carte
DAC	Data Access Conditions
DES	Data Encryption Standard
DF	Directory File
DH	Diffie-Helmann
DTBS	Data To Be Signed
EAL	Evaluation Assurance Level
EF	Elementary File
EV	Electronic Value
FCI	File Control Information
GIE-SV	GIE SESAM VITALE
IAS	Identification Authentification Signature
MF	Master File
ОТР	One Time Programmable
PIN	Personal Identification Number
PS	Professionnels de santé
PUK	Personal Unblocking Key
RAD	Reference Authentication Data
RSA	Rivest Shamir Adelman
SOF	Strength of function
SCA	Signature-Creation Application
SCD	Signature-Creation Data
SDO	Signed Data Object



Ref.: 0000088819 Page: 101/105

AC	Autorité de Certification
SM	Secure Messaging
SSC	Secure Signature Creation
SSCD	Secure Signature-Creation Device
ST	Security Target
SVD	Signature-Verification Data
TI	Technologies de l'Information
TOE	Target Of Evaluation
TSF	TOE Security Functions
TSP	TOE Security Policy
VAD	Validation Authentication Data

Ref.: 0000088819 Page: 102/105

### 10.3References

Ref.	Document title
IXEI.	"Common Criteria for Information Technology Security Evaluation
[R1]	- Part 1: Introduction and general model
	- Part 2: Security functional requirements
[ICT]	- Part 3: Security assurance requirements"
	Version 3.1 Revision 3, July 2009
	"Protection Profile Embedded software for Smart Secure Devices Basic
	and Extended configurations"
[R2]	Version 1.0 November 2009
	ANSSI-CC-PP-ESforSSD_Basic / ANSSI-CC-PP-ESforSSD_Extended
	"Protection Profile - Secure Signature-Creation Device Type 2"
[R3]	Version 1.04 – July 2001
	"Protection Profile - Secure Signature-Creation Device Type 3"
[R4]	Version 1.05 – July 2001
	"Microcontrôleurs sécurisés SA23ZL48/34/18A et SB23ZL48/34/18A,
	incluant la bibliothèque cryptohraphique NesLib v2.0 ou v3.0, en confi-
[R5]	guration SA ou SB"
	EAL 5+, augmented with ALC_DVS.2 and AVA_VAN.5
	ANSSI-CC-2010/08 - 08/03/2010
	"Cryptographic mechanisms - Rules and recommendations about the
[R6]	choice and parameters sizes of cryptographic mechanisms with stand-
	ard robustness level"
	Version 1.10 – September 2007 - ANSSI
	"Anwendungshinweise und Interpretationen zum Schema, AIS31: Funk-
[R7]	tionalitätsklassen und Evaluationsmethodologie für physikalische Zufall-
[IX7]	szahlengeneratoren."
	Version 1 – 25.09.2001
	"SA/SB23ZL48/34/18 Security Target - Public Version"
[R8]	Rev 01.00 – November 2009
	SMD_ST23ZLxx_ST_09_002_ Rev 01.00
	Application Note: "Utilisation de la méthode AIS31"
[R9]	Version 3 – 07/03/07
	NOTE/05.3
	"ISO/IEC 1443 Identification cards – Contactless integrated circuit
	cards - Proximity cards:
[R10]	- ISO/IEC 14443-1:2008 : Physical characteristics
_	- ISO/IEC 14443-2:2001 : Radio frequency power and signal interface
	- ISO/IEC 14443-3:2001 : Initialization and anticollision
	- ISO/IEC 14443-4:2008 : Transmission protocol" "ISO 7816 Smart Card standard:
	- ISO 7816-1: Physical characteristics
	- ISO 7816-1: Physical Characteristics - ISO 7816-2: Dimensions and locations of the contacts
[R11]	- ISO 7816-2: Dimensions and locations of the contacts - ISO 7816-3: Electronic signals and transmission protocols
	- ISO 7816-4: Industry commands for interchange
	- ISO 7816-5: Number system and registration procedure for applica-
	tion identifiers
	- ISO 7816-6: Interindustry data elements"
	150 / 010-0. Interindustry data elements



Ref.: 0000088819 Page: 103/105

Ref.	Document title
[R12]	"Security IC Platform Protection Profile"  Version 1.0 – June 2007  BSI-PP-0035
[R13]	"Joint Interpretation Library, Application of Attack Potential to Smart Cards, supporting document for Common Criteria Interpretation" Version 1.0 – March 2002
[R15]	"DIRECTIVE 1999/93/EC OF THE EUROPEAN PARLIAMENT AND OF THE COUNCIL of 13 December 1999 on a Community framework for electronic signatures Passports with Biometric Identification Capability."  December 1999
[R16]	"Algorithms and parameters for algorithms, list of algorithms and parameters eligible for electronic signatures, procedures as defined in the directive 1999/93/EC, article 9 on the 'Electronic Signature Committee' in the Directive."
[R17]	"Supporting Document - Mandatory Technical Document - Application of Attack Potential to Smartcards"  Version 2.5 revision 1 – April 2008
[R18]	"Supporting Document - Mandatory Technical Document - Composite product evaluation for Smartcards and similar devices"  Version 1.0 Revision 1 – September 2007
[R19]	"Common Methodology for Information Technology Security Evaluation, Evaluation Methodology"

Ref.: 0000088819 Page: 104/105

### Index

	FDP_RIP.1/Confidentiality	
${f A}$	FDP_ROL.1/Atomicity	73
A.CGA32	FDP_SDI.2/DTBS	62
A.Protection_after_product_delivery33	FDP_SDI.2/Integrity	84
A.SCA32	FDP_SDI.2/Persistent	62
	FDP_UCT.1/Confidentiality	
A.SCD_Generate32	FDP_UCT.1/Receiver	
D.	FDP_UCT.1/Sender	
D	FDP_UIT.1/Integrity	
DTBS_and_DTBS-representation26	FDP_UIT.1/SCADTBS	
•	FDP_UIT.1/SVD_Import	
${f E}$	FDP_UIT.1/SVDTransfer	
F1	FDP_UIT.1/TOEDTBS	63
Electronic_signature26	FIA_AFL.1	63
<b>T</b>	FIA_ATD.1	
${f F}$	FIA_SOS.2/RND	
FAU_ARP.1/Monitoring87	FIA_UAU.1	
FAU_SAA.1/Monitoring88		
FCS_CKM.169	FIA_UID.1/Posis	
FCS_CKM.2/CGA71	FIA_UID.1/Basic	
FCS_CKM.3/CGA71	FMT_MOF.1	
FCS_CKM.454	FMT_MOF.1/Operate	
FCS_CKM.4/Type169	FMT_MSA.1/Administrator	
FCS_COP.155	FMT_MSA.1/Confidentiality	
FCS_COP.1/CORRESP70	FMT_MSA.1/Integrity	
FCS_COP.1/SCA_Hash72	FMT_MSA.1/Life_cycle	
	FMT_MSA.1/Signatory	
FDP_ACC.1/Atomicity	FMT_MSA.2	
FDP_ACC.1/Confidentiality	FMT_MSA.3	
FDP_ACC.1/InitializationSFP57	FMT_MSA.3/Confidentiality	
FDP_ACC.1/Integrity84	FMT_MSA.3/Integrity	
FDP_ACC.1/Life_cycle86	FMT_MSA.3/Life_cycle	
FDP_ACC.1/PersonalizationSFP58	FMT_MTD.1	
FDP_ACC.1/SCD_Export_SFP70	FMT_MTD.1/Operate	89
FDP_ACC.1/SCD_Import_SFP57	FMT_SMR.1	66
FDP_ACC.1/Signature-Creation_SFP58	FMT_SMR.1/Basic	91
FDP_ACC.1/SVDTransfer57	FPR_UNO.1/Confidentiality	81
FDP_ACF.1/APPLI75	FPT_EMS.1	66
FDP_ACF.1/FILE	FPT_FLS.1	66
FDP_ACF.1/InitializationSFP58	FPT_FLS.1/Operate	90
FDP_ACF.1/Life_cycle86	FPT_ITC.1/Confidentiality	82
FDP_ACF.1/PersonalizationSFP60	FPT_ITI.1/Integrity	
FDP_ACF.1/SCDImportSFP59	FPT_PHP.1	
FDP_ACF.1/SEC79	FPT_PHP.3	
FDP_ACF.1/Signature-CreationSFP60	FPT_TST.1	
FDP_ACF.1/SVDTransfer58	FPT_TST.1/Operate	
FDP_ACF.1/TLV78	FTP_ITC.1/DTBSImport	
FDP_ETC.1/SVDTransfer61	FTP_ITC.1/SCADTBS	
FDP_ITC.183	FTP_ITC.1/SCDExport	
FDP_ITC.1/DTBS61	FTP_ITC.1/SCDImport	
FDP_ITC.1/SCD61	FTP_ITC.1/SVDImport	
FDP_RIP.162	FTP_ITC.1/SVDtransfer	
	1 11 _11 C.1/O 1 D 11@1101C1	00



Ref.: 0000088819 Page: 105/105

FTP_TRP.1/SCA73	S	
FTP_TRP.1/TOE69	S.Admin	27
	S.OFFCARD	
$\mathbf{O}$	S.Signatory	
O.Atomicity37	S.User	
O.Confidentiality37	SCD	
O.Crypto37	Signature-	20
O.DTBS_Integrity_TOE36	creation_function_of_the_SSCD_us	oin
O.EMSEC_Design35	g_the_SCD	
O.Init	SUB_AIP	
O.Integrity	SUB_APPLI	
O.Life_cycle37	SUB_CRYPTO	
O.Life-cycle_Security35		
O.Monitoring37	SUB_GA	
	SUB_GF	
O.Operate	SUB_GS	
	SUB_GT	
O.SCD_Secrecy36	SVD	20
O.SCD_SVD_Corresp36	T	
O.SCD_Transfer36	T	
O.SCD_Unique37	T.Behaviour	30
O.Sig_Secure36	T.Disclosure	30
O.Sigy_SigF	T.DTBS_Forgery	30
O.SVD_Auth_TOE35	T.Hack_Phys	
O.Tamper_ID	T.Life_Cycle	
O.Tamper_Resistance37	T.Modification	
OB_DFILE28	T.RND	30
OB_EFILE28	T.SCD_Derive	
OB_FILE28	T.SCD_Divulg	
OB_IO28	T.Sig_Forgery	
OB_SECRET28	T.Sig_Repud	
OB_TEMP28	T.SigF_Misuse	
OB_TLV28	T.SVD_Forgery	
OE.CGA_QCert39	TSF_ADMINISTRATION	
OE.HI_VAD39	TSF_ATOMIC_OPERATIONS	
OE.Management_of_Secrets40	TSF_AUTHENTICATION	
OE.Physical39	TSF_BOOT_AT_POWER_UP	
OE.Protection_After_Product_Delivery40	TSF_CRYPTOGRAPHIC_OPERATIONS.	
OE.RND40	TSF_EXECUTION_ENVIRONMENT	
OE.SCA_Data_Intend39	TSF_IO_MANAGEMENT	
OE.SCD_SVD_Corresp38	TSF_KEY_MANAGEMENT	
OE.SCD_Transfer38	TSF_LIFE_CYCLE_MANAGEMENT	
OE.SCD_Unique39	TSF_MEMORY_MANAGEMENT	
OE.SVD_Auth_CGA39	TSF_MONITORING	
OSP.CSP_QCert31	TSF_RANDOM_NUMBERS	
OSP.Management_of_secrets32		)
OSP.QSign31	V	
OSP.Sigy_SSCD31		
	VAD	26
R		
RAD26		